## **Reviews of Evidence Regarding Interventions to Reduce Tobacco Use and Exposure to Environmental Tobacco Smoke**

David P. Hopkins, MD, MPH, Peter A. Briss, MD, Connie J. Ricard, MPH, Corinne G. Husten, MD, MPH, Vilma G. Carande-Kulis, MS, PhD, Jonathan E. Fielding, MD, MPH, MBA, Mary O. Alao, MA, Jeffrey W. McKenna, MS, Donald J. Sharp, MD, DTM&H, Jeffrey R. Harris, MD, MPH, Trevor A. Woollery, PhD, Kate W. Harris, BA, The Task Force on Community Preventive Services

**Overview:** This report presents the results of systematic reviews of effectiveness, applicability, other effects, economic evaluations, and barriers to use of selected population-based interventions intended to reduce tobacco use and exposure to environmental tobacco smoke. The related systematic reviews are linked by a common conceptual approach. These reviews form the basis of recommendations by the Task Force on Community Preventive Services (TFCPS) regarding the use of these selected interventions. The TFCPS recommendations are presented on page 67 of this supplement.

**Medical Subject Headings (MeSH):** smoking cessation, tobacco use cessation, tobacco smoke pollution, community health services, decision-making, evidence-based medicine, meta-analysis, review literature, practice guidelines, preventive health services, public health practice (Am J Prev Med 2001;20(2S):16–66) © 2001 American Journal of Preventive Medicine

#### Introduction

**T** obacco use is the largest cause of preventable morbidity and mortality in the United States.<sup>1-3</sup> Recognized as a cause of multiple cancers, heart disease, stroke, complications of pregnancy, and chronic obstructive pulmonary disease,<sup>4</sup> tobacco use is responsible for 430,000 deaths per year among adults, and direct medical costs are in the range of \$50 billion to \$73 billion per year.<sup>5,6</sup>

Exposure of nonsmokers to environmental tobacco smoke (ETS) is another entirely preventable cause of significant morbidity and mortality associated with tobacco use.<sup>7–9</sup> Exposure to ETS is a recognized cause of heart disease and accounts for an estimated 3000 lung cancer deaths per year in adults.<sup>8</sup> In infants and children, exposure to ETS causes middle ear infections and

The names and affiliations of the Task Force members are listed in the front of this supplement and at www.thecommunityguide.org.

Address correspondence and reprint requests to: David P. Hopkins, MD, MPH, Epidemiology Program Office, MS K73, Centers for Disease Control and Prevention, 4770 Buford Highway, Atlanta, GA 30341. E-mail: dhh4@cdc.gov. effusions, exacerbates 400,000 to 1 million cases of asthma annually, and causes 150,000 to 300,000 cases of lower respiratory tract infections each year.<sup>5,7</sup>

Cigarette consumption, the dominant form of tobacco use, peaked in the United States in 1963, and the prevalence of tobacco use among adults in 1964 was 40.3%.<sup>4</sup> The beginning of a steady but slow decline in tobacco use by adults followed the release and dissemination of the 1964 report of the advisory committee to the Surgeon General on smoking and health, which summarized more than a decade of research on the adverse health effects of tobacco use.<sup>10</sup> The effect of subsequent education and tobacco control efforts (led at various times by government, public and private groups, and individuals) has been considerable, with an estimate of 200,000 premature deaths avoided in the period from 1964 to 1978 alone.<sup>11</sup>

Despite 36 years of policies, regulations, educational efforts, the increasing information on the negative health effects of tobacco use, and the positive health benefits of cessation, tobacco use remains unacceptably high. In 1998, there were 47.2 million adult smokers in the United States. Smoking prevalence among adults aged 18 years and older was 24.1% (men 26.4%; women 22.0%).<sup>12</sup> There are regional, educational, socioeconomic, racial, and ethnic variations in tobacco use and disparities in tobacco-related morbidity and mortality.<sup>4,13</sup> Individuals below the poverty line, for example, are more likely to smoke than individuals at or above

From the Division of Prevention Research and Analytic Methods, Epidemiology Program Office (Hopkins, Briss, Ricard, Carande-Kulis, Alao, J.R. Harris, K.W. Harris), and Office on Smoking and Health, National Center for Chronic Disease Prevention and Health Promotion (Husten, McKenna, Sharp, Woollery), Centers for Disease Control and Prevention, Atlanta, Georgia; Los Angeles Department of Health Services, University of California Los Angeles School of Public Health, University of California Los Angeles School of Medicine (Fielding), Los Angeles, California

the poverty line (32.3% compared with 23.5%). People with 16 or more years of education are less likely to smoke than people with 9 to 11 years of education (11.3% compared with 36.8%).<sup>12</sup> The prevalence of smoking among American Indians and Alaska natives (40%) is higher than in other racial and ethnic groups.<sup>12</sup>

Tobacco use results in true drug dependence in most users, making attempts to quit difficult and relapses common.<sup>14</sup> Many users make multiple attempts to quit.<sup>15</sup> In 1998, an estimated 15.2 million current smokers (39.2%) had stopped smoking for at least 1 day during the preceding 12 months because they were trying to stop smoking entirely.<sup>12</sup> Although cessation significantly reduces the immediate and subsequent risks of tobacco-related morbidity and mortality,<sup>3,16</sup> most tobacco users do not receive assistance in quitting.<sup>14</sup>

Rather than treating tobacco use cessation as a single event, recent reviews of cessation strategies have stressed recognition of tobacco use as a chronic disease in implementing and maintaining programs to support users in their extended efforts to quit.<sup>14,15</sup> Despite knowledge of the health benefits of tobacco use cessation and the availability of effective treatments and therapies, many health care providers and health care systems fail to assess and to treat tobacco use consistently and effectively.<sup>14</sup>

Preventing the acquisition of this costly, chronic dependence is clearly desirable. However, tobacco use initiation and the transition from experimentation to addiction are not easy to prevent because they occur primarily in adolescence, when individuals are more susceptible to influences from family, friends, peers, society, and the tobacco industry, which encourage tobacco use.<sup>17</sup> Among high school students in the United States, current smoking prevalence rose significantly between 1991 and 1999, from 27.5% to 34.8%.<sup>18</sup> Recent increases in smoking prevalence among young adults aged 18 to 24 years (27.9% in 1998), in addition to reflecting the aging of the cohort of high school students among whom current smoking rates were high during the 1990s, may also indicate an increase in tobacco use initiation in this segment of the population.<sup>12</sup>

The health effects of exposure to ETS have prompted the increasing implementation of public and private policies restricting smoking.<sup>4</sup> Although ETS exposures in some settings, such as hospitals and transportation systems in the United States, have been reduced or eliminated, nearly 9 of 10 nonsmokers still have some exposure to ETS.<sup>5</sup> ETS exposure continues to occur in workplaces and public areas without smoking bans or effective restrictions as well as in households in which smoking is allowed.

Interventions to reduce tobacco use and ETS exposure implemented and evaluated over the past 35 years provide considerable evidence on the effectiveness of clinical and community strategies. Given the massive burden of current addiction, premature death, and disability, as well as the implications for the future, efforts to identify, implement, and maintain or expand effective tobacco prevention and control efforts should be a priority at the national, state, local, and individual levels.

### The Guide to Community Preventive Services

The systematic reviews in this report represent the work of the independent, nonfederal Task Force on Community Preventive Services (TFCPS). The TFCPS is developing the Guide to Community Preventive Services (the Community Guide) with the support of the U.S. Department of Health and Human Services (DHHS) in collaboration with public and private partners. The Centers for Disease Control and Prevention (CDC) provides staff support to the TFCPS for development of the Community Guide. A special supplement to the American Journal of Preventive Medicine, "Introducing the Guide to Community Preventive Services: Methods, First Recommendations and Expert Commentary," published in January 2000 (18(suppl 1):1-142), presents the background and the methods used in developing the Community Guide.

#### **Conceptual Approach**

The methods used to conduct the systematic reviews and arrive at the evidence-based recommendations contained in this report are explained in Appendix A. Tables and figures that summarize effectiveness findings and tables that support our economic analyses are available at the website (www.thecommunityguide.org).

An illustration of the logic framework depicts our conceptual approach to the subject of tobacco use prevention and control (Figure 1). This figure portrays the relationships among the population, the key tobacco use behaviors, categories of interventions, and important outcomes. The key prevention and control outcomes depicted in the logic framework are (1) reducing exposure to ETS, (2) reducing tobacco use initiation, and (3) increasing tobacco use cessation. The effectiveness of interventions reviewed in this report is measured by the evidence of an effect on one or more of these categories of outcomes. We also organized the selected interventions based on these categories.

As indicated in the logic framework, these outcomes are not independent. Increasing tobacco use cessation, for example, will also reduce exposure to ETS. Conversely, efforts to reduce exposure to ETS may increase tobacco use cessation. The interactions illustrate the potential for synergistic progress in reducing tobacco use and ETS exposure.

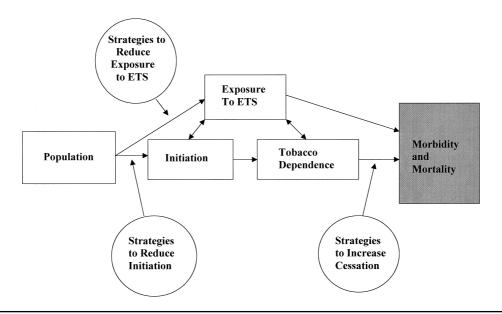


Figure 1. Logic framework, depicting the conceptual approach used in these reviews

We focused on interventions intended to achieve tobacco use prevention and control in the general population, which includes tobacco product users, people at risk for tobacco product use, and people exposed or at risk of exposure to ETS. With one exception, we did not evaluate interventions that targeted only highrisk people (e.g., cessation interventions for smokers with coronary artery disease, cessation programs conducted entirely in hospital settings, or interventions to reduce ETS exposure in homes with asthmatic children). Studies conducted in these populations were not considered in the body of evidence on which the TFCPS based its evaluations. Studies that evaluated health care system and community interventions to reduce tobacco use among populations of pregnant women were included in this review.

This review did not examine the evidence of effectiveness of clinical cessation programs (including provider counseling) or therapies for tobacco use and dependence. In general, the Community Guide does not review clinical interventions (i.e., interventions provided face to face by individual health care providers to individual clients in clinical settings), although it does review population-based interventions to increase the use of effective clinical interventions in communities and health care systems. On the basis of these criteria, we did examine the evidence of effectiveness of interventions implemented to increase patient use of effective tobacco use treatments as well as interventions to increase provider delivery of effective treatments and therapies to their patients. The evaluations in the Community Guide complement the recently updated Treating Tobacco Use and Dependence: Clinical Practice Guideline,14 which provides an extensive, evidencebased review of both provider and health care system strategies for helping patients to quit. Taken together, these reviews present a range of options for increasing and improving patient tobacco use cessation. (See also "Evidence Reviews and Recommendations on Interventions to Reduce Tobacco Use and Exposure to Environmental Tobacco Smoke: A Summary of Selected Guidelines," in this supplement.)

In selecting the interventions evaluated in this report, we first generated a comprehensive list of interventions (a total of 92 interventions in 20 categories). Time and resource constraints prohibited us from evaluating all of the identified interventions (the comprehensive list included, for example, community-wide risk factor screening and counseling, worksite-specific smoking cessation programs, and patient cessation support conducted by mail). Interventions were selected for review by a team of tobacco prevention and control expert consultants,<sup>a</sup> based on their professional judgment and subjective assessment of the degree of importance and perceived extent of practice. Selected interventions were identified by (1) the nature and components of the activities involved; (2) the manner of delivery of the activities; (3) the target population

<sup>&</sup>lt;sup>a</sup>Consultants for the chapter on preventing tobacco use and exposure were Dileep G. Bal, MD, California Department of Health Services, Sacramento; Anthony Biglan, PhD, Oregon Research Institute, Eugene; Patricia A. Buffler, PhD, MPH., University of California, Berkeley; Gregory Connolly, DMD, MPH, Massachusetts Tobacco Control Program, Boston; K. Michael Cummings, PhD, MPH, Roswell Park Institute, Buffalo, NY; Michael C. Fiore, MD, MPH, University of Wisconsin Medical School, Madison; David W. Fleming, MD, Centers for Disease Control and Prevention, Atlanta, GA; Sally Malek, MPH, North Carolina Department of Health, Raleigh; Patricia A, Mullen, DrPH, University of Texas Health Sciences Center, Houston; Cheryl L. Perry, PhD, University of Minnesota, Minneapolis; John P. Pierce, PhD, University of California, San Diego; Helen H. Schauffler, PhD, University of California, Berkeley; Randy H. Schwartz, MSPH, Maine Bureau of Health, Augusta; Mitchell Zeller, American Legacy Foundation, Washington, DC.

(e.g., general populations, groups of tobacco product users, patients, and health care providers); and (4) the setting in which the intervention was applied (e.g., health care setting, local area, state, or nation).

We reviewed interventions that were either single component (using only one activity) or multicomponent (using more than one activity together) to achieve desired outcomes. We assessed the effectiveness of multicomponent interventions in improving the outcomes of interest whether or not the relative contribution of individual components could be ascribed. For several interventions reviewed in this report, most or all of the studies evaluated described multicomponent strategies. An effort was made to distinguish between an intervention when implemented alone and when implemented as part of a multicomponent strategy. As noted before, in some cases this was not possible.

We grouped studies together on the basis of their similarity. Sometimes we found that our classification or nomenclature was different from that used in the original studies being reviewed. To achieve comparability in the review process, we grouped such studies according to our definitions of the interventions.

This report contains evidence reviews of 14 interventions organized into three sections: (1) strategies to reduce exposure to ETS, (2) strategies to reduce tobacco use initiation, and (3) strategies to increase tobacco use cessation. Reviews for three additional interventions (restricting youth access to tobacco products, school-based education, and tobacco industry and product restrictions) are still in progress; these evaluations will be published once they are completed (the expected completion date is Spring 2001).

## Healthy People 2010 Goals and Objectives

The interventions reviewed in this report can be useful in reaching many of the tobacco control objectives in *Healthy People 2010*,<sup>19</sup> a prevention agenda for the United States. These objectives identify the significant preventable threats to health and focus the efforts of the public and private sectors for addressing those threats. Many of the proposed *Healthy People* objectives in chapter 27, "Tobacco Use," relate directly to goals for increasing cessation, for reducing initiation, and for reducing exposure to ETS (Table 1). This report, in combination with the accompanying recommendations, provides information on interventions that can help communities and health care systems reach *Healthy People 2010* objectives.

## Part I: Strategies to Reduce Exposure to ETS

Interventions to reduce exposure to ETS require or encourage the establishment of smoke-free areas in workplaces, in public areas, and in the home. Smokefree workplaces, public areas, and homes can be effec-

tive in reducing tobacco-related morbidity and mortality in several ways. First, these policies can reduce exposure to ETS, contributing to a reduction in ETSrelated morbidity and mortality.<sup>7–9</sup> Second, smoke-free policies could change attitudes and behaviors of smokers and increase both the number of people who attempt to quit and the number of attempts per person. By reducing opportunities for relapse, smoke-free policies might also improve the success rate for each quit attempt.<sup>20</sup> Third, smoke-free policies challenge the perception of smoking as a normative adult behavior.<sup>21</sup> By changing this perception, these policies could change the attitudes and behaviors of adolescents, resulting in a reduction in tobacco use initiation.<sup>22</sup> Increasing the number of smokers who quit and/or reducing the number of new users will result in fewer tobacco users and a reduction in tobacco-related morbidity and mortality (and further reduce exposure to ETS).<sup>3</sup>

This section covers evaluations of the evidence of effectiveness of two interventions to reduce exposure to ETS. The interventions reviewed are smoking bans and restrictions to address exposure in the workplace and in public areas, and community education to reduce exposure to ETS, especially among children, in the home environment.

## **Smoking Bans and Restrictions**

**Definition.** Smoking bans and restrictions are private, non-government, and government policies, regulations, and laws that limit smoking in workplaces and public areas. Smoking bans entirely prohibit smoking in geographically defined areas; smoking restrictions limit smoking to designated areas. Smoking bans and restrictions can be implemented with additional interventions, such as education and tobacco use treatment programs.

**Background.** Businesses establish smoking policies to protect employees and customers from exposure to ETS in the workplace. Accrediting agencies set regulations to protect employees and patrons within their organizations (e.g., Joint Commission on Accreditation of Healthcare Organizations). Federal, state, or local laws are implemented to protect people from ETS exposure in public areas and to establish minimum standards for both public and private workplaces. For regulations and laws establishing smoking restrictions, standards often include the size, location, and ventilation requirements for designated smoking areas.

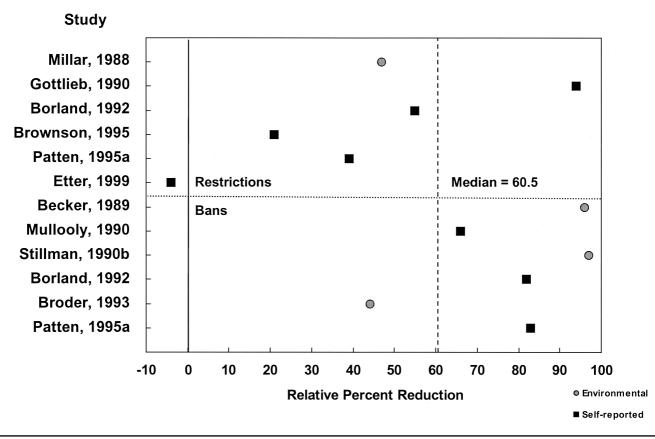
**Review of evidence: effectiveness.** Our search identified a total of 54 studies regarding the effectiveness of smoking bans or restrictions.<sup>23–76</sup> Of these studies, 17 evaluated the effect of the intervention on exposure to ETS.<sup>23,27,28,30,31,35,36,38,40,42,47,48,53,55,57,61,72</sup> Thirty-nine studies evaluated only the effect of smoking bans and restrictions on tobacco use behaviors, and these studies

Tobacco U	Jse in Population Groups
27 - 1	Adult tobacco use: reduce cigarette smoking prevalence from 24% to 12%
27-2	Adolescent tobacco use: reduce tobacco use (past month) from 43% to 21%
27-3	Reduce initiation of tobacco use among children and adolescents (developmental)
27-4	Age at first tobacco use: increase (delay) the average age of first tobacco use from 12 years to 14 years
Cessation	and Treatment
27–5	Smoking cessation by adults: increase the percentage of adult smokers stopping smoking for a day or longer from 43% to 75%
27-6	Smoking cessation during pregnancy: increase smoking cessation in pregnant women in the first trimester of pregnancy from 12% to 30%
27–7	Smoking cessation by adolescents: increase the percentage of adolescent ever-daily smokers who try to quit from 73% to 84%
27–8	Insurance coverage of cessation treatment: increase total coverage of pharmacotherapies and behavioral therapies approved by the Food and Drug Administration in: Managed care organizations from 75% to 100%
Erre	Medicaid programs in states and the District of Columbia from 24 states to 51 states
	to Secondhand Smoke (ETS)
27-9	Exposure to tobacco smoke at home among children: reduce the proportion of children who are regularly exposed to tobacco smoke at home from $27\%$ to $10\%$
27-10	Exposure to environmental to bacco smoke: reduce the proportion of nonsmokers exposed to ETS from 65% to $45%$
27–11	Smoke-free and tobacco-free schools: increase the proportion of smoke-free and tobacco-free middle, junior high, and senior high schools from 37% to 100%
27–12	Worksite smoking policies: increase the proportion of worksites with formal smoking policies that prohibit smoking or limit it to separately ventilated areas from 79% to 100%
27–13	Smoke-free indoor air laws: establish smoke-free indoor air laws that prohibit smoking or limit it to separately ventilated areas in public places and worksites in every state and the District of Columbia (for a total of 51 states). Baseline data, 1998, shows the number of states with laws in effect as follows: private workplaces, 1; public workplaces, 13; restaurants, 3; public transportation, 16; day-care centers, 22; retail stores, 4
Social and	Environmental Changes
27–14	Enforcement of laws prohibiting the sale of tobacco products to minors: increase form 0 to 51 the number of states (including the District of Columbia) that prevent the sale of tobacco products to minors (an illegal purchase rate of 5% or less for minors)
27–15	Retail license suspension for sales to minors: increase from 34 to 51 the number of states (including the District of Columbia) that suspend or revoke state licenses for violation of laws that prohibit the sale of tobacco to minors
27-16	Eliminate tobacco advertising and promotion that target adolescents and young adults (developmental)
27–17	Adolescent disapproval of smoking: increase the proportion of adolescents who disapprove of smoking from 80% to 95% of 8th grade students; from 75% to 95% of 10th grade students; and from 69% to 95% of 12th grade students
27–18	Tobacco control programs: increase the number of tribes, territories, states, and the District of Columbia with comprehensive, evidence-based tobacco control programs (developmental)
27-19	Preemptive tobacco control laws: reduce the number of states that have laws that preempt stronger tobacco control laws from 30 to 0
27-20	Tobacco product regulation: establish a regulatory structure to monitor toxicity (developmental)
27-20 27-21	Tobacco product regulation, establish a regulatory structure to monitor toxicity (developmentar) Tobacco tax: increase the average federal and state tax on tobacco products; increase the average tax on cigarettes from \$0.63 to \$2 per pack; increase the average tax on spit tobacco from \$0.27 to \$2 per unit

are considered below. Five reports provided additional information regarding an already-included study.<sup>77–81</sup> Of the 17 studies, 7 were not included in the review of effectiveness because of least-suitable study designs and fair or limited execution quality.<sup>23,27,30,38,40,48,53</sup> Details of the 10 qualifying studies<sup>28,31,35,36,42,47,55,57,61,72</sup> are provided in Appendix B-1 and at the website (www.thecommunityguide.org).

The 10 qualifying studies provided a total of 12 measurements of the effect of smoking bans and restrictions on exposure to ETS (Figure 2). Overall, 9 of the 10 studies<sup>28,31,35,36,47,55,57,61,72</sup> observed reductions or differences in ETS exposure in workplaces that had smoking bans or restrictions. In four studies, environ-

mental measurements of components of ETS (such as nicotine vapor) were collected before and after implementation of the smoking ban or restriction.<sup>28,35,55,72</sup> Environmental measurements of ETS components decreased by a median relative percentage difference of -72% (range, -44% to -97%) in assessments conducted between 6 months and 12 months after implementation of the ban or restriction. Six studies provided a total of eight measurements of differences in self-reported exposure to ETS.<sup>31,36,42,47,57,61</sup> In assessments conducted between 4 and 18 months after implementation, the median relative percentage difference in self-reported ETS exposure was -60% (range, +4% to -94%).



**Figure 2.** Relative percentage changes in exposure to environmental tobacco smoke attributable to workplace smoking bans and restrictions from studies that qualified for inclusion in this review ("a" and "b" in Study names refer to first or second study by the same author in that year, included in this review)

Four studies evaluated the effect of smoking restrictions,<sup>36,42,47,55</sup> four studies measured the effect of smoking bans,<sup>28,35,57,72</sup> and two studies measured differences in workplace exposure to ETS for both.<sup>31,61</sup> In general, reductions in ETS exposure were greater in workplaces that had smoking bans than in those with only smoking restrictions (Figure 2).

Review of evidence: applicability. The same body of evidence used to assess effectiveness was used to assess the applicability of smoking bans and restrictions to different settings and populations. Smoking bans and restrictions were evaluated in a variety of settings, including hospitals and medical centers,<sup>28,57,72</sup> offices of health care providers,57 workplaces in the government or public sector, 35,47,55 and a university. 42 Studies on representative samples of employed people in California<sup>31,61,79,80</sup> and in Missouri<sup>36</sup> demonstrated that smoking bans and restrictions reduced self-reported exposure to ETS in workplaces community-wide. Studies included representative samples of indoor workers in the states of California<sup>31,61,79,80</sup> and Missouri, <sup>36</sup> large, diverse samples of government employees in Texas,<sup>47</sup> and health maintenance organization (HMO) employees in Oregon.<sup>57</sup> The evidence of effectiveness in these studies should extend to most indoor workers in the United States.

In four studies, smoking bans or restrictions were implemented and evaluated in response to a government law.<sup>35,36,47,55</sup> In four studies, the bans or restrictions were the result of private-sector policies.<sup>28,42,57,72</sup> Two studies measured the effect of smoking bans or restrictions created through workplace policies or local ordinances.<sup>31,61</sup>

No studies were found that evaluated the effect of smoking bans or restrictions in public settings outside of the workplace, such as public transportation systems or sports and entertainment venues.

Review of evidence: other positive or negative effects. Of the 54 studies in the body of evidence, 50 measured the effectiveness of smoking bans or restrictions on one or more tobacco use behaviors, including consumption (cigarettes per shift or per day), cessation attempts, cessation, or smoking prevalence.<sup>24–30,32–35,37–47,49–52,54–60,62–77,80</sup> However, 41 of these studies<sup>24–28,30,32,33,35,37–41,43–46,49,51,54–56,58–60,63–69,71–77,80</sup> were not included in the review of effectiveness because of least-suitable study designs. Details of the nine qualifying studies<sup>29,34,42,47,50,52,57,62,70</sup> are provided in Appendix B-2, and at the website (www.thecommunityguide. org).

All nine qualifying studies measured self-reported cigarette consumption, and eight of the nine stud-

ies<sup>29,34,42,47,50,52,62,70</sup> observed either reductions or lower levels of reported cigarette consumption in the group or population exposed to smoking bans or restrictions. Overall, the median absolute change was -1.2 cigarettes per day (range, no change in consumption to -4.3) with follow-up periods of up to 2 years.

Four studies of smoking bans<sup>34,52,62,70</sup> measured selfreported smoking cessation in sampled smokers over follow-up periods of 4 weeks to 18 months. In one small study,<sup>34</sup> none of the smokers quit in the 4 weeks of follow-up. In each of three studies with study periods of 12 to 18 months,<sup>52,62,70</sup> a larger proportion of smokers subject to a workplace smoking ban quit compared with smokers subject to lesser or no workplace smoking restrictions. In two of these studies,<sup>62,70</sup> the absolute percentage changes were +7.9 and +9.6 percentage points, respectively. The third study<sup>52</sup> reported an adjusted relative risk of 1.7 (95% confidence interval [CI], 1.2, 2.4).

Six studies  $^{29,42,47,50,57,62}$  measured changes or differences in tobacco use prevalence. Three studies  $^{29,47,62}$  observed reductions in prevalence following implementation or exposure to smoking bans or restrictions (absolute percentage changes of -1.4, -3.4, and -11.4percentage points). Three studies  $^{42,50,57}$  observed small increases in tobacco use prevalence (absolute percentage changes of +0.4, +0.8, +1.0 percentage points).

This body of evidence led the TFCPS to the conclusion that smoking restrictions and bans appear to have an effect on tobacco consumption and cessation, but the evidence of an effect on tobacco use prevalence is less consistent.

Additional benefits of smoking bans or restrictions include reduced workplace cleaning costs and reduced risk for fires.<sup>82</sup> Seven reports describing six studies provided evidence that smoking ordinances do not have an adverse economic effect on businesses (including bars and restaurants) or on tourism.<sup>83–89</sup>

Review of evidence: economic. One study conducted in the United States modeled the costs and benefits of a proposed national smoke-free environment act to restrict or to ban smoking inside all nonresidential buildings regularly entered by 10 or more people per week.82 Costs included implementation of the restriction or ban by the establishment, construction, and maintenance of smoking lounges, and enforcement. Benefits included savings on medical costs by averting heart disease, value of lives saved obtained by willingness-to-pay methods, costs averted by reduced smokingrelated fires, and productivity improvements. The net present benefit to society adjusted to the Community Guide reference case was in the range of \$42 billion to \$78 billion. This range was based on high and low estimates of benefits and costs. This study was classified as very good, based on the criteria for quality assessment of economic data used in the *Community Guide*.<sup>90</sup> (See Appendix C, Interpreting the Economic Data.)

**Barriers to intervention implementation.** A major barrier to efforts by local governments to adopt smoking bans is pre-emption, which is the passage or presence of a state law with weaker smoking restrictions that prevents implementation and enforcement of stronger local laws.<sup>91,92</sup> Eliminating pre-emption statutes is one of the tobacco objectives of *Healthy People 2010*.<sup>19</sup> Another major barrier to the adoption of local, state, and national smoking bans is political opposition by smokers, businesses concerned about potential changes in revenue, and tobacco industry–sponsored groups.<sup>93</sup>

**Conclusion.** According to the *Community Guide*'s rules of evidence, there is strong scientific evidence that smoking bans and restrictions reduce exposure to ETS in the workplace.

# Community Education to Reduce Exposure to ETS in the Home

**Definition.** Community education includes all efforts to increase knowledge and to change attitudes about the health effects of exposure to ETS. Techniques include mass media messages, small media messages (including educational materials), and counseling provided outside of health care settings.

**Background.** Community education provides information to parents, other occupants, and visitors to the home about the health risks of ETS for nonsmoking adults and for children. For infants and children, most ETS exposure occurs in the home.<sup>94</sup> Information could change the knowledge and attitudes of smokers, prompting them to reduce or eliminate smoking indoors, reduce consumption, or quit entirely. Nonsmokers might increase their support and encouragement to smoking household members to quit, or they might create and enforce home smoking bans or restrictions. The combination of reduced indoor smoking and increased cessation would result in a reduction in indoor ETS exposure, with a consequent reduction in morbidity and mortality.

**Review of evidence: effectiveness.** Our search identified a total of three studies that evaluated effectiveness of education in the adoption of home smoking policies, in reducing ETS exposure in the home, or in changing tobacco use behaviors.<sup>44,95,96</sup> Two studies were excluded because of limitations in execution<sup>96</sup> or a least-suitable study design.<sup>44</sup> Details of the qualifying study<sup>95</sup> are available at the website (www.thecommunityguide.org).

The single qualifying study evaluated a randomized trial of home nurse visits to assist families in reducing infant exposure to ETS. The nurse visits provided a variety of home education aids and an opportunity to discuss options for home smoking policies. At a 12month follow-up, the absolute percentage difference in reported infant exposure to ETS was -4 percentage points (relative decrease of 12%). However, house-holds in the intervention group reported an increase in infant exposure to ETS over the period of the study from 33% at baseline to 49% at the 12-month follow-up.

**Review of evidence: applicability.** The only qualifying study evaluated home nurse visits to families in central North Carolina.<sup>95</sup>

**Review of evidence: other positive or negative effects.** Potential benefits of education to reduce ETS exposure in the home include changes in tobacco use behaviors such as an increase in cessation attempts and successful cessation. No harms of community education to reduce ETS exposure in the home were identified in the literature or by the chapter development team.

**Review of evidence: economic.** Economic evaluation information was not reviewed because there was insufficient evidence of effectiveness of the intervention.

**Barriers to intervention implementation.** No barriers were identified to the implementation of community education strategies focused on reducing ETS exposure in the home.

**Conclusion.** According to the *Community Guide*'s rules of evidence, the evidence of effectiveness of education strategies in reducing exposure to ETS in the home environment is insufficient because of the small number of available studies and limitations in the design and execution of available studies.

#### **Research Issues for Reducing Exposure to ETS**

**Effectiveness.** The effectiveness of smoking bans and restrictions in reducing exposure to ETS in the work-place is established. Research issues, which have been identified by others,<sup>20</sup> overlap with questions generated as a result of this review.

- What are the relative effects of smoking bans and restrictions on tobacco use behaviors? What is the full range of effects on tobacco use behaviors that occurs in response to smoking bans and to smoking restrictions? In addition to reducing exposure to ETS, what are the effects on tobacco use cessation and tobacco use prevalence?
- What are the extended effects (beyond 1 to 2 years after implementation) of smoking bans and restrictions on the tobacco use behaviors of workers? Do these effects increase over time?
- What is the full range of effects that occurs in communities in response to different types of local ordinances?
- How does the effectiveness of smoking policies vary by the specific requirements of the legislation and vigorousness of enforcement?

- How is the effect of workplace smoking policies affected by the size and composition of the workforce?
- What is the full range of health benefits that results from reducing or eliminating exposure to ETS in workers and customers currently exposed to ETS on a regular basis (e.g., in restaurants, bars, and casinos)?
- How do cultural characteristics of businesses and workers contribute to increased or decreased effectiveness of smoking bans and restrictions?

The effectiveness of community education interventions in reducing exposure to ETS in the home has not been established. Basic research questions proposed by others<sup>94,97</sup> overlap the questions generated from this review.

- How effective are educational methods in reducing exposure to ETS in the home?
- What are the relative contributions to reducing home ETS exposures of (1) adherence to policies that ban or restrict smoking in the home and (2) smoking cessation?
- Do policies in the home that ban or restrict smoking reduce exposure to ETS? In adults? In children? Are households with children more likely to adopt policies that ban or restrict smoking in the home?
- Are home smoking bans more effective than smoking restrictions?
- What information or message is effective in prompting and maintaining practices in the home?
- What channels are effective for dissemination of information to reduce home ETS?

**Applicability.** Workplace smoking bans and restrictions should be applicable in most workplace settings and populations. However, possible differences in the effectiveness of each intervention for specific subgroups of the population could not be determined. Several questions regarding applicability of these interventions in settings and populations other than those studied remain.

- Are smoking bans effective in high schools in reducing exposure to ETS and/or tobacco use?
- Are smoking bans and restrictions effective in universities in reducing exposure to ETS and/or tobacco use?
- Are smoking bans effective in child-care settings in reducing exposure to ETS?
- Do meaningful differences exist in effectiveness of smoking bans and restrictions relative to the level or scale of implementation (private, local, state, national)?

**Other positive or negative effects.** Smoking bans and restrictions may have important effects on such tobacco use behaviors as consumption, cessation attempts, and

cessation. Assessing the full range of effects of smoking bans and restrictions is important and was addressed in the section on Effectiveness. In addition, research on the following issues would be useful:

- How effective are workplace smoking bans and restrictions in reducing relapses?
- Do smoking bans and restrictions divert tobacco consumption from cigarettes to smokeless tobacco?
- To what extent, if any, do workplace smoking bans and restrictions increase consumption and ETS exposures in the home?
- What effects do workplace smoking bans and restrictions have on productivity?

**Economic evaluations.** The available economic information consisted of a single evaluation. Considerable research is, therefore, warranted regarding the following questions:

- What are the costs of these interventions?
- What is the cost-effectiveness, net cost, or net benefit of smoking bans and restrictions when the cost-effectiveness analysis includes cost of illness averted?

**Barriers.** Research issues important to communities and local governments identified in this evaluation include the following:

- What aspects of efforts to prevent or to overturn state pre-emption laws are effective?
- What aspects of efforts to pass local smoking bans are effective in addressing local concerns and industryorganized opposition? What arguments for smoking bans are most persuasive to voters? To local legislative bodies?

Published reports of community and state efforts to pass smoking bans in California are informative,<sup>93</sup> and continued investigation is warranted to identify and to disseminate information to counter the evolving strategies of the tobacco industry.

## Part II. Strategies to Reduce Tobacco Use Initiation

Interventions that reduce tobacco use initiation are designed to change knowledge, attitudes, and tobacco use behaviors in children, adolescents, and young adults. Most smokers initiate tobacco use during adolescence, and nicotine addiction begins during the first few years of use.<sup>98</sup> Major risk factors for tobacco initiation among children and adolescents are perceptions that tobacco use is a common and normative peer and adult behavior as well as the availability and accessibility of tobacco products.<sup>17</sup> Preventing or delaying experimentation with tobacco products or preventing the transition from experimentation to regular use and tobacco dependence are the major goals of interventions are

evaluated in this section: increasing the unit price for tobacco products and mass media campaigns.

## Increasing the Unit Price for Tobacco Products

**Definition.** Interventions to increase the unit price for tobacco products include legislation at the state or national level to raise the product excise tax. Although other factors affect tobacco product pricing, increases in the excise tax have historically resulted in an equivalent or larger increase in tobacco product price.<sup>99</sup>

**Background.** Excise taxes on tobacco products make the use of tobacco products less attractive to adolescents and young adults who have limited resources and a variety of options for spending available money. Increases in the excise tax have primarily occurred in individual states, as most attempts at the federal level have been unsuccessful. Increases in state excise taxes have occurred as a result of legislative action and, in some states, as a result of statewide referendum. Referenda passed in California, Massachusetts, Oregon, and Arizona provided various proportions of excise tax funds by mandate or recommendation to support statewide education programs and mass media campaigns.<sup>100</sup>

Review of evidence: effectiveness. Our search identified eight studies regarding the effectiveness of increasing the price for tobacco products on changing the tobacco use behaviors of adolescents, young adults, or both.<sup>101-108</sup> Three additional reports provided more information on an already included study.<sup>109-111</sup> All of the studies were conducted in the United States. Five studies examined the effect of product price on tobacco use in adolescents (aged 13 to 18 years),<sup>103-</sup> 106,108 and three studies examined the effect of product price on tobacco use in young adults (aged 18 to 24 years, or <25 years).<sup>101,102,107</sup> All of the identified studies were of moderate or greatest suitability of study design and fair or good quality of execution. Details of these eight qualifying studies are provided at the website (www.thecommunityguide.org).

All eight studies employed econometric methods in analysis of single or sequential cross-sectional surveys of populations of students, young adults, or both. Local tobacco product price and price changes or differences over the period of study were combined with the survey responses on tobacco use and consumption to calculate price elasticity of demand estimates (the percentage change in quantity demanded resulting from a 1% change in price). Price elasticity of demand estimates provided in these studies included participation (i.e., tobacco use prevalence), tobacco product consumption (such as cigarettes smoked per day), and an overall estimate (participation and consumption). A negative price elasticity of demand estimate reflects a decrease in tobacco use in response to an increase in tobacco product price. All of the studies attempted to control for concurrent tobacco prevention and control efforts, including differences in smoking restrictions, youth tobacco access laws, school tobacco education programs, and exposure to anti-tobacco media.

The study periods differed for each qualifying study, with some overlap. Five studies evaluated the effect of price on tobacco use for study periods that included the 1990s,<sup>101–104,106</sup> whereas three studies reported the effect of price on tobacco use for periods before 1990.<sup>105,107,108</sup>

Price elasticity of demand estimates from seven studies<sup>101-107</sup> demonstrated that higher tobacco product prices are associated with lower levels of tobacco use by adolescents and young adults. One study<sup>108</sup> did not find a statistically significant effect of price on adolescent tobacco use, after controlling for such tobacco use regulations as smoking restrictions. For tobacco use prevalence, the price elasticity estimates ranged from no statistically significant effect to -1.19 with a median of -0.37 (suggesting that a 10% increase in product price would result in a 3.7% decrease in the prevalence of tobacco use among adolescents). For tobacco consumption (6 studies provided measurements), the price elasticity estimates ranged from 0 to -0.68 with a median of -0.23 (suggesting that a 10% increase in product price would result in 2.3% decrease in the quantity of product consumed by adolescent users).

The subset of five studies conducted on surveys from adolescents (13 to 18 years)<sup>103–106,108</sup> determined price elasticity of demand estimates for participation (prevalence) that ranged from no statistically significant effect to -1.19 with a median of -0.38. Four of these studies also reported estimates for tobacco consumption, ranging from 0 to -0.47 with a median of -0.27.

In the subset of three studies that evaluated populations of young adults (18 to 24 years),<sup>101,102,107</sup> the price elasticity measurements were similar to those observed in studies on adolescents. Price elasticity of demand for tobacco use participation ranged from -0.07 to -0.52 with a median of -0.37. For the effect on consumption, two studies reported estimates of -0.21 and -0.68.

Overall, the price elasticity of demand estimates in seven of eight studies demonstrate that increases in tobacco product price result in decreases in both the overall prevalence of tobacco product use and the quantity consumed. Increases in product price resulted in reductions in tobacco use in both adolescents and young adults.

**Review of evidence: applicability.** The same body of evidence used to assess effectiveness was used to assess the applicability of these interventions to different tobacco products, settings, and populations. All of the qualifying studies measured differences in tobacco product price across jurisdictions such as states. Differences in tobacco product prices included, but were not limited to, differences in state excise taxes.

Studies have evaluated the effect of product price on use and consumption of cigarettes<sup>101–108</sup> and of smokeless tobacco products.<sup>107,110</sup>

All of the studies were conducted in the United States, and most of the studies used national data sets. The study samples are representative of populations of adolescents and young adults. In addition, some studies reported stratified analyses, demonstrating evidence of effectiveness of price on tobacco use and consumption among whites,<sup>101,103,104</sup> blacks,<sup>101,103</sup> and Hispanics.<sup>101</sup> Two studies observed that both black adolescents and young adults were more responsive to differences in product price than were white adolescents and young adults, respectively.<sup>101,103</sup> Studies that provided analysis by gender found that increases in the tobacco product price had a greater effect among males than among females.<sup>101,103,104,106</sup>

Studies conducted on nationally representative population samples suggest that the evidence of effectiveness should apply to most adolescents and young adults in the United States.

**Review of evidence: other positive or negative effects.** Increases in the price of tobacco products also reduce tobacco use in adults. A review of this body of evidence and additional positive and negative effects are presented in the section Part III: Strategies to Increase Tobacco Use Cessation. No information about other positive or negative effects, relevant to reducing initiation in adolescents, was identified.

**Review of evidence: economic.** Econometric analyses were used to evaluate the effectiveness of this economic intervention. The results were reported previously in the section Review of evidence: effectiveness.

**Barriers to intervention implementation.** Increases in the excise tax require passage of legislation or statewide referendum. Political opposition is well organized and funded at both the federal and state levels. Published reports<sup>100,112,113</sup> provide information on the components and experiences of both successful and unsuccessful state initiatives that proposed an increase in the excise tax on tobacco products.

**Conclusion.** According to the *Community Guide*'s rules of evidence, strong scientific evidence demonstrates the effectiveness of increasing the price of tobacco products on reducing tobacco use prevalence and consumption among both adolescents and young adults.

#### **Mass Media Campaigns**

**Definition.** Campaigns are mass media interventions of an extended duration that use brief, recurring messages to inform and motivate individuals to remain tobacco free. Message content is developed through formative research, and message dissemination includes the use of paid broadcast time and print space, donated time and space (as public service announcements), or a combination of paid and donated time and print space. Mass media campaigns can be combined with other interventions, such as increases in the excise tax on tobacco products, school-based education, or other community programs.

Background. Mass media techniques primarily include broadcast messages on television and radio, although other formats, such as billboards, print media, and movies, have been used. Campaigns can focus on messages that target children and adolescents or can include such messages as part of an overall anti-tobacco effort (e.g., including messages targeting tobacco users to increase cessation and messages about reducing exposure to ETS). The content of mass media campaigns designed to educate and motivate children and adolescents to remain tobacco free can vary, but a recent review identified two primary strategies: agenda setting and demand reduction education.<sup>114</sup> Agendasetting messages increase awareness of strategies used by the tobacco industry to promote tobacco use and attempt to facilitate changes in both tobacco use behaviors and public policies concerning tobacco. Demand reduction education messages provide information and support to young people to help individuals decide to remain tobacco free.

**Review of evidence: effectiveness.** Our search identified 14 studies regarding the effectiveness of mass media campaigns in reducing tobacco use in adolescents.<sup>115–128</sup> Two studies were excluded from the analysis of effectiveness because of least-suitable study designs.<sup>123,126</sup> Details regarding the 12 qualifying studies are provided at the website (www.thecommunityguide. org). Twenty-eight reports provided additional information on an already-included study.<sup>129–156</sup>

The qualifying studies evaluated a variety of mass media campaigns. Nine studies evaluated interventions in which the mass media component focused on youth.<sup>115–122,124</sup> In three studies,<sup>125,127,128</sup> the mass media effort included youth-targeted messages within a larger anti-tobacco campaign. Only one study<sup>120</sup> employed mass media alone (through a variety of outlets). In 11 studies, the mass media campaign occurred in coordination or concurrently with other interventions including contests,<sup>115,122</sup> school-based education programs,<sup>116–119,121,122,124,125,127,128</sup> and community education programs.<sup>116,121,124,125,127,128</sup> Two studies<sup>124,127</sup> were conducted in settings with recognized excise tax increases on tobacco products.

The duration of the intervention differed significantly among the studies. Two of the mass media efforts were less than 3 weeks in duration,<sup>117,118</sup> three interventions were less than 2 years in duration,<sup>115,121,122</sup> and seven campaigns were 2 or more years in duration.<sup>119,120,124,125,127,128,133</sup>

The 12 qualifying studies provided 12 measurements of tobacco use. Five studies reported differences in rates of self-reported tobacco use between intervention and comparison groups.<sup>115,116,122,124,125</sup> In follow-up periods that ranged from 2 to 5 years, the reported absolute percentage differences ranged from +0.02 to -9.5 percentage points with a median of -2.4 percentage points. Six studies reported intervention and comparison group outcomes expressed as an odds ratio for tobacco use at follow-up.<sup>117–121,127</sup> Two studies did not find any effect on tobacco use behaviors from exposure to the intervention.<sup>117,118</sup> In four studies, the follow-up periods ranged from 2 to 4 years, and the adjusted odds ratios were similar in magnitude and direction (range, 0.49 to 0.74; median, 0.60).<sup>119–121,127</sup> Finally, one study observed an absolute percentage difference of -11 percentage points in group mean tobacco use prevalence at 15-year follow-up for students who received a school education program and were exposed to community and mass media education interventions to reduce cardiovascular disease risk factors.<sup>128</sup>

All seven of the studies that evaluated mass media campaigns of 2 or more years' duration observed a reduction in tobacco use prevalence in the intervention group when compared to the control group.<sup>119,120,124,125,127,128,133</sup> The observed differences were more consistent and slightly greater in magnitude of effect for both tobacco use prevalence (range, -2.4 to -11; median, -8.0 percentage points) and in the odds ratios (range of outcomes, 0.49 to 0.74, median result, 0.74).

The contributions of individual components to the overall effectiveness of the interventions cannot be attributed.

Review of evidence: applicability. The same body of evidence used to assess effectiveness was used to assess the applicability of these interventions to different settings and populations. Interventions were performed in the United States,<sup>115–119,121,122,124,125,127</sup> Norway,120 and Finland.128 Interventions included statewide campaigns in Florida,<sup>116</sup> Massachusetts,<sup>127</sup> and Minnesota.<sup>124,125</sup> Community and regional interventions were conducted in the Southeast,<sup>115</sup> Northeast,<sup>119</sup> Midwest,<sup>121,122</sup> and in Montana<sup>119</sup> and Southern California.117,118 Interventions were initiated in the 1990s,<sup>116,120,127</sup> in the 1980s,<sup>115,117–119,121,122,124,125</sup> and in the 1970s.<sup>128</sup> Outcomes were evaluated in representative samples of adolescents identified in the general population<sup>115,127</sup> and in representative or selected samples of schools.<sup>116-122,124,125,128</sup> Outcomes were evaluated in student populations recruited or surveyed before grade  $6^{,119}$  grades 6 and  $7^{,116-118,121,122,125,128}$  or after grade  $7^{,116,120,124,125}$  Outcomes from the two most recent studies demonstrate a greater benefit among younger adolescents.<sup>116,127</sup> Evaluation of the Florida campaign provides evidence of effectiveness of mass media campaigns among girls, boys, whites, blacks, and Hispanics.<sup>116,133</sup>

**Review of evidence: other positive or negative effects.** Mass media campaigns are effective in reducing population consumption of tobacco products and in increasing cessation in adult tobacco users (see Part III: Strategies to Increase Tobacco Use Cessation). Messages and broadcast times that are effective for children and adolescents, however, may have less or no effect on adult tobacco use. No other positive or negative effects were identified in this review.

Review of evidence: economic. One 4-year study<sup>148</sup> conducted in Montana, New York, and Vermont compared the effect of a mass media campaign combined with a school smoking prevention program to a school smoking prevention program alone on students from grades 5 to 7 through grades 8 to 10. Students were followed for 2 years after conclusion of the intervention. Costs included personnel, travel, data entry, message research and development, and television and radio advertising. The absolute percentage point change was -5.5 percentage points in smoking initiation (tobacco use prevalence was 25% in the comparison groups at follow-up). Adjusted program cost per smoker averted was \$6069, and the adjusted program cost per quality-adjusted life year (QALY) was \$333. On the basis of the explicit quality assessment criteria used in developing the Community Guide, this study was classified as very good.<sup>90</sup> Study details, adjusted results, and quality scoring are listed online in the economic summary table provided at the website (www. thecommunityguide.org). (See Appendix C, Interpreting the Economic Data.)

**Barriers to intervention implementation.** The main barrier to implementation of mass media campaigns is the cost of purchasing broadcast time. The costs of developing and test marketing messages can be offset by cooperation between tobacco prevention and control programs. Programs can lower message development costs, for example, by using existing television, radio, print, and outdoor ads from CDC's Media Campaign Resource Center, a clearinghouse of high-quality materials produced by states and other organizations.<sup>5</sup>

**Conclusion.** According to the *Community Guide*'s rules of evidence, strong scientific evidence exists that mass media campaigns are effective in reducing tobacco use prevalence in adolescents when combined with other interventions. The contribution of individual components to the overall effectiveness of these interventions cannot be attributed.

## **Research Issues for Strategies to Reduce Tobacco Use Initiation**

**Effectiveness.** The effectiveness of increasing the unit price for tobacco products and mass media campaigns in reducing tobacco use by adolescents is established. Important questions remain regarding the composition and content of effective campaigns and the effectiveness in different settings and populations. Some issues raised by others<sup>4,157</sup> overlap with questions generated as a result of this review.

- What interventions are most effective in combination with mass media campaigns? What interventions are least effective?
- What are the relative effects of these interventions on adolescent initiation, consumption, access to tobacco products, and cessation?
- What is the required intensity (frequency of spots and the broadcast exposure) of media messages for an effective campaign?
- What are the independent contributions of particular intervention features (e.g., components, content, intensity, and duration) to overall intervention effectiveness?
- What are the most effective ways to maintain reductions in youth tobacco use into young adulthood?
- Does tobacco use in adults respond to mass media campaigns that are youth-focused?

**Applicability.** The effectiveness of these interventions should be applicable in most settings and populations. However, there could be differences in the effectiveness of these interventions for specific subgroups of the population. The following questions remain about the applicability of these interventions in various settings and populations:

- Are there differences in the responses of adolescents to tobacco product price increases by age, race, and ethnicity?
- Are the effects of mass media campaigns on adolescents by gender, race, and ethnicity similar to or different from those observed in Florida?

**Other positive or negative effects.** The studies in these reviews did not provide information on other positive or negative effects. Research questions pertinent to interventions to increase the price of tobacco products are presented in the section Part III: Strategies to Increase Tobacco Use Cessation.

Some issues generated by the review of mass media campaigns are the following:

- Do mass media campaigns that target children and adolescents result in increases in tobacco initiation among young adults by delaying the age of initiation?
- What are the most effective ways to maintain reductions in youth tobacco use into young adulthood?

**Economic evaluations.** Available economic information was limited to a single study of mass media campaigns. Therefore, considerable research is warranted regarding the following questions:

- Are the costs and cost-effectiveness, net cost, or net benefit of mass media campaigns similar to or substantially different from those that have been previously reported?
- How do the costs per tobacco user averted compare with other tobacco prevention strategies?
- How do specific characteristics of mass media campaigns contribute to economic efficiency?
- What combinations of components in multicomponent interventions are most cost-effective?

**Barriers.** The strategies evaluated in this section require political action and support. Research questions generated in this review include the following:

- What characteristics are effective in successful legislative and referendum campaigns?
- How can adequate funding levels be maintained for mass media campaigns?

**Methods of intervention research.** Evaluations of mass media campaigns should provide information on the costs, scale, duration, and content of the campaign. Researchers should identify concurrent tobacco control efforts, especially excise taxes or changes in the price of tobacco products, and should attempt to control for these changes in their analyses.

## **Additional Interventions Under Evaluation**

The TFCPS is currently reviewing the evidence of effectiveness of three additional interventions that may affect the use of tobacco products among adolescents. Youth access restrictions include laws that regulate and enforce bans on the sale of tobacco products to, or their purchase or consumption by, children and adolescents. School-based education includes all efforts in school settings to educate and motivate young people to remain tobacco free. Tobacco-industry restrictions focus on laws that regulate the content, labeling, promotion, and advertising of tobacco products. The TF-CPS evaluations and conclusions on these strategies will be released later this year.

## Part III. Strategies to Increase Tobacco Use Cessation

Interventions to increase tobacco use cessation include strategies to increase the number of tobacco users who attempt to quit, strategies to improve the success rate of individual cessation attempts, and strategies to achieve both of these goals. Two interventions reviewed in this report are appropriate for communities: increasing the unit price for tobacco products and mass media education. The TFCPS also reviewed the following interventions appropriate for implementation in health care systems, which are included in this report: (1) provider reminder systems when implemented alone; (2) provider education programs when implemented alone; (3) provider reminder systems and provider education programs when implemented together, with or without patient education materials; (4) provider feedback systems; and (5) reducing patient out-of-pocket costs for effective cessation therapies. The TFCPS also reviewed one intervention, patient telephone cessation support, that is appropriate for both communities and health care systems.

#### Increasing the Unit Price for Tobacco Products

**Definition.** Interventions to increase the unit price for tobacco products include municipal, state, and federal legislation that raises the excise tax on these products. Although other factors also affect the pricing of tobacco products, increases in the excise tax historically have resulted in an equivalent or larger increase in the price for tobacco products.<sup>99</sup>

**Background.** Excise taxes on tobacco products make the continued use of tobacco products less attractive to users. In the United States, increases in the excise tax have primarily occurred in individual states, as most legislative attempts at the federal level have been unsuccessful. Increases in state excise taxes have occurred as a result of legislative action and, in some states, as a result of statewide referendums. Referenda passed in California, Massachusetts, Oregon, and Arizona provided various proportions of excise tax funds by mandate or recommendation to support statewide education programs and mass media campaigns.<sup>100</sup>

Review of evidence: effectiveness. Our search identified 56 reports regarding the effectiveness of increasing the price for tobacco products on tobacco use behaviors among individual smokers and general populations.<sup>101,107,108,111,158-209</sup> A number of reports, however, conducted analyses on the same data sets for similar, identical, or overlapping periods of time. For the purposes of this evaluation, the TFCPS consolidated reports into aggregate studies, based on similarities in location, the period of study, and the data set employed (details available at www.thecommunityguide.org). For example, we considered all of the identified reports that evaluated activities in California in the period from 1989 to 1994 a single aggregate study.<sup>158-164</sup> After consolidating overlapping reports, the body of evidence consisted of 22 aggregate studies. Five studies were excluded because of limitations in execution quality.<sup>204-208</sup> Details of the 17 qualifying studies, including the selection of representative outcome measurements, are available at the website (www. thecommunityguide.org).

The 17 qualifying studies include consolidated evaluations of the effect of tobacco product price on tobacco use in the states of California,<sup>158–164</sup> Massachusetts,<sup>165</sup> Oregon,<sup>166</sup> 11 western states,<sup>167</sup> national evaluations conducted in the 1990s,<sup>101,168,169</sup> national evaluations conducted in the 1980s,<sup>107,108,111,170–184</sup> national evaluations conducted in the 1970s,<sup>185–193</sup> three studies conducted in Canada,<sup>194–196</sup> three studies conducted in the United Kingdom,<sup>197–199</sup> and single studies conducted in Austria,<sup>200</sup> Finland,<sup>201</sup> Switzerland,<sup>202,203</sup> and New Zealand.<sup>209</sup>

The most common measurement described in the body of evidence to estimate the effect of tobacco product price increases was the price elasticity of demand (the percentage change in consumption that results from a 1% change in price). In econometric analysis of tobacco product price increases (resulting from an excise tax increase, a tobacco industry price increase, or both), a negative price elasticity of demand estimate indicates a decrease in consumption. In studies that measure changes in tobacco product consumption (typically estimated from national or regional tobacco sales figures), observed changes capture the combined effect of increases in cessation, decreases in initiation, and reduced consumption by continuing users. In studies that use data from individuals to measure tobacco use prevalence and quantity consumed, the price elasticity of demand calculations include distinct estimates for participation (i.e., tobacco use prevalence) and tobacco product consumption (e.g., cigarettes smoked per day), and overall estimates (participation and consumption).

Thirteen of the seventeen consolidated studies included measurements of price elasticity of demand.<sup>101,107,108,111,158–164,167–194,197–203,209</sup> Ten aggregate studies provided measurements based on cigarette sales data, with a range of price elasticity estimates of -0.27 to -0.76 and a median estimate of -0.41(suggesting that a 10% increase in product price would result in a 4.1% decrease in population consumption).<sup>101,107,108,111,158-164,167-194,200-203,209</sup> Seven studies<sup>101,107,108,111,158–164,168–193,197–199</sup> provided measurements based on individual responses, although one study provided only an overall price elasticity of demand estimate.<sup>199</sup> For the overall price elasticity estimate, the values ranged from +0.5 to -0.84 with a median of -0.42. For the price elasticity of participation, the range was -0.08 to -0.26 with a median of -0.15. For the estimate of quantity consumed, the values ranged from -0.09 to -0.61 with a median of -0.19.

Overall, this body of evidence documented consistent effects of increases in tobacco product price on reducing tobacco use, regardless of the measurements reported or calculated, the setting or period of time evaluated, or differences in the control of potential confounders. Three aggregate studies, which used information collected in the 1990s, provide more recent price elasticity of demand estimates of the effect of tobacco product price increases on reducing tobacco use.<sup>101,158–164,168,169,194</sup> Price elasticity estimates from tobacco sales figures provided in these studies range from -0.30 (state tax elasticity in California) to -0.42(U.S. national estimate) with a median of -0.40. Results from two studies within the U.S. national set<sup>101,169</sup> based on individual responses in two national surveys were very similar, with estimates of -0.29 and -0.25overall, -0.14 and -0.15 for participation, and -0.15and -0.10 for quantity consumed.

Four studies provided measurements other than price elasticity of demand in assessing the effect of tobacco product price changes on tobacco use.<sup>165,166,195,196</sup> One study reported the effect of federal and provincial excise tax increases on tax paid sales of cigarettes in Alberta, Canada.<sup>196</sup> In the period from 1985 to 1995, the price index for cigarettes increased from 1.00 (1985-1986 baseline) to 1.78, while the consumption index decreased from 1.00 to 0.58. A second study from Canada in 1994 to 1995, following a reduction in the federal excise tax, compared tobacco use in survey samples in provinces that reduced excise taxes on cigarettes with provinces that did not.<sup>195</sup> Although tobacco use declined in all of the provinces over the study period, the rate of decline slowed significantly in provinces that reduced the excise tax on cigarettes. Finally, the states of Massachusetts and Oregon reported reductions in population consumption of tobacco after increases in the excise tax for tobacco products and after the implementation of multicomponent tobacco control programs that included a mass media campaign.<sup>165,166</sup> In comparison to the rest of the United States, the relative percent decreases in tobacco consumption were -12.8% and -9.8% over periods of 4 years and 2 years, respectively. The independent effect of the excise tax change on tobacco consumption could not be determined in these studies.

Review of evidence: applicability. The individual reports included in the qualifying studies were used to provide information on the applicability of this intervention to different products, settings, and populations. All of the qualifying studies evaluated the effect of price on the consumption of cigarettes. In addition, studies evaluated the effect of price increases on consumption of smokeless tobacco,107,111 cigars,201 and pipe tobacco.<sup>201</sup> Studies demonstrated the effectiveness of increases in the state excise tax159,161,162,165,168,177 and increases in the federal excise tax.160,168 Most studies that used individual data employed representative samples of state or national populations. Studies have demonstrated effectiveness in stratified analyses for whites,<sup>101</sup> blacks,<sup>101,162</sup> Hispanics,<sup>101,162</sup> men,<sup>101,162,187,191,198</sup> and women.<sup>101,187,191,198,199</sup> Studies also demonstrated effectiveness in people with incomes below median,<sup>101,169</sup> less than a high school education,<sup>188</sup> and across most social classes.<sup>198,199</sup>

**Review of evidence: other positive or negative effects.** Increasing the unit price for tobacco products will decrease tobacco use in adolescents and young adults (see Part II: Strategies to Reduce Tobacco Use Initiation). Increases in illegal cross-border transport and sale of untaxed tobacco products (smuggling) are potential negative effects of increases in excise taxes on tobacco products. No recent studies of the effects of organized smuggling in the United States were identified in this review, and an analysis in 1985 reported a significant reduction in activity following federal legislation in 1978.<sup>210</sup>

This review identified several additional effects of tobacco product price increases that might reduce (but would not eliminate) the potential health benefits caused by increases in cessation and reductions in consumption. These effects include (1) legal, individual cross-border purchases of tobacco products; (2) substitution of tobacco products (e.g., smokeless tobacco for cigarettes) created by unequal taxation on different kinds of tobacco products<sup>111</sup>; and (3) modification of individual tobacco use behaviors, such as smoking cigarettes longer or changing to a higher-tar, higher-nicotine brand.<sup>174</sup>

**Review of evidence: economic.** Econometric analyses were used to evaluate the effectiveness of this economic intervention. The results are reported in the section Review of evidence: effectiveness.

**Barriers to intervention implementation.** Increases in the excise tax require passage of legislation or statewide referendum. Efforts to increase the federal excise tax have largely been unsuccessful. Political opposition is well organized and funded at both the federal and state levels. Reports of state tobacco tax initiatives, successful and unsuccessful, have been published.<sup>17,100,112,113</sup>

**Conclusion.** According to the *Community Guide*'s rules of evidence, strong scientific evidence demonstrates that increasing the unit price for tobacco products is effective in increasing tobacco use cessation and in reducing consumption.

#### **Mass Media Education**

Mass media education consists of dissemination, through broadcast and print media, of cessation information to motivate tobacco product users to quit. This evidence review distinguished among three subtypes of mass media interventions (campaigns, cessation series, and cessation contests) that differ in the duration, intent, and intensity of the media messages. Each intervention is addressed separately.

#### Mass Media Education: Campaigns

**Definition.** Campaigns are mass media interventions of an extended duration that use brief, recurring messages to inform and to motivate tobacco product users to quit. Message content is developed through formative research, and message dissemination includes the use of paid airtime and print space (advertisements), donated time and space (public service announcements), or a combination of the two. Campaigns can be combined with other interventions, such as an increase in the excise tax, or additional community education efforts.

Background. The historical foundation for mass media education to reduce tobacco use is the national experience from 1966 through 1970 of a long-duration, high-intensity anti-smoking broadcast campaign that resulted from a complaint to the Federal Communications Commission (FCC). The complaint requested application of the Fairness Doctrine to mandate reply time to counter cigarette advertising on television and radio. In June 1967, the FCC initiated a mandate (upheld on appeal) that required broadcasters to provide broadcast time free of charge for anti-smoking messages. At the peak, anti-smoking messages were broadcast (often in prime time) at a rate of one message for every three cigarette commercials. This policy lasted until 1971, when a ban on cigarette broadcast advertising went into effect. Cigarette consumption declined each year during the campaign and rose again after the cigarette advertising ban ended free access to broadcast time for anti-smoking messages.<sup>211–213</sup>

**Review of evidence: effectiveness.** Our search identified 24 studies regarding the effectiveness of mass media campaigns in reducing tobacco use.<sup>164–166,214–</sup> <sup>234</sup> An additional 14 reports provided more information on an already-included study.<sup>152,161,235–246</sup> Four reports with limited quality of execution<sup>214,219,227,233</sup> and two reports with least-suitable study designs<sup>216,232</sup> were not included in the body of evidence. Three studies measured the effect of a mass media campaign in increasing use of a telephone cessation information service, <sup>215,229,231</sup> and these results are described later in this section in the review of multicomponent interventions including patient telephone support. Details of the remaining 15 qualifying studies are provided at the website (www.thecommunityguide.org).

All of the qualifying studies evaluated the effectiveness of a mass media campaign either coordinated with or concurrent with other interventions. These other interventions included an excise tax increase (6 studies),<sup>164–166,220,223,225</sup> community education programs such as the distribution of self-help cessation information (12 studies),<sup>164–166,217,218,220,223–225,228,230,234</sup> individual or group counseling for cardiovascular disease risk factor reduction or for smoking cessation (7 studies),  $^{218,221-224,226,228}$  and other mass media efforts (2 studies).  $^{218,234}$ 

The 15 qualifying studies provided 15 measurements of changes in tobacco use, consisting of 5 measurements of changes in individual tobacco use cessation, 3 measurements of changes in population consumption (measured by statewide sales of cigarettes), and 7 measurements of changes in the prevalence of tobacco use in the study population. Two studies<sup>164,165</sup> provided both measurements of population consumption and tobacco use prevalence. For these studies, the measurements of population consumption are reported.

Five studies evaluated the effectiveness of mass media campaigns combined with additional interventions in increasing tobacco use cessation in groups of recruited tobacco users.<sup>217,221,224,226,228</sup> The duration of the interventions ranged from less than 1 year to 5 years. Cessation rates in the intervention group ranged from 3.9% (confirmed) to 50% (self-reported), with a median of 7% in follow-up periods of 6 months to 5 years (median, 14 months). The absolute percentage differences in cessation between intervention group participants and comparison group participants (who were potentially exposed to the media component in 3 studies) ranged from -2 percentage points to +35percentage points, with a median difference of +2.2percentage points.

Three studies evaluated the effectiveness of mass media campaigns in reducing tobacco consumption (as measured by statewide sales of cigarettes) in a state population.<sup>164–166</sup> These studies evaluated the effect of ongoing state-funded mass media campaigns coordinated with excise tax increases and funding for community and school-based education programs. All three studies, with follow-up periods of 2 to 8 years, observed decreases in state per capita consumption of cigarettes compared to per capita consumption in the rest of the United States. The observed differences ranged from -9 cigarette packs per capita per year (-9.8% relative decrease) to -20.4 packs per capita per year (-17.5%relative decrease), with a median of -15 packs per capita per year (-12.8% relative decrease).

Seven studies evaluated the effectiveness of mass media campaigns in reducing the prevalence of tobacco use in study populations.<sup>218,220,222,223,225,230,234</sup> These studies include investigations conducted in California (including targeted campaigns for Vietnamese and Hispanic populations as part of the larger California media campaign previously described),<sup>218,220,223,225</sup> Minnesota,<sup>222</sup> Australia,<sup>230</sup> and Finland.<sup>234</sup> Five studies reported differences in tobacco use prevalence compared with a concurrent population,<sup>218,220,222,225,234</sup> and two studies reported before–after changes in a single study population.<sup>223,230</sup>

Six of the seven studies observed decreases in tobacco use prevalence,<sup>220,222,223,225,230,234</sup> over study periods that ranged from 6 months to 20 years (median, 6 years). In the five studies with concurrent comparison populations, absolute percentage differences in tobacco use prevalence reported ranged from +0.2 to -7 percentage points (median, -3.4).<sup>218,220,222,225,234</sup> In the two studies without a concurrent comparison population, the absolute percentage changes observed over time were  $-2.5^{230}$  and -4.7 percentage points.<sup>223</sup>

**Review of evidence: applicability.** The same body of evidence used to assess effectiveness was used to assess the applicability of these interventions to different settings and populations. All of the qualifying studies focused on differences or changes in the consumption and use of cigarettes. Studies included campaigns conducted nationwide in Scotland,<sup>221</sup> statewide in the United States,<sup>164–166</sup> region-wide in the United States<sup>217</sup> and Finland,<sup>234</sup> in large cities,<sup>230</sup> and in smaller communities and localized populations.<sup>218,220,222–226,228</sup>

Evidence of effectiveness from the state campaigns should be generally applicable to the U.S. population. Studies have been performed among specific U.S. populations, including Hispanics<sup>223,224</sup> and Vietnamese men.<sup>220,225</sup>

**Review of evidence: other positive or negative effects.** Several studies<sup>215,217,229,231</sup> observed significant increases in the use of telephone cessation information or support services when the mass media messages directed viewers to call for further information or support. The mass media campaigns in California, Oregon, and Massachusetts included messages that targeted children and adolescents as well as messages about the health effects of exposure to ETS.

**Review of evidence: economic.** Two studies were included for review, one conducted in the Netherlands<sup>247</sup> and the other in Scotland.<sup>248</sup> Both studies evaluated community-wide interventions to increase cessation among adult tobacco users. Both studies reported program costs per quitter. In addition, one study<sup>248</sup> reported program cost per life-years saved, which was converted to dollars per QALY, based on preference weights provided by Fiscella and Franks.<sup>249</sup>

The intervention conducted in the Netherlands<sup>247</sup> evaluated the effect of a mass media campaign, self-help manual, hotline, and a nine-session group cessation program. Self-reported 7-day abstinence was determined at 6-month follow-up. Costs included wages, overhead, calls to the hotline, participant time, transportation, and charges for the group session. The effect size was estimated as the difference in smoking prevalence before and after the intervention. The self-reported cessation rate was 11% for participants that used the self-help manual alone and 22% for participants that used the self-help manual combined with the cessation program. On the basis of this effect size, adjusted program cost per quitter ranged from \$796 to

\$1593. On the basis of the explicit quality assessment criteria used in developing the *Community Guide*, this study was classified as satisfactory.<sup>90</sup>

The study conducted in Scotland<sup>248</sup> consisted of a mass media campaign, telephone helpline, and information booklet. At the 12-month follow-up, 9.8% of program participants reported having quit smoking for at least 6 months. Costs included research, production, design fees, printing, dissemination, staff salaries, and overhead. The adjusted program costs per quitter in this study ranged from \$298 to \$655. Adjusted program costs per QALY ranged from \$151 to \$328. The range was based on lower and upper bound estimates of adult participants. On the basis of the explicit quality assessment criteria used in developing the Community Guide, this study was classified as satisfactory.<sup>90</sup> Study details, adjusted results, and quality scoring are provided at the website (www.thecommunityguide.org). (See also Appendix C.)

**Barriers to intervention implementation.** The primary barriers to the implementation of mass media campaigns are obtaining and preserving the funding needed to develop and to maintain an extended-duration, high-intensity campaign that uses paid and targeted broadcast times for messages that resonate with target audiences. The barriers encountered by the tobacco control program in the state of California provide important lessons both on the need for public and political support and for vigilance in maintaining an effective campaign.<sup>250,251</sup>

Cooperation between tobacco control programs can reduce program development costs. Programs can lower message development costs, for example, by using existing television, radio, print, and outdoor ads from CDC's Media Campaign Resource Center, a clearinghouse of high-quality materials produced by states and other organizations.<sup>5</sup>

**Conclusion.** According to the *Community Guide*'s rules of evidence, strong scientific evidence exists that mass media campaigns combined with other interventions are effective in increasing tobacco use cessation and in reducing consumption of tobacco products.

## Mass Media Education: Cessation Series

**Definition.** Cessation series are mass media interventions that use recurring instructional segments to recruit, inform, and motivate tobacco product users to initiate and to maintain cessation efforts. Cessation series can be coordinated with pre-series broadcast or print promotion, community education such as distribution of self-help cessation materials, and organization of cessation groups in the community. The series can extend for a period of several weeks to several months, and techniques include nightly or weekly segments on news or informational broadcasts that provide expert advice or peer-group experiences on a variety of cessation issues (e.g., dealing with the symptoms of withdrawal).

**Background.** The goals of smoking cessation series are to increase the number of tobacco users who attempt to quit and to increase the number of quitters who succeed. The series can provide motivation to tobacco product users to join in a community-wide targeted quit effort. Over the course of the broadcasts, viewers can receive ongoing support and assistance from cessation experts and recruited peers.

**Review of evidence: effectiveness.** Our search identified 20 studies regarding the effectiveness of cessation series in increasing tobacco use cessation.<sup>244,252–270</sup> Ten additional reports provide information on an already-included study.<sup>271–280</sup> Ten studies with limited execution<sup>244,252,254,257,258,261,263,265,266,268</sup> and one study with a least-suitable study design<sup>255</sup> were not included in the body of evidence. Details of the nine qualifying studies<sup>253,256,259,260,262,264,267,269,270</sup> are provided at the website (www.thecommunityguide.org).

All of the qualifying studies evaluated the effectiveness of cessation series combined with other interventions, such as community education (typically access to or distribution of self-help cessation manuals),  $^{253,256,259,260,262,267,269,270}$  organized cessation groups or programs,  $^{256,260,262,264,267,269,270}$  or telephone cessation support.  $^{256,260}$  Eight studies evaluated televised cessation series broadcast over periods that extended from 20 days to 3 months,  $^{256,259,260,262,264,267,269,270}$  and one study evaluated a week-long newspaper cessation series.  $^{253}$ 

Five of the nine qualifying studies present evaluations of broadcast cessation series conducted in the Chicago metropolitan area (in one of three waves) between 1985 and 1987.<sup>256,262,267,269,270</sup> These studies were evaluated separately because of differences in the study populations or settings.

Of the nine qualifying studies, only one investigation compared exposed and unexposed groups of recruited participants.<sup>259</sup> That study observed no significant difference in self-reported cessation rates at the 6-month follow-up. One study compared self-reported cessation based on recalled exposure to various campaign interventions.<sup>260</sup> People who recalled watching the cessation series were more likely to report sustained cessation at interview (odds ratio, 1.36; 95% CI, 1.13, 1.65). In five studies, smokers in both the intervention and comparison groups were exposed to the cessation series, with participants in the intervention group receiving additional interventions, such as small group sessions.<sup>256,262,264,267,270</sup> These studies reported absolute percentage differences in cessation that ranged from +4 to +8 percentage points (median, +5) with follow-up periods of 4 to 24 months (median, 12). However, these studies share a potential limitation in comparing smokers motivated to quit (enrolled or offered cessation group support) with smokers potentially less motivated to quit. Of the two remaining studies, one reported differences in cessation by intervention setting, with all of the participants receiving a similar intervention.<sup>269</sup> The other study reported an increase in cessation attempts in people who recalled exposure to a week-long newspaper cessation series.<sup>253</sup>

The qualifying studies provided insufficient evidence of effectiveness of the broadcast series in increasing tobacco use cessation. The differences in cessation observed in these studies might be the result of (1) baseline differences in motivation to quit between intervention and comparison smokers and (2) the small-group cessation sessions provided to the intervention group participants.

**Review of evidence: other positive or negative effects.** No additional information regarding other positive or negative effects was identified in this review.

**Conclusion.** According to the *Community Guide*'s rules of evidence, the available studies provide insufficient evidence to assess the effectiveness of cessation series in reducing tobacco use. Evidence is insufficient because of (1) inconsistent results and (2) inadequate comparison populations or groups.

#### Mass Media Education: Cessation Contests

**Definition.** Cessation contests are short-duration, community-wide events that use mass media for the promotion, recruitment, and motivation of tobacco product users to participate in a targeted cessation date or period. This evaluation included contests that offered additional incentives for participation and successful cessation, as well as targeted quit events conducted without additional incentives.

**Background.** Cessation contests are included in this section because this intervention uses mass media (as well as small media such as posters and flyers) as the primary tool for promotion and recruitment of tobacco product users in the community. Contests can work to increase cessation in the community by changing attitudes of tobacco product users about cessation, recruiting tobacco product users to initiate a quit attempt, and motivating those who attempt to quit to remain abstinent (through incentives or by mobilizing support from family, friends, and other participants).

**Review of evidence: effectiveness.** Our search identified 17 studies regarding the effectiveness of tobacco cessation contests.<sup>257,281–296</sup> Three additional reports provided information on an already-included study.<sup>297–299</sup> Eleven studies that measured tobacco use cessation in contest participants in the absence of a comparison group were excluded from further evaluation.<sup>281–</sup> <sup>284,286–288,290,293,294,296</sup> Five studies with limitations in quality of execution were not included in the evaluation of effectiveness.<sup>257,285,289,291,292</sup> Details of the one qualifying study<sup>295</sup> are provided at the website (www.thecommunityguide.org).

The single qualifying study evaluated a multicomponent smoking cessation program in New York City. Interventions included a cessation manual and video, telephone cessation support, and the opportunity to participate in smoking cessation contests. The contest participation rate was 13%, and entering the contest was significantly associated with self-reported cessation at the 6-month follow-up (odds ratio, 3.0; 95% CI, 1.7, 5.4). Overall, the absolute percentage difference in self-reported cessation at the 6-month follow-up was +3.3 percentage points compared with smokers who received only general health education materials.

**Review of evidence: other positive or negative effects.** No information on other positive or negative effects was identified in this review.

**Conclusion.** According to the *Community Guide*'s rules of evidence, the available studies provide insufficient evidence to assess the effectiveness of cessation contests in increasing tobacco use cessation. Evidence is insufficient because of the small number of qualifying studies.

## Strategies Appropriate for Health Care Systems and Providers

The TFCPS reviewed a variety of interventions that can be implemented by health care systems and providers to increase or to improve cessation of tobacco use by patients. This report does not include an evaluation of the effectiveness of provider counseling to tobaccousing patients or the effectiveness of specific clinical therapies, which have been thoroughly reviewed by others.<sup>4,14,15,300</sup>

## Health Care Systems and Providers: Provider Reminder Systems

**Definition.** Provider reminder systems include efforts to identify patients who use tobacco products and efforts to prompt providers to discuss and/or to advise patients about cessation. Techniques by which reminders are delivered include chart stickers, vital sign stamps, medical record flow sheets, and checklists. The content of provider reminders can vary, and provider reminder systems are often combined with other interventions, such as provider education and patient education. Multicomponent interventions that include provider reminders are considered in the section Provider Reminder Plus Provider Education With or Without Patient Education.

**Background.** Reminder systems prompt providers to interact with patients about tobacco use at every encounter. Reminders aim to increase recognition of the

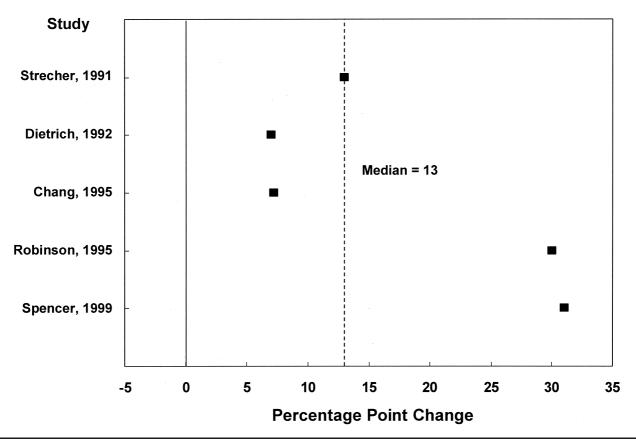


Figure 3. Percentage point change in patient receipt of advice to quit tobacco use from providers attributable to provider reminders from studies that qualified for inclusion in this review

status of patient tobacco use, resulting in an increase in provider delivery of advice to quit. Because even brief provider advice to quit has a demonstrated effect on patient tobacco use cessation,<sup>14,300</sup> increasing the delivery of advice by providers will increase the number of patients who quit.

**Review of evidence: effectiveness.** Our search identified eight studies that evaluated the effectiveness of provider reminder systems when used alone.<sup>301–308</sup> One study with a least-suitable study design was not included in the body of evidence.<sup>303</sup> Details of the seven qualifying studies are provided at the website (www.thecommunityguide.org). The evaluated techniques for prompting providers were chart prompts or stickers,<sup>301,306–308</sup> "expanded vital signs" that include status of tobacco use,<sup>305</sup> and flow sheets.<sup>304,307</sup> In one qualifying study, the intervention sites received an office consultation that encouraged implementation of a provider reminder system. Analysis was based on receipt of the consultation, not on actual implementation of the reminder system.<sup>302</sup>

The seven qualifying studies reported four measurements of differences in documentation of patient smoking status,<sup>301,304,306,308</sup> five measurements of chart-documented or patient-reported provider delivery of advice to quit to tobacco-using patients,<sup>301,302,305,307,308</sup> and one measurement of patient smoking cessation.<sup>307</sup> For determination of patient smoking status, four studies<sup>301,304,306,308</sup> measured absolute percentage differences of +26 to +57.6 percentage points (median, +32.5) in periods that extended from 8 to 24 months after implementation (median, 15). For provider delivery of advice to quit (Figure 3), five studies<sup>301,302,305,307,308</sup> observed differences that ranged from +7 to +31 percentage points (median, +13) in assessments that extended 2 to 24 months after implementation (median, 8). One study reported an absolute percentage difference in biochemically confirmed smoking cessation of +4 percentage points 6 months after the clinic visit.<sup>307</sup>

**Review of evidence: applicability.** The same body of evidence used to assess effectiveness was used to assess the applicability of these interventions to different tobacco products, settings, and populations. Studies were conducted in the United States<sup>301,302,304,305,307,308</sup> and in Canada.<sup>306</sup> Studies were conducted in primary care clinics,<sup>302,307</sup> family practice clinics,<sup>304–306,308</sup> and in pulmonary clinics.<sup>301</sup> Most studies did not provide demographic information on the patient populations.

**Review of evidence: other positive or negative effects.** Two studies, in which provider reminders included other preventive services, observed increases in some or all of the prompted activities.<sup>304,306</sup> Other positive or negative effects were not identified in this review.

**Review of evidence: economic.** We did not identify any economic evaluations reporting on cost, cost-effective-ness, cost-benefit, or cost utility in this review.

**Barriers to intervention implementation.** One potential barrier to the implementation of a provider reminder system is the administrative burden. Administrative burden was not identified as a problem in any of the qualifying studies, and most of the reminder systems (e.g., "expanded vital signs") were easily implemented.

**Conclusion.** According to the *Community Guide*'s rules of evidence, sufficient scientific evidence documents that provider reminder systems when implemented alone are effective in increasing provider delivery of advice to quit to tobacco-using patients.

## Health Care Systems and Providers: Provider Education Only

**Definition.** Provider education involves giving information about tobacco and tobacco use cessation to providers to increase their knowledge and to change their attitudes and practices. Techniques by which information is delivered include lectures, written materials, videos, and continuing medical education seminars. Provider populations include physicians, nurses, physician assistants, health care students, and other office staff.

Provider education efforts are frequently combined with other interventions, such as provider reminders and patient education efforts. Multicomponent interventions that include provider reminders are considered in the section Provider Reminder Plus Provider Education With or Without Patient Education.

**Background.** Provider education attempts to increase or to improve providers' interactions with tobaccousing patients. Changes in provider performance could include increases in the identification of tobacco-using patients, increases in the delivery of advice to quit, improvement in the quality of providers' advice to quit, and both an increase and an improvement in providers' efforts to assist tobacco users' attempts to quit and to maintain abstinence.

**Review of evidence: effectiveness.** Our search identified 25 studies regarding the effectiveness of provider education interventions when implemented alone.<sup>302,307,309–331</sup> Two additional reports provided information on an already-included study.<sup>332,333</sup> Five studies with limited quality of execution<sup>310,312,315,319,328</sup> and four studies

with least-suitable study designs<sup>317,321,323,331</sup> were not included in the body of evidence. Details on the 16 qualifying studies are provided at the website (www. thecommunityguide.org).

Provider education techniques evaluated in the qualifying studies include day-long seminars,<sup>302,311</sup> lectures for practitioners,<sup>311,314,327</sup> lectures for resident physicians,<sup>307,316,318,320,326</sup> lectures and office visits or contacts,<sup>322,329</sup> small-group tutorial sessions,<sup>309,324</sup> mock interviews with feedback,<sup>325,330</sup> and education materials.<sup>313</sup> The total duration of the provider education sessions ranged from 2 hours to 3 days (median, 2.5 hours) in the 11 studies that provided this information.

The 16 qualifying studies reported a total of 19 measurements of changes in provider counseling skills or behaviors and 2 measurements of patient tobacco use behaviors. Four studies measured changes or differences in cessation counseling skills or in the use of patient education materials,<sup>309,313,324,325</sup> which were not considered in the evidence of effectiveness. Five studies measured differences in provider determination of patient smoking status, 311,318,322,326,330 with absolute percentage differences that ranged from +0.1 to +35 percentage points (median, +8). Ten studies reported differences in provider delivery of advice to quit (see Figure 4),<sup>302,307,311,314,316,318,320,322,329,330</sup> with absolute percentage differences that ranged from -5to +73 percentage points (median, +2.2). Four of these 10 studies observed either no effect or a negative effect on provider delivery of advice to quit. 302,316,329,330 Two studies reported differences in patient tobacco use cessation.<sup>307,316</sup> Absolute percentage differences in cessation were +5.2 and +1.7 percentage points in follow-up periods of 3.5 months and 6 months, respectively.

Review of evidence: applicability. The same body of evidence used to assess effectiveness was used to assess the applicability of these interventions to different settings, provider populations, and patient populations. Settings have included HMOs,314 academic centers,<sup>307,316,318,320</sup> and private practices.<sup>302,311,329</sup> Studies have included such providers as medical and students,<sup>309,325,327</sup> nursing resident physicians, <sup>307,316,318,320,324,326,330</sup> physician practitioners,<sup>302,311,313,314,326,329</sup> and non-physician practitioners.<sup>329</sup> Physician specialties included internal medicine, 307,311,324 family practice, 307,311,316,320,324 and pediatrics.<sup>307,318</sup> Four studies evaluated interventions that targeted providers communitywide.<sup>311,313,322,329</sup> Few studies provided information on the patient populations.

**Review of evidence: other positive or negative effects.** No information regarding other positive or negative effects was identified in this review.

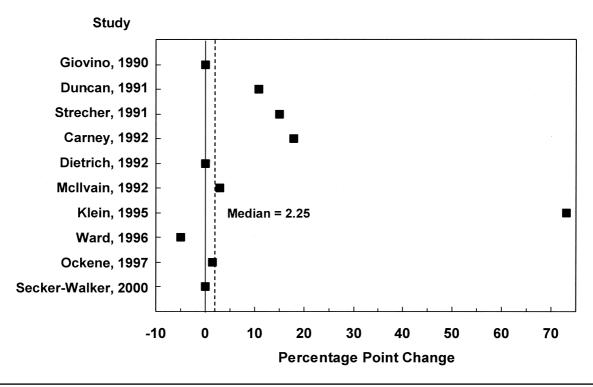


Figure 4. Percentage point change in patient receipt of advice to quit tobacco use from providers attributable to provider education from studies that qualified for inclusion in this review

**Conclusion.** According to the *Community Guide*'s rules of evidence, available studies provide insufficient evidence to assess the effectiveness of provider education interventions when implemented alone. Evidence is insufficient because (1) few studies evaluated the effect on patient tobacco use cessation and (2) studies that evaluated provider delivery of advice to quit demonstrated inconsistent results.

## Health Care Systems and Providers: Provider Reminder Plus Provider Education With or Without Patient Education

**Definition.** Multicomponent strategies to increase tobacco use cessation include efforts to educate and to prompt providers to identify and to intervene with tobacco-using patients, as well as to provide supplementary educational materials when indicated. The components of this intervention are a provider reminder system and a provider education program with or without patient education materials such as self-help cessation manuals.

**Background.** A multicomponent intervention can provide an integrated strategy to increase and to improve tobacco use cessation by patients. These strategies can educate, motivate, and prompt providers to increase and to improve their interaction with tobacco-using patients. These strategies can also improve patient cessation by increasing knowledge and motivation to quit and to remain abstinent. The multicomponent

interventions evaluated in this section include at least one component directed at providers.

**Review of evidence: effectiveness.** Our search identified a total of 37 studies regarding the effectiveness of multicomponent health care system interventions in reducing tobacco use among patients.<sup>302,307,314,320,326,328,329,334–363</sup> Fifteen additional reports provided information on an already-included study.<sup>364–378</sup> Two studies with limited quality of execution<sup>328,334</sup> and four studies with least-suitable study designs<sup>345,350,355,360</sup> were not included in the body of evidence. Details of the 31 qualifying studies are available at the website (www.thecommunityguide. org).

Twenty-one studies included at minimum the combination of a provider reminder system and a provider education program.<sup>302,307,314,320,326,329,335–339,343,344, <sup>347–349,352,356–358,361</sup> An additional component, patient education materials, was provided in 14 of these studies.<sup>314,337–339,343,344,347–349,352,356–358,361</sup> One study measured changes in adolescent tobacco use initiation and is not considered further in this section.<sup>344</sup> Three studies evaluated a provider reminder system combined with other interventions without a provider education program.<sup>354,359,363</sup> Seven studies evaluated a provider education component combined with a patient education program without a provider reminder system.<sup>340–342,346,351,353,362</sup></sup>

The 20 qualifying studies that evaluated the effectiveness of a multicomponent intervention containing a

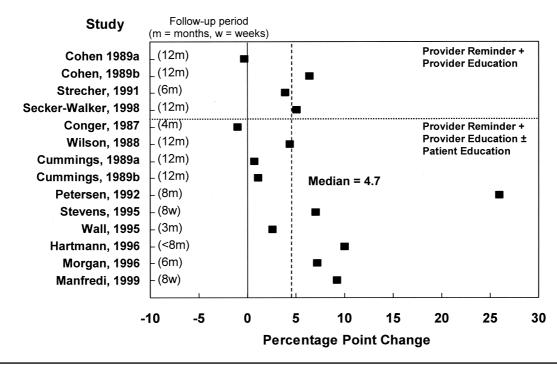


Figure 5. Percentage point change in tobacco use cessation attributable to multicomponent interventions (minimum of a provider reminder and provider education components) from studies that qualified for inclusion in this review

minimum of a provider reminder system and a provider education program, reported 15 measurements regarding provider advice to quit and 14 measurements regarding patient tobacco use cessation (Figure 5). Overall, the absolute percentage differences in patient receipt of provider advice to quit ranged from +5.2 to +60 percentage points (median, +20). In follow-up periods that ranged from 5 weeks to 12 months (median, 10 months), the absolute percentage differences in patient tobacco use cessation ranged from -1.0 to +25.9 percentage points (median, +4.7).

A subset of seven studies evaluated the minimum combination of a provider reminder system and a provider education program.<sup>302,307,320,326,329,335,336</sup> These studies provided six measurements of differences in provider advice to quit and four measurements of patient tobacco use cessation. The absolute percentage differences reported ranged from +6 to +39 percentage points (median, +12.5) for provider advice to quit and -0.3 to +6.4 percentage points (median, +4.5) for patient tobacco use cessation.

A subset of 13 studies evaluated interventions that included patient education materials combined with a provider reminder system and a provider education program.<sup>314,337–339,343,347–349,352,356–358,361</sup> These studies provided nine measurements of provider advice to quit and ten measurements of patient tobacco use cessation. The absolute percentage differences reported ranged from +5.2 to +60 percentage points (median, +22) for provider advice to quit and from -1to +25.9 percentage points (median, +5.7) for patient cessation. Of the remaining studies, three included provider reminders and patient education without a provider education program.<sup>354,359,363</sup> These studies reported three measurements of differences in patient tobacco use cessation. The absolute percentage differences ranged from -0.6 to +5.2 percentage points (median, +1.2) in follow-up periods of 6 to 12 months.

Seven studies evaluated combinations that included a provider education program without a provider reminder system.<sup>340–342,346,351,353,362</sup> These studies reported five measurements of differences in patient tobacco use cessation. Absolute percentage differences in cessation ranged from -1.5 to +4.6 percentage points (median, +0.5) in follow-up periods of 6 to 12 months.<sup>340–342,346,362</sup> Only three studies measured changes in receipt of provider advice to quit (absolute percentage changes of +14.6,<sup>346</sup> -9,<sup>342</sup> and  $+22.7^{362}$  percentage points).

**Review of evidence: applicability.** The same body of evidence used in the assessment of effectiveness was used to assess the applicability of these interventions to different settings, populations, and forms of tobacco. The 21 studies of multicomponent interventions that included at least a provider education program and a provider reminder system were conducted in a variety of health care settings, including HMOs, <sup>314,339,352,356</sup> private practices, <sup>302,337,338,347–349,357,358</sup> academic health care centers, <sup>307,329,348,351</sup> physician training programs, <sup>307,320,326,335,343</sup> and public health clinics. <sup>361</sup> Studies were implemented in a variety of provider populations, including primary care, <sup>307,327,347–349</sup> inter-

nal medicine,<sup>302,314,338,339</sup> family medicine,<sup>302,320,326,358</sup> obstetric care,<sup>329,343,352</sup> pediatricians,<sup>357</sup> and dental care.<sup>336,344,356</sup> One study focused on reducing use of smokeless tobacco.<sup>356</sup>

**Review of evidence: other positive or negative effects.** Provider reminder systems have included prompts for other important preventive services. No other positive or negative effects were identified in this review.

**Review of evidence: economic.** No economic evaluations reporting on cost, cost-effectiveness, cost-benefit, or cost utility were identified in this review.

**Barriers to intervention implementation.** Administrative burden is a potential barrier to the implementation of provider reminder systems.

**Conclusion.** According to the *Community Guide*'s rules of evidence, strong scientific evidence demonstrates that multicomponent health care system interventions that include a minimum of a provider reminder system and a provider education program are effective in increasing both provider delivery of advice to quit and patient tobacco use cessation. Additional effectiveness was demonstrated by studies that also included patient education, such as self-help cessation materials.

## Health Care Systems and Providers: Provider Feedback

**Definition.** Feedback interventions use retrospective assessment of provider performance in the identification of patient tobacco use status, the delivery of advice to quit, or a combination of both to inform and to motivate providers. Techniques of assessment include chart reviews or the use of computerized records. Assessment and feedback interventions can be combined with other activities, such as provider reminders and provider education, and these combinations are considered in this section.

**Background.** Provider assessment and feedback can motivate providers to increase and to improve their delivery of effective provider interactions with patients, such as advice to quit. Evaluation of provider assessment and feedback is timely because (1) clinical information systems are improving and are increasingly common; (2) effective cessation therapies are available and increasing provider interactions with tobacco-using patients could increase the use of these therapies; and (3) quality assurance approaches such as the Health Plan Employer Data and Information Set (HEDIS) are being used more often.

**Review of evidence: effectiveness.** Our search identified five studies that evaluated the effectiveness of provider assessment and feedback interventions on provider behaviors with tobacco-using patients.<sup>379–383</sup> One study with limited quality of execution<sup>379</sup> and one study with a least-suitable study design<sup>380</sup> were not included in the evaluation of effectiveness. Details of the three qualifying studies are provided at the website (www.thecommunityguide.org).

A provider assessment and feedback program was evaluated alone in one study<sup>381</sup> and in combination with other components in two studies including a provider education program<sup>382,383</sup> and a provider reminder flow sheet.<sup>382</sup> In all three studies, provider documentation or recognition of a patient's tobacco use status was only one of several preventive care practices for which assessment and feedback were provided (range, 3 to 26 items). Only one study used a computer system to collect information and to enable providers to obtain feedback information.<sup>383</sup>

None of the qualifying studies attempted to measure changes in provider delivery of advice to quit or patient tobacco use behaviors. The three qualifying studies provided three measurements of effectiveness in increasing provider recognition of patient tobacco use status. In study periods that ranged from 3 months to 6 years, the absolute percentage improvements in provider recognition of patient tobacco use status ranged from +13 to +39 percentage points (median, +21).

**Review of evidence: other positive or negative effects.** Implementation of a provider assessment and feedback program increased provider delivery of other preventive care practices in these studies.<sup>381,382</sup> No other positive or negative effects were identified in this review.

**Conclusion.** According to the *Community Guide*'s rules of evidence, the available studies provided insufficient evidence to assess the effectiveness of provider assessment and feedback interventions in increasing either provider delivery of advice to quit or patient tobacco use cessation. Evidence is insufficient because the small number of available studies did not provide measurements on the outcomes required for an evaluation of effectiveness in this review (such as increasing provider delivery of advice to quit or patient tobacco use cessation).

## Health Care Systems and Providers: Reducing Patient Out-of-Pocket Costs for Effective Cessation Therapies

**Definition.** This intervention includes efforts to reduce the financial barriers to patient use of effective cessation therapies such as nicotine replacement,<sup>14</sup> other pharmacologic therapy,<sup>14</sup> or behavioral therapies such as cessation groups.<sup>14</sup>

**Background.** The objectives for reducing out-of-pocket costs for effective cessation therapies are as follows: (1) to increase the use of effective therapies, (2) to

increase the number of people who attempt to quit, and (3) to increase the number of people who make successful cessation efforts.

**Review of evidence: effectiveness.** Our search identified five studies regarding the effectiveness of reducing patient out-of-pocket costs for effective tobacco cessation therapies.<sup>384–388</sup> All five studies were of fair quality of execution and greatest or moderate suitability of study design and were included in the evaluation of effectiveness. Details of the qualifying studies are available at the website (www.thecommunityguide.org).

All five studies evaluated interventions that reduced or eliminated patient costs for nicotine gum<sup>384,386,387</sup> or nicotine replacement.<sup>385,388</sup> In two studies, nicotine gum or replacement was provided as part of,<sup>384</sup> or in addition to,<sup>385</sup> a behavioral program. Access to a behavioral program was provided but rarely used in a third study.<sup>388</sup> In three studies, nicotine gum or nicotine replacement was provided free of charge to participants in the intervention group.<sup>384,386,388</sup> In one study, the out-of-pocket costs of the combination of behavioral program and nicotine replacement were \$52.50 for comparison group patients and \$10 for intervention group patients.<sup>385</sup>

One study conducted in an HMO setting reported significant differences in the use of nicotine gum (measured in pieces of gum per user) by the level of drug co-payment, but the results could not be meaningfully expressed as a percentage-point difference.<sup>387</sup> The remaining four studies<sup>384–86,388</sup> provided four measurements of differences in the use of cessation therapies and four measurements of differences in tobacco use cessation among study populations of recruited smokers<sup>384,386,388</sup> or among a general patient population.<sup>385</sup>

All four studies observed increases in the use of cessation therapies. In three studies, the absolute percentage difference reported ranged from +6.5 to +28 percentage points (median, +7).<sup>384–386</sup> In one study, the difference in use was reported as an adjusted odds ratio of 2.26 (95% CI, 1.60, 3.19).<sup>388</sup>

All four studies also observed increases in tobacco use cessation, either measured as differences in the observed cessation rates<sup>384,386,388</sup> or as differences in the overall rates of cessation calculated for the study population.<sup>385</sup> In follow-up periods that ranged from 6 to 12 months (median, 9), absolute percentage differences in cessation ranged from +2.1 to +11 percentage points (median, +7.8). In addition, one study reported an adjusted odds ratio for cessation of 1.63 (95% CI, 1.14, 2.35).<sup>388</sup>

**Review of evidence: applicability.** The same body of evidence used to assess effectiveness was used to assess the applicability of these interventions to different settings and populations. All of these studies were conducted in the United States. Studies were conducted in several settings, including HMOs,<sup>385,387,388</sup> private practices,<sup>386</sup> and a Department of Defense hospital.<sup>384</sup> Studies were conducted in rural<sup>386</sup> and mixed rural–urban settings.<sup>385,388</sup> One study was conducted among a low-income population.<sup>386</sup>

**Review of evidence: other positive or negative effects.** One study observed an increase in the extended use of nicotine gum beyond the recommended duration (4 months).<sup>386</sup> No other potential benefits or harms were identified in this review.

Review of evidence: economic. Of two studies reviewed,385,386 one was conducted in Washington State and reported program cost per quitter.<sup>385</sup> This study was conducted in a health care setting for employees enrolled in a health plan. The intervention consisted of insurance coverage for patients in a behavioral program that included nicotine replacement, with a 12month follow-up. There were four types of insurance coverage, which differed according to the user's out-ofpocket-costs: (1) a 50% copayment for the behavioral program and the usual \$5 copayment per prescription for nicotine-replacement therapy (standard coverage); (2) a 50% copayment for both the behavioral program and nicotine-replacement therapy (reduced coverage); (3) no copayment for the behavioral program but a 50% copayment for nicotine-replacement therapy (flipped coverage); and (4) no copayment for the behavioral program and the usual \$5 copayment per prescription for nicotine-replacement therapy (full coverage). Costs that were measured included drugs, personnel, and cost of the behavioral program. Development, marketing, and implementation of the coverage plan were not included in the analysis. The adjusted program costs per quitter were \$135, \$141, \$149, and \$195 for standard, reduced, flipped, and full coverage, respectively. This study was classified as good, based on the quality assessment criteria used in the Community Guide.90

The second study was a cost-benefit analysis conducted in Vermont,<sup>386</sup> reporting net benefit. This study was conducted at a rural family practice clinic with low-income patients. The intervention consisted of brief physician advice and a prescription for free nicotine gum, with a 6-month follow-up. Costs that were measured included physician time, nicotine gum, smoking cessation booklets, and patient time. Development, promotion, and evaluation costs were not included. The adjusted quit rate for the intervention group was 9.4%. When costs and benefits from averted illness were compared, the intervention was shown to be cost-saving. This study was classified as satisfactory, based on the quality assessment criteria used in the Community Guide.<sup>90</sup> (See also Appendix C, Interpreting the Economic Data.)

**Barriers to intervention implementation.** Potential barriers to increased use of effective cessation therapies are coverage requirements that tie pharmacotherapy to behavioral therapy interventions. Recent reviews have identified each strategy as effective alone.<sup>14</sup> These combinations demonstrate a higher cost-effective-ness<sup>389</sup> but also limit the use of effective therapies for smokers who are unwilling to participate in the behavioral program. These barriers might be reduced by including proactive telephone counseling as a behavioral therapy option.<sup>390</sup>

**Conclusion.** According to the *Community Guide*'s rules of evidence, sufficient scientific evidence demonstrates that reducing out-of-pocket costs for effective cessation therapies increases both use of the effective therapy and patient tobacco use cessation.

## Multicomponent Interventions That Include Patient Telephone Support

**Definition.** Telephone support interventions provide tobacco product users with cessation counseling or assistance in initiating abstinence, in maintaining abstinence, or both. Telephone support can be reactive (tobacco user initiates contact) or proactive (provider initiates contact or user initiates contact with provider follow-up). Techniques for delivery of telephone support include the use of trained counselors, health care providers, or taped messages in single or multiple sessions. Telephone support sessions usually follow a standardized protocol for providing advice and counseling. The telephone support component is usually combined with other interventions, such as patient education materials, individual or group cessation counseling, or nicotine-replacement therapies.

**Background.** Telephone contact can increase motivation to tobacco users to attempt to quit and can provide support and assistance to recent quitters to reduce relapses. When implemented in a community setting, the telephone component typically provides access to cessation information, such as self-help materials and available local resources (such as group sessions), and may provide counseling and motivation sessions. When implemented in a clinical setting, telephone follow-up calls usually support other clinical cessation interventions such as provider counseling, group cessation sessions, or nicotine-replacement or other therapies.

**Review of evidence: effectiveness.** Our search identified 39 studies regarding the effectiveness of telephone cessation support.  $^{24,232,277,314,343,351,354-356,361,363,391-418}$  Sixteen additional reports provided information on an already-included study.  $^{365-367,370-372,376-378,419-425}$  Four studies with limited quality of execution  $^{391,394,396,411}$  and three studies with least-suitable study designs  $^{24,232,355}$  were not included in the body of

evidence. Details of the 32 qualifying studies are available at the website (www.thecommunityguide.org).

In all of the qualifying studies, telephone support was coordinated with additional interventions including patient education (29 studies),<sup>277,343,354,356,361,363, 392,393,395,397-399,401-410,412-418</sup> provider-delivered counseling (17 studies),<sup>314,351,354,356,361,363,392,395,397,398,402, 405,410,412-414,416</sup> nicotine replacement (4 studies),<sup>401,405,413,417</sup> a smoking cessation clinic (1 study),<sup>400</sup> and a televised cessation series (1 study).<sup>277</sup> The qualifying studies included evaluations of telephone support interventions that were proactive (27 studies)<sup>314,343,351,354,356,361,363,392,395,397-406,409,410,412-414,416-418</sup> or reactive (5 studies).<sup>277,393,407,408,415</sup>

Of the 32 qualifying studies, 30 reported a total of 31 measurements of differences in patient tobacco use  $6).^{277,343,351,354,356,361,363,392,393,}$ (Figure cessation  $^{395,397-410,412-41\widetilde{6},418}$  In follow-up periods of 5 weeks to 34 months (median, 12 months), these studies reported absolute percentage differences in cessation, ranging from -3.4 to +23 percentage points (median, +2.6). Seven measurements from six studies that compared telephone support and patient education to patient education alone<sup>399,403,404,406,408,418</sup> provided similar results with absolute percentage differences in continuous tobacco use cessation, ranging from +0.9 to +6.3 percentage points (median, +2.4). Five of these six studies evaluated proactive telephone support systems. The median relative percentage difference in tobacco use cessation in these studies was +41%.

Review of evidence: applicability. The same body of evidence used to assess effectiveness was used to assess the applicability of these interventions to different settings and populations. Telephone cessation support interventions have been implemented nationwide,<sup>407</sup> statewide,<sup>418</sup> and in regions and cities.<sup>277,399,408,409,415</sup> Studies were conducted in a variety of health care settings, including HMOs, <sup>314,356,363,392,401,403–406,414,415</sup> private practices,<sup>412</sup> public health clinics,<sup>361</sup> medical centers and hospitals,<sup>351,354,398,402,410,412</sup> and resident training programs.<sup>343,351</sup> Provider specialties included dentistry<sup>356</sup>; obstetrics, gynecology, and family plan-ning<sup>343,361,395,397,403,404,412</sup>; primary care<sup>314,363,392,406</sup>; family practice<sup>351,363</sup>; and internal medicine.<sup>351,363</sup> Patient populations included hospitalized smokers,<sup>354,398,402,405,413,414</sup> veterans,<sup>413,416</sup> pregnant women,<sup>343,361,395,403,412</sup> African Americans,<sup>407</sup> and older (60+ years) smokers.<sup>409</sup> One study focused on changing smokeless tobacco use.356

**Review of evidence: other positive or negative effects.** No positive or negative effects of telephone cessation support interventions were identified in this review.

**Review of evidence: economic.** Five studies were reviewed.<sup>423,426-429</sup> Two studies reported program costs per quitter,<sup>427,429</sup> and three studies<sup>423,426,428</sup> reported

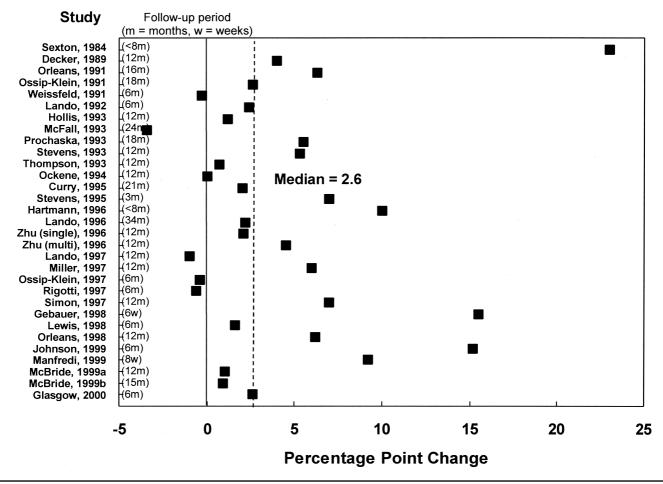


Figure 6. Percentage point change in tobacco use cessation attributable to multicomponent interventions that included telephone cessation support from studies that qualified for inclusion in this review

program costs per life-year saved ratios, which were converted to cost per QALY by using preference weights reported by Fiscella and Franks.<sup>249</sup>

Both studies reporting program costs per quitter evaluated interventions to increase tobacco use cessation among pregnant women.<sup>427,429</sup> The first study was conducted in Southern California in an HMO setting.427 The intervention consisted of a combined prenatal nutrition counseling and smoking cessation program aimed at reducing the incidence of low birthweight infants. The smoking cessation program consisted of an eight-week home correspondence program that included weekly telephone calls to an automated answering service. The absolute percentage change in smoking cessation was +12 percentage points, with a comparison group cessation rate of 38%. Costs included salaries, overhead, supplies, printing, phone, and postage. Adjusted program cost per quitter was \$677. This study was classified as good, based on the quality assessment criteria used in the Community Guide.<sup>90</sup>

The second study was a nationwide, modeled intervention in the United States.<sup>429</sup> It consisted of a single 15-minute counseling session conducted by a nonmedical counselor, instructional material, and two follow-up telephone calls. The absolute percentage change in cessation was +15 percentage points, modeled from earlier randomized trials of smoking cessation among pregnant women. Costs included instructional materials, staff time, overhead, and training. Adjusted program cost per quitter was \$292. The difference in program cost between the two studies can be explained by the fact that the first study looked at a comprehensive intervention that used more resources. This study was classified as good, based on the quality assessment criteria used in the *Community Guide*.<sup>90</sup>

Of the three studies reporting program costs in terms of life-years saved, two studies<sup>423,426</sup> looked at interventions conducted in hospital settings with adult patients who smoked. One study was conducted at the Mayo Clinic in Minnesota,<sup>426</sup> and the second was conducted at HMO hospitals in Oregon and Washington.<sup>423</sup> The comparison group quit rates for the studies were 10.7% and 9.2%, respectively. The absolute percentage changes were +12 percentage points and +4 percentage points, respectively. The Mayo Clinic intervention consisted of two programs: an individual nicotine-dependency treatment program and a relapse preven-

tion program. The relapse prevention program included telephone follow-up calls, letters, and a mailed survey. The comparison was a group of patients with no program. Costs included personnel, supplies, telephone, drugs, and capital equipment. Adjusted program cost per QALY was \$2532. The HMO hospital intervention consisted of a 20-minute bedside counseling session, a video, self-help materials, and follow-up calls. Costs included program development, personnel, communications, and overhead. Adjusted program cost per QALY of this intervention was \$1248. In comparing the two studies, the Mayo Clinic intervention had a higher program cost per QALY in spite of showing a higher net effect size. This difference occurred because program costs of the Mayo Clinic intervention included letters, surveys, and treatment for nicotine dependency in addition to counseling and telephone calls. These studies were classified as good, based on the quality assessment criteria used in the Community Guide.90

The third study<sup>428</sup> was conducted at a Boston hospital with patients who had had an acute myocardial infarction. The modeled intervention consisted of nurse-managed smoking-cessation counseling, including telephone support after discharge. The comparison group consisted of patients exposed to standard smoking cessation counseling designed for survivors of acute myocardial infarction. The comparison group had a quit rate of 45%. The absolute percentage change was +26 percentage points. Costs included personnel and instructional materials. Time spent on the phone, follow-up time, program development, and training costs were not included. The adjusted program costs per QALY was \$73. This study was classified as good, based on the quality assessment criteria used in the Community Guide.<sup>90</sup> (See also Appendix C, Interpreting the Economic Data.)

**Barriers to intervention implementation.** One study identified in this review<sup>420</sup> reported extremely low utilization of a reactive telephone support line implemented in an HMO setting. Several studies identified in the evaluation of mass media campaigns<sup>215,229,231,253</sup> observed significant increases in use of telephone cessation services when the mass media messages directed viewers to call for further information or support.

**Conclusion.** According to the *Community Guide*'s rules of evidence, strong scientific evidence exists that telephone cessation support is effective in increasing tobacco use cessation when implemented with other interventions (e.g., other educational approaches, clinical therapies, or a combination) in both clinical and community settings. The minimum intervention with sufficient evidence of effectiveness identified in this evaluation was proactive telephone support combined with patient cessation materials.

## Research Issues for Increasing Tobacco Use Cessation: Community-wide Strategies

**Effectiveness.** The effectiveness of increasing the unit price for tobacco products and mass media campaigns (when implemented with other interventions) is established. However, research issues regarding the effectiveness of these interventions remain.

- What intervention components contribute most to effectiveness of multicomponent interventions? What components contribute the least?
- What are the minimum and optimal requirements for the duration and intensity of mass media campaigns?
- What are the most effective combinations of messages for mass media campaigns?
- Do tobacco users respond differently to changes in product price that result from excise tax increases than to industry-induced increases?
- How long do the effects of a single excise tax increase last?

Because the effectiveness of mass media cessation series and smoking cessation contests has not been established, basic research questions remain.

- Are these interventions effective in increasing tobacco use cessation in the population?
- Do recruited tobacco users exposed to these interventions quit at a greater rate than recruited tobacco users not exposed to these interventions?
- What are the rates of participation in these interventions?

**Applicability.** The effectiveness of increasing the unit price and of mass media campaigns in reducing tobacco use in the population is established. However, identifying differences in the effectiveness of each intervention for specific subgroups of the population remains important.

- Do significant differences exist regarding the effectiveness of these interventions, based on the level of scale (i.e., national, state, local) at which they are delivered?
- What are the effects of mass media campaigns among populations that differ by race and ethnicity?

**Other positive or negative effects.** Several potential negative effects of tobacco product price increases were reviewed in this evaluation. Although further research on the potential negative effects is warranted, evaluating the effect of potential positive effects of reductions in tobacco use should also be investigated to provide a complete picture of the effects of increases in state and federal excise taxes.

- What are the effects of these interventions on reducing smoking-related fires? What are the effects on ETS exposure?
- What proportion of smokers substitute tobacco products, modify their smoking habits, or both in response to an increase in the price of tobacco products? How much of the potential health benefit of a price increase is reduced by these behaviors? How can these potential problems be reduced?
- Do mass media campaigns that focus on tobacco have additional effects on other drug use?

**Economic evaluations.** The available economic information on mass media campaigns was limited. Considerable research is, therefore, warranted regarding the following questions:

- What are the costs of mass media campaigns, especially campaigns that achieve an effective intensity over an extended duration?
- How do the costs per additional quitter compare with other interventions intended to reduce tobacco use?
- What is the cost-benefit, cost-utility, or cost per illness averted of these interventions?

**Barriers.** Implementation of these interventions requires political action and support. Research issues generated in this review include the following:

- What components of successful legislative and referendum campaigns are most effective? What components are least effective?
- What information is most important in gaining public support for these interventions? In gaining legislative support?
- What are the most effective ways to maintain adequate funding levels for mass media campaigns?

## Research Issues for Increasing Tobacco Use Cessation: Health Care System-Level Strategies

**Effectiveness.** The effectiveness of recommended and strongly recommended interventions in this section (i.e., multicomponent provider reminder plus provider education with or without patient education materials; provider reminder systems alone; multicomponent interventions that include telephone cessation support; and reduction of patient out-of-pocket costs for cessation) is established. However, research issues regarding the effectiveness of these interventions remain.

- Which characteristics of provider-based interventions contribute to increased or decreased effectiveness?
- What are the least and most effective combinations of services in multicomponent interventions?
- What is the effect of provider reminder systems on patient tobacco use cessation when implemented alone?

- What is the relative effectiveness of provider reminders that focus on determination of patient tobacco use status versus reminders that prompt for delivery of advice to quit?
- How do content and method of delivery of provider reminders relate to effectiveness?
- Can reducing patient costs for effective cessation services increase the effectiveness of provider-based interventions?
- What is the most effective level of implementation for telephone cessation support services?
- Is the use and effectiveness of telephone cessation support increased when community and clinical cessation support programs are coordinated?

Because the effectiveness of two interventions (provider education when used alone and provider feedback systems) has not been established, basic research questions remain. This is especially true for provider assessment and feedback systems for which the number of available studies was small.

- What are the effects of provider assessment and feedback interventions on provider delivery of advice to quit to tobacco-using patients? On patient tobacco use cessation?
- What is the effectiveness of HEDIS, as a form of assessment, feedback, and benchmarking, in improving patient receipt of advice to quit and patient tobacco use cessation? Does effectiveness vary by practice setting?
- What frequency, duration, and format of provider education efforts are required to obtain consistent improvements in provider performance and patient response?

**Applicability.** Each recommended and strongly recommended provider-based intervention should be applicable in most relevant target populations and settings. However, possible differences in the effectiveness of each intervention for specific subgroups of patient and provider populations could not be determined. Several questions regarding the applicability of these interventions in settings and populations other than those studied remain.

- Do provider-based interventions differ in effectiveness in different patient populations?
- Are provider-based interventions effective in increasing cessation or in reducing initiation in adolescent populations?
- Do significant differences exist regarding the effectiveness of these interventions, based on the level of scale at which they are delivered?

**Other positive or negative effects.** With the exception of the use of provider reminder systems to prompt action on other preventive services, studies in this review did not report on other positive and negative effects of these interventions. Research on the following questions would be useful:

- Do provider-based interventions for tobacco use cessation interfere with office flow or efficiency? If so, how can this effect be minimized?
- Do provider-based interventions increase or decrease the delivery of other preventive services?

**Economic evaluation.** Available economic information was limited in this section. Considerable research is warranted regarding the following questions:

- What are the costs for provider-based interventions?
- What are the costs for patient-based interventions?
- How do the costs per additional quitter compare with other interventions intended to reduce to-bacco use?
- What is the cost-benefit, cost-utility, or the cost per illness averted of these interventions?
- What is the cost-effectiveness for provider interventions that target tobacco alone compared with provider interventions that target multiple preventive services?

**Barriers.** Research questions regarding the potential barriers identified for the interventions evaluated in this section include the following:

- How can provider-based interventions that place minimal administrative burden on providers or systems be implemented?
- What information is needed to overcome potential barriers to the implementation of provider assessment and feedback interventions?
- What information is needed to overcome potential barriers to reducing patient out-of-pocket costs for effective cessation therapies?
- What is the effect on use of combining effective pharmacologic therapies and behavioral programs as a criterion for reimbursement? What is the effect on use and effectiveness if these cessation options are provided independently?

We appreciate the contributions of the tobacco prevention evidence review team. The members are as follows: Coordination Team-JE Fielding, MD, MPH, MBA, Los Angeles Department of Health Services, University of California Los Angeles School of Public Health, University of California Los Angeles School of Medicine (TFCPS member); PA Briss, MD; VG Carande-Kulis, MS, PhD; DP Hopkins, MD, MPH, Division of Prevention Research and Analytic Methods, Epidemiology Program Office, Centers for Disease Control and Prevention, Atlanta, GA (Community Guide Staff members); CG Husten, MD, MPH, TF Pechacek, PhD, Office on Smoking and Health, National Centers for Chronic Disease Prevention and Health Promotion, Centers for Disease Control and Prevention, Atlanta, GA; TJ Glynn, PhD, American Cancer Society, Washington, DC; Consultation Team-DG Bal, MD, California Department of Health Services, Sacramento; A Biglan, PhD,

Oregon Research Institute, Eugene; PA Buffler, PhD, MPH, University of California, Berkeley (TFCPS member); G Connolly, DMD, MPH, Massachusetts Tobacco Control Program, Boston; KM Cummings, PhD, MPH, Roswell Park Institute, Buffalo, NY; MC Fiore, MD, MPH, University of Wisconsin Medical School, Madison; DW Fleming, MD, Centers for Disease Control and Prevention, Atlanta, GA (TFCPS member); S Malek, MPH, North Carolina Department of Health, Raleigh; PA Mullen, DrPH, University of Texas Health Sciences Center, Houston (TFCPS member); CL Perry, PhD, University of Minnesota, Minneapolis; JP Pierce, PhD, University of California, San Diego; HH Schauffler, PhD, University of California, Berkeley; RH Schwartz, MSPH, Maine Bureau of Health, Augusta; M Zeller, American Legacy Foundation, Washington, DC; Evaluation Team-N Sharma MA, MPA, T Woollery, PhD, DJ Sharp, MD, DTMH, JW McKenna, MS, CG Husten, MD, MPH, Office on Smoking and Health, National Centers for Chronic Disease Prevention and Health Promotion, Centers for Disease Control and Prevention, Atlanta, GA; CJ Ricard, MPH, JR Harris, MD, MPH, Division of Prevention Research and Analytic Methods, Epidemiology Program Office, Centers for Disease Control and Prevention, Atlanta, GA; Abstraction Team-JF Bond, MS, Roswell Park Cancer Center, Buffalo, NY; CD Archbald, MD, MPH, New York City Department of Health; BM Morissette, MPH, PhD, University of South Florida, Tampa; JA Dake, MPH, University of Toledo, Toledo, OH; C Herrington, MPH, University of South Florida, Treasure Island; NL Lee, BS, Johns Hopkins School of Public Health, Baltimore, MD; LM Tomich, MS, RD, Santa Clara, CA; Y Yousey, MS, RN, University of Colorado Health Sciences Center, Evergreen; Project Editor-KW Harris, BA, Division of Prevention Research and Analytic Methods, Epidemiology Program Office, Centers for Disease Control and Prevention, Atlanta, GA.

#### References

- 1. McGinnis JM, Foege WH. Actual causes of death in the United States. JAMA 1993;270:2207–12.
- National Cancer Institute (U.S.), Smoking and Tobacco Control Program. Changes in cigarette-related disease risks and their implication for prevention and control. Smoking and Tobacco Control Monograph 8. Bethesda, MD: National Institutes of Health, National Cancer Institute, 1997.
- 3. U.S. Department of Health and Human Services. Reducing the health consequences of smoking: 25 years of progress. A report of the Surgeon General. DHHS Pub. No. (CDC) 89-8411. Rockville, MD: U.S. Department of Heath and Human Services, Public Health Service, CDC, 1989.
- 4. U.S. Department of Health and Human Services. Reducing tobacco use: a report of the Surgeon General. Atlanta, GA: U.S. Department of Health and Human Services, Centers for Disease Control and Prevention, Office on Smoking and Health, 2000.
- Centers for Disease Control and Prevention. Best practices for comprehensive tobacco control programs—August 1999. Atlanta, GA: U.S. Department of Health and Human Services, Centers for Disease Control and Prevention, National Center for Chronic Disease Prevention and Health Promotion, Office on Smoking and Health, 1999.
- Miller LS, Zhang X, Novotny T, Rice DP, Max W. State estimates of Medicaid expenditures attributable to cigarette smoking, fiscal year 1993. Public Health Rep 1998;113:140–51.
- California Environmental Protection Agency. Health effects of exposure to environmental tobacco smoke—final report and appendices. Sacramento, CA: California Environmental Protection Agency, Office of Environmental Health Hazard Assessment, 1997.
- U.S. Environmental Protection Agency. Respiratory health effects of passive smoking: lung cancer and other disorders. EPA/600/6-90/006F. Washington, DC: U.S. Environmental Protection Agency, Office of Research and Development, Office of Health and Environmental Assessment, 1992.

- U.S. Office on Smoking and Health. The health consequences of involuntary smoking. A report of the Surgeon General. DHHS Pub. No. (CDC) 87-8398. Rockville, MD: U.S. Department of Heath and Human Services, Public Health Service, Centers for Disease Control and Prevention, Center for Health Promotion and Education, Office on Smoking and Health, 1986.
- U.S. Department of Health Education and Welfare. Smoking and health. Report of the Advisory Committee to the Surgeon General of the Public Health Service. PHS Pub. No. 1103. Washington, DC: U.S. Department of Health, Education, and Welfare; Public Health Service, 1964.
- Warner KE, Murt HA. Premature deaths avoided by the antismoking campaign. Am J Public Health 1983;73:672–7.
- Centers for Disease Control and Prevention. Cigarette smoking among adults—United States, 1998. MMWR 2000;49:881–4.
- 13. U.S. Department of Health and Human Services. Tobacco use among U.S. racial/ethnic minority groups—African Americans, American Indians and Alaska Natives, Asian Americans and Pacific Islanders, and Hispanics: a report of the Surgeon General. Atlanta, GA: U.S. Department of Health and Human Services, Centers for Disease Control and Prevention, National Center for Chronic Disease Prevention and Health Promotion, Office on Smoking and Health, 1998.
- 14. Fiore MC, Bailey WC, Cohen SJ, et al. Treating tobacco use and dependence. Clinical practice guideline. Rockville, MD: U.S. Department of Health and Human Services, Public Health Service, 2000. Available at: www.surgeongeneral.gov/tobacco. Accessed July 13, 2000.
- National Institutes of Health. Tobacco and the clinician: interventions for medical and dental practice. NIH Pub. No. 94-3693. Washington, DC: U.S. Department of Health and Human Services, Public Health Service, National Institutes of Health, 1994.
- 16. U.S. Department of Health and Human Services. The health benefits of smoking cessation. A report of the Surgeon General. DHHS Pub. No. (CDC) 90-8416. Rockville, MD: U.S. Department of Health and Human Services, Public Health Service, Centers for Disease Control and Prevention, Center for Chronic Disease Prevention and Health Promotion, Office on Smoking and Health, 1990.
- 17. U.S. Department of Health and Human Services. Preventing tobacco use among young people: a report of the Surgeon General. Atlanta, GA: U.S. Department of Health and Human Services, Centers for Disease Control and Prevention, National Center for Chronic Disease Prevention and Health Promotion, Office on Smoking and Health, 1994.
- Centers for Disease Control and Prevention. Trends in cigarette smoking among high school students—United States, 1991–1999. MMWR 2000;49: 755–8.
- U.S. Department of Health and Human Services. Healthy people 2010 (conference edition, in 2 vols). Washington, DC: U.S. Department of Health and Human Services, 2000.
- Burns DM, Axelrad R, Bal D, et al. Report of the Tobacco Policy Research Study Group on Smoke-Free Indoor Air Policies. Tob Control 1992; 1(suppl):S14–S18.
- 21. Fielding JE. Banning worksite smoking (editorial). Am J Public Health 1986;76:957–9.
- Pierce JP, Naquin M, Gilpin E, Giovino G, Mills S, Marcus S. Smoking initiation in the United States: a role for worksite and college smoking bans. J Natl Cancer Inst 1991;83:1009–13.
- Abernathy T, O'Grady B, Dukeshire S. Changes in ETS following antismoking legislation. Can J Public Health 1998;89:33–4.
- Amos A, White DA, Elton RA. Is a telephone helpline of value to the workplace smoker? Occup Med 1995;45:234–8.
- Andrews JJ. Reducing smoking in the hospital. An effective model program. Chest 1983;84:206–9.
- Baile WF, Gibertini M, Ulschak F, Snow-Antle S, Hann D. Impact of a hospital smoking ban: changes in tobacco use and employee attitudes. Addict Behav 1991;16:419–26.
- Batlle E, Boixet M, Agudo A, Almirall J, Salvador T. Tobacco prevention in hospitals: long-term follow-up of a smoking control programme. Br J Addict 1991;86:709–17.
- Becker DM, Conner HF, Waranch HR, et al. The impact of a total ban on smoking in the Johns Hopkins Children's Center. JAMA 1989;262:799– 802.
- Biener L, Abrams DB, Follick MJ, Dean L. A comparative evaluation of a restrictive smoking policy in a general hospital. Am J Public Health 1989;79:192–5.
- Borland R, Owen N, Hocking B. Changes in smoking behaviour after a total workplace smoking ban. Aust J Public Health 1991;15:130–4.
- 31. Borland R, Pierce JP, Burns DM, Gilpin E, Johnson M, Bal D. Protection

from environmental tobacco smoke in California: the case for a smoke-free workplace. JAMA 1992;268:749–52.

- Brenner H, Mielck A. Smoking prohibition in the workplace and smoking cessation in the Federal Republic of Germany. Prev Med 1992;21:252–61.
- Brenner H, Fleischle B. Smoking regulations at the workplace and smoking behavior: a study from southern Germany. Prev Med 1994;23:230–4.
- Brigham J, Gross J, Stitzer ML, Felch LJ. Effects of a restricted work-site smoking policy on employees who smoke. Am J Public Health 1994;84: 773–8.
- Broder I, Pilger C, Corey P. Environment and well-being before and following smoking ban in office building. Can J Public Health 1993;84: 254–8.
- Brownson RC, Davis J, Jackson-Thompson J, Wilkerson J. Environmental tobacco smoke awareness and exposure: impact of a statewide clean indoor air law and the report of the U.S. Environmental Protection Agency. Tob Control 1995;4:132–8.
- Burns DM, Shanks TG, Major JM, Gower KB, Shopland DR. Restrictions on smoking in the workplace. Smoking and Tobacco Control Monograph 12. Bethesda, MD: National Institutes of Health, National Cancer Institute. In press.
- Centers for Disease Control and Prevention. Evaluation of an employee smoking policy–Pueblo, Colorado, 1989–90. MMWR 1990;39:673–6.
- Daughton DM, Andrews CE, Orona CP, Patil KD, Rennard SI. Total indoor smoking ban and smoker behavior. Prev Med 1992;21:670-6.
- Eisner MD, Smith AK, Blanc PD. Bartenders' respiratory health after establishment of smoke-free bars and taverns. JAMA 1998;280:1909–14.
- Emont SL, Choi WS, Novotny TE, Giovino GA. Clean indoor air legislation, taxation, and smoking behavior in the United States: an ecological analysis. Tob Control 1992;2:13–7.
- Etter J, Ronchi A, Perneger TV. Short-term impact of a university based smoke free campaign. J Epidemiol Community Health 1999;53:710–5.
- Evans WN, Farrelly MC, Montgomery E. Do workplace smoking bans reduce smoking? Am Econ Rev 1999;89:728–47.
- Farkas AJ, Gilpin E, Distefan JM, Pierce JP. The effects of household and workplace smoking restrictions on quitting behaviors. Tob Control 1999; 8:261–5.
- Farrelly MC, Evans WN, Sfekas AE. The impact of workplace smoking bans: results from a national survey. Tob Control 1999;8:272–7.
- 46. Glasgow RE, Cummings KM, Hyland A. Relationship of worksite smoking policy to changes in employee tobacco use: findings from COMMIT. Community Intervention Trial for Smoking Cessation. Tob Control 1997; 6(suppl 2):S44–S48.
- Gottlieb NH, Eriksen MP, Lovato CY, Weinstein RP, Green LW. Impact of a restrictive work site smoking policy on smoking behavior, attitudes, and norms. J Occup Med 1990;32:16–23.
- Hammond SK, Sorensen G, Youngstrom R, Ockene JK. Occupational exposure to environmental tobacco smoke. JAMA 1995;274:956–60.
- Hudzinski LG, Frohlich ED. One-year longitudinal study of a no-smoking policy in a medical institution. Chest 1990;97:1198–202.
- Jeffery RW, Kelder SH, Forster JL, French SA, Lando HA, Baxter JE. Restrictive smoking policies in the workplace: effects on smoking prevalence and cigarette consumption. Prev Med 1994;23:78–82.
- Kinne S, Kristal AR, White E, Hunt J. Work-site smoking policies: their population impact in Washington State. Am J Public Health 1993;83: 1031–3.
- Longo DR, Brownson RC, Johnson JC, et al. Hospital smoking bans and employee smoking behavior: results of a national survey. JAMA 1996;275: 1252–7.
- Marcus BH, Emmons K, Abrams DB, et al. Restrictive workplace smoking policies: impact on nonsmokers' tobacco exposure. J Public Health Policy 1992;13:42–51.
- Martin M, Fehrenbach A, Rosner R. Ban on smoking in industry. N Engl J Med 1986;315:647–8.
- Millar WJ. Evaluation of the impact of smoking restrictions in a government work setting. Can J Public Health 1988;79:379–82.
- Moskowitz J, Lin Z, Hudes E. The impact of workplace smoking ordinances in California on smoking cessation. Am J Public Health 2000;90:757–61.
- Mullooly JP, Schuman KL, Stevens VJ, Glasgow RE, Vogt TM. Smoking behavior and attitudes of employees of a large HMO before and after a work site ban on cigarette smoking. Public Health Rep 1990;105:623–8.
- Offord KP, Hurt RD, Berge KG, Frusti DK, Schmidt L. Effects of the implementation of a smoke-free policy in a medical center. Chest 1992; 102:1531–6.
- 59. Olive KE, Ballard JA. Changes in employee smoking behavior after

implementation of restrictive smoking policies. South Med J 1996;89:699-706.

- Owen N, Borland R. Delayed compensatory cigarette consumption after a workplace smoking ban. Tob Control 1997;6:131–5.
- Patten CA, Pierce JP, Cavin SW, Berry C, Kaplan R. Progress in protecting non-smokers from environmental tobacco smoke in California workplaces. Tob Control 1995;4:139–44.
- Patten CA, Gilpin E, Cavin SW, Pierce JP. Workplace smoking policy and changes in smoking behavior in California: a suggested association. Tob Control 1995;4:36–41.
- Paulozzi LJ, Spengler RF, Gower MA. An evaluation of the Vermont worksite smoking law. Public Health Rep 1992;107:724–6.
- 64. Petersen LR, Helgerson SD, Gibbons CM, Calhoun CR, Ciacco KH, Pitchford KC. Employee smoking behavior changes and attitudes following a restrictive policy on worksite smoking in a large company. Public Health Rep 1988;103:115–20.
- Rigotti NA, Pikl BH, Cleary P, Dinger DE, Mulley AG. The impact of banning smoking on a hospital ward: acceptance, compliance, air quality and smoking behavior. Clin Res 1986;34:833A.
- Rosenstock IM, Stergachis A, Heaney C. Evaluation of smoking prohibition policy in a health maintenance organization. Am J Public Health 1986;76: 1014–5.
- 67. Scott CJ, Gerberich SG. Analysis of a smoking policy in the workplace. AAOHN J 1989;37:265–73.
- Sorensen G, Rigotti NA, Rosen A, Pinney J, Prible R. Employee knowledge and attitudes about a work-site nonsmoking policy: rationale for further smoking restrictions. J Occup Med 1991;33:1125–30.
- Sorensen G, Beder B, Prible CR, Pinney J. Reducing smoking at the workplace: implementing a smoking ban and hypnotherapy. J Occup Environ Med 1995;37:453–60.
- Stave GM, Jackson GW. Effect of a total work-site smoking ban on employee smoking and attitudes. J Occup Med 1991;33:884–90.
- Stephens T, Pederson LL, Koval JJ, Kim C. The relationship of cigarette prices and no-smoking bylaws to the prevalence of smoking in Canada. Am J Public Health 1997;87:1519–21.
- Stillman FA, Becker DM, Swank RT, et al. Ending smoking at the Johns Hopkins Medical Institutions. An evaluation of smoking prevalence and indoor air pollution. JAMA 1990;264:1565–9.
- Sussman S, Pentz MA, Hahn G. The relationship of a worksite no-smoking policy to employee smoking behavior and attitudes. Prog Clin Biol Res 1990;339:119–31.
- Tsushima WT, Shimizu AA. Effects of a no-smoking policy upon medical center employees. Int J Addict 1991;26:23–8.
- Wakefield MA, Wilson D, Owen N, Esterman A, Roberts L. Workplace smoking restrictions, occupational status, and reduced cigarette consumption. J Occup Med 1992;34:693–7.
- Willemsen MC, Meiger A, Jannink M. Applying a contingency model of strategic decision making to the implementation of smoking bans: a case study. Health Educ Res 1999;14:519–31.
- 77. Borland R, Chapman S, Owen N, Hill D. Effects of workplace smoking bans on cigarette consumption. Am J Public Health 1990;80:178–80.
- Biener L, Abrams DB, Emmons K, Follick MJ. Evaluating worksite smoking policies. Methodologic issues. N Y State J Med 1989;89:5–10.
- Moskowitz J, Lin Z, Hudes E. The impact of California's smoking ordinances on worksite smoking policy and exposure to environmental tobacco smoke. Am J Health Promot 1999;13:278–81.
- Pierce JP, Shanks TG, Pertschuk M, et al. Do smoking ordinances protect non-smokers from environmental tobacco smoke at work? Tob Control 1994;3:15–20.
- Woodruff TJ, Rosbrook B, Pierce J, Glantz SA. Lower levels of cigarette consumption found in smoke-free workplaces in California. Arch Intern Med 1993;153:1485–93.
- Mudarri DH. The costs and benefits of smoking restrictions: an assessment of the Smoke-Free Environment Act of 1993 (H.R. 3434). Government Document 1994; H.R. 3434, April 1994.
- Bartosch W, Pope G. The economic effect of smoke-free restaurant policies on restaurant business in Massachusetts. J Public Health Manage Pract 1999;5:53–62.
- Centers for Disease Control and Prevention. Assessment of the impact of a 100% smoke-free ordinance on restaurant sales—West Lake Hills, Texas, 1992–1994. MMWR 1995;44:370–2.
- Glantz SA, Charlesworth A. Tourism and hotel revenues before and after passage of smoke-free restaurant ordinances. JAMA 1999;281:1911–8.
- 86. Glantz SA, Smith LR. The effect of ordinances requiring smoke-free restaurants on restaurant sales [published errata appear in Am J Public

Health 1996 Jun;86(6):790 and 1997 Oct;87(10):1729–30]. Am J Public Health 1994;84:1081–5.

- Glantz S, Smith L. The effect of ordinances requiring smoke-free restaurants and bars on revenues: a follow-up. Am J Public Health 1997;87:1687– 93.
- Hyland A, Cummings KM, Nauenberg E. Analysis of taxable sales receipts: was New York City's smoke-free air bad for restaurant business? J Public Health Manage Pract 1999;5:14–21.
- Sciacca J, Eckrem M. Effects of a city ordinance regulating smoking in restaurants and retail stores. J Community Health 1993;18:175–82.
- Carande-Kulis VG, Maciosek MV, Briss PA, et al. Methods for systematic reviews of economic evaluations for the Guide to Community Preventive Services. Am J Prev Med 2000;18(1S):75–91.
- Centers for Disease Control and Prevention. Preemptive state tobaccocontrol laws—United States, 1982–1998. MMWR 1999;47:1112–4.
- Siegel M, Carol J, Jordan J, et al. Preemption in tobacco control: review of an emerging public health problem. JAMA 1997;278:858–63.
- Ellis GA, Hobart RL, Reed DF. Overcoming a powerful tobacco lobby in enacting local smoking ordinances: the Contra Costa County experience. J Public Health Policy 1996;17:28–46.
- Ashley MJ, Ferrence R. Reducing children's exposure to environmental tobacco smoke in homes: issues and strategies. Tob Control 1998;7:61–5.
- Greenberg RA, Strecher VJ, Bauman KE, et al. Evaluation of a home-based intervention program to reduce infant passive smoking and lower respiratory illness. J Behav Med 1994;17:273–90.
- Borland R, Mullins R, Trotter L, White V. Trends in environmental tobacco smoke restrictions in the home in Victoria, Australia. Tob Control 1999;8:266–71.
- Hovell MF, Zakarian JM, Wahlgren DR, Matt GE. Reducing children's exposure to environmental tobacco smoke: the empirical evidence and directions for future research. Tob Control 2000;9(suppl II):ii40–ii47.
- Lynch BS, Bonnie RJ, Institute of Medicine, Committee on Preventing Nicotine Addiction in Children and Youths. Overview: growing up tobacco free. Preventing nicotine addiction in children and youths. Washington, DC: National Academy Press, 1994.
- Chaloupka F, Warner K. The economics of smoking. In: Culyer AJ, Newhouse JP, eds. Handbook of health economics, Vol 1B. Amsterdam, The Netherlands: Elsevier Science, 2000:1539–627.
- Nicholl J. Tobacco tax initiatives to prevent tobacco use. Cancer 1998;83: 2666–79.
- Centers for Disease Control and Prevention. Response to increases in cigarette prices by race/ethnicity, income, and age groups—United States, 1976–1993. MMWR 1998;47:605–9.
- Chaloupka FJ, Wechsler H. Price, tobacco control policies and smoking among young adults. J Health Econ 1997;16:359–73.
- Chaloupka FJ, Pacula RL. Sex and race differences in young people's responsiveness to price and tobacco control policies. Tob Control 1999; 8:373–7.
- Gruber, J. Youth smoking in the U.S.: prices and policies. Available at: http://papers.nber.org/papers/W5706. Accessed December 20, 2000.
- 105. Lewit EM, Coate D, Grossman M. The effects of government regulation on teenage smoking. J Polit Econ 1981;24:545–70.
- Lewit EM, Hyland A, Kerrebrock N, Cummings KM. Price, public policy, and smoking in young people. Tob Control 1997;6(suppl 2):S17–S24.
- Ohsfeldt RL, Boyle RG, Capilouto E. Effects of tobacco excise taxes on the use of smokeless tobacco products in the USA. Health Educ 1997;6:525– 31.
- Wasserman J, Manning WG, Newhouse JP, Winkler JD. The effects of excise taxes and regulations on cigarette smoking. J Health Econ 1991; 10:43–64.
- Chaloupka FJ, Grossman M. Price, tobacco control policies and youth smoking. Working Paper 5740. Available at: http://papers.nber.org/ papers/W5740. Accessed December 18, 2000.
- 110. Chaloupka FJ, Tauras JA, Grossman M. Public policy and youth smokeless tobacco use. South Econ J 1997;64:503–16.
- Ohsfeldt RL, Boyle RG. Tobacco excise taxes and rates of smokeless tobacco use in the US: an exploratory ecological analysis. Tob Control 1994;3:316–23.
- 112. Koh HK. An analysis of the successful 1992 Massachusetts tobacco tax initiative. Tob Control 1996;5:220–5.
- Traynor MP, Glantz SA. California's tobacco tax initiative: the development and passage of Proposition 99. J Health Polit Policy Law 1996;21: 543–85.
- 114. Worden JK, Flynn BS. Effective use of mass media to prevent cigarette smoking (editorial). J Public Health Manage Pract 2000;6:vii–viii.

- 115. Bauman KE, LaPrelle J, Brown JD, Koch GG, Padgett CA. The influence of three mass media campaigns on variables related to adolescent cigarette smoking: results of a field experiment. Am J Public Health 1991;81:597–604.
- Centers for Disease Control and Prevention. Tobacco use among middle and high school students—Florida, 1998 and 1999. MMWR 1999;48:248– 53.
- 117. Flay BR, Hansen WB, Johnson CA, et al. Implementation effectiveness trial of a social influences smoking prevention program using schools and television. Health Educ Res 1987;2:385–400.
- Flay BR, Miller TQ, Hedeker D, et al. The television, school, and family smoking prevention and cessation project. VIII. Student outcomes and mediating variables. Prev Med 1995;24:29–40.
- Flynn BS, Worden JK, Secker-Walker RH, Pirie PL, Badger GJ, Carpenter JH. Long-term responses of higher and lower risk youths to smoking prevention interventions. Prev Med 1997;26:389–94.
- 120. Hafstad A, Straypedersen B, Langmark F. Use of provocative emotional appeals in a mass media campaign designed to prevent smoking among adolescents. Eur J Public Health 1997;7:122–7.
- 121. Johnson CA, Pentz MA, Weber MD, et al. Relative effectiveness of comprehensive community programming for drug abuse prevention with high-risk and low-risk adolescents. J Consult Clin Psychol 1990;58:447–56.
- Kaufman JS, Jason LA, Sawlski LM, Halpert JA. A comprehensive multimedia program to prevent smoking among black students. J Drug Educ 1994;24:95–108.
- Meister JS. Designing an effective statewide tobacco control program— Arizona. Cancer 1998;83:2728–32.
- Murray DM, Prokhorov AV, Harty KC. Effects of a statewide antismoking campaign on mass media messages and smoking beliefs. Prev Med 1994;23:54–60.
- 125. Perry CL, Kelder SH, Murray DM, Klepp KI. Communitywide smoking prevention: long-term outcomes of the Minnesota Heart Health Program and the Class of 1989 Study. Am J Public Health 1992;82:1210–6.
- Seghers T, Foland S. Anti-tobacco media campaign for young people. Tob Control 1998;7(suppl):S29–S30.
- 127. Siegel M, Biener L. The impact of an antismoking media campaign on progressions to established smoking: results of a longitudinal youth study. Am J Public Health 2000;90:1–7.
- 128. Vartiainen E, Paavola M, McAlister A, Puska P. Fifteen-year follow-up of smoking prevention effects in the North Karelia youth project. Am J Public Health 1998;88:81–5.
- Bauman KE, Brown JD, Bryan ES, Fisher LA, Padgett CA, Sweeney JM. Three mass media campaigns to prevent adolescent cigarette smoking. Prev Med 1988;17:510–30.
- 130. Bauman KE, Padgett CA, Koch GG. A media-based campaign to encourage personal communication among adolescents about not smoking cigarettes: participation, selection and consequences. Special issue: smoking. Health Educ Res 1989;4:35–44.
- Brannon BR, Dent CW, Flay BR, et al. The television, school, and family project. V. The impact of curriculum delivery format on program acceptance. Prev Med 1989;18:492–502.
- 132. Flay BR, Brannon BR, Johnson CA, et al. The television school and family smoking prevention and cessation project. 1. Theoretical basis and program development. Prev Med 1988;17:585–607.
- 133. Florida Department of Health. Florida tobacco youth survey. Available at: www.state.fl.us/tobacco. Accessed December 28, 2000.
- 134. Flynn BS, Worden JK, Secker-Walker RH, Badger GJ, Geller BM, Costanza MC. Prevention of cigarette smoking through mass media intervention and school programs. Am J Public Health 1992;82:827–34.
- 135. Flynn BS, Worden JK, Secker-Walker RH, et al. Mass media and school interventions for cigarette smoking prevention: effects 2 years after completion. Am J Public Health 1994;84:1148–50.
- 136. Hafstad A, Aaro LE, Langmark F. Evaluation of an anti-smoking mass media campaign targeting adolescents: the role of affective responses and interpersonal communication. Health Educ Res 1996;11:29–38.
- 137. Hafstad A, Aaro LE. Activating interpersonal influence through provocative appeals—evaluation of a mass media-based antismoking campaign targeting adolescents. Health Commun 1997;9:253–72.
- Hafstad A, Aaro LE, Engeland A, Andersen A, Langmark F, Straypedersen B. Provocative appeals in anti-smoking mass media campaigns targeting adolescents—the accumulated effect of multiple exposures. Health Educ Res 1997;12:227–36.
- 139. MacKinnon DP, Johnson CA, Pentz MA, et al. Mediating mechanisms in a school-based drug prevention program: first-year effects of the Midwestern Prevention Project. Health Psychol 1991;10:164–72.

- 140. Murray DM, Perry CL, Griffin G, et al. Results from a statewide approach to adolescent tobacco use prevention. Prev Med 1992;21:449–72.
- 141. Pentz MA, MacKinnon DP, Flay BR, Hansen WB, Johnson CA, Dwyer JH. Primary prevention of chronic diseases in adolescence: effects of the Midwestern Prevention Project on tobacco use. Am J Epidemiol 1989;130: 713–24.
- 142. Pentz MA, MacKinnon DP, Dwyer JH, et al. Longitudinal effects of the midwestern prevention project on regular and experimental smoking in adolescents. Prev Med 1989;18:304–21.
- 143. Pentz MA, Johnson A, Dwyer JH, MacKinnon DM, Hansen WB, Flay BR. A comprehensive community approach to adolescent drug abuse prevention: effects on cardiovascular disease risk behaviors. Ann Med 1989;21: 219–22.
- 144. Pentz MA, Trebow EA, Hansen WB, et al. Effects of program implementation on adolescent drug use behavior: the Midwestern Prevention Project (MPP). Eval Rev 1990;14:264–89.
- 145. Perry CL, Klepp KI, Sillers C. Community-wide strategies for cardiovascular health: the Minnesota Heart Health Program youth program. Special issue: smoking. Health Educ Res 1989;4:87–101.
- 146. Puska P, Vartiainen E, Pallonen U, et al. The North Karelia Youth Project. A community-based intervention study on CVD risk factors among 13- to 15-year-old children: study design and preliminary findings. Prev Med 1981;10:133–48.
- 147. Puska P, Vartiainen E, Pallonen U, et al. The North Karelia youth project: evaluation of two years of intervention on health behavior and CVD risk factors among 13- to 15-year old children. Prev Med 1982;11:550–70.
- 148. Secker-Walker RH, Worden JK, Holland RR, Flynn BS, Detsky AS. A mass media programme to prevent smoking among adolescents: costs and cost effectiveness. Tob Control 1997;6:207–12.
- 149. Sussman S, Brannon BR, Flay BR, et al. The television, school, and family smoking prevention/cessation project. II. Formative evaluation of television segments by teenagers and parents—implications for parental involvement in drug education. Health Educ Res 1986;1:185–94.
- 150. Sussman S, Dent CW, Brannon BR, et al. The television, school and family smoking prevention/cessation project. IV. Controlling for program success expectancies across experimental and control conditions. Addict Behav 1989;14:601–10.
- 151. Vartiainen E, Pallonen U, McAlister A, Koskela K, Puska P. Effect of two years of educational intervention on adolescent smoking (the North Karelia Youth Project). Bull World Health Organ 1983;61:529–32.
- 152. Vartiainen E, Pallonen U, McAlister A, Koskela K, Puska P. Four-year follow-up results of the smoking prevention program in the North Karelia Youth Project. Prev Med 1986;15:692–8.
- 153. Vartiainen E, Fallonen U, McAlister AL, Puska P. Eight-year follow-up results of an adolescent smoking prevention program: the North Karelia Youth Project. Am J Public Health 1990;80:78–9.
- 154. Vartiainen E, Tossavainen K, Viri L, Niskanen E, Puska P. The North Karelia Youth Programs. Ann N Y Acad Sci 1991;623:332–49.
- 155. Worden JK, Flynn BS, Geller BM, et al. Development of a smoking prevention mass media program using diagnostic and formative research. Prev Med 1988;17:531–58.
- 156. Worden JK, Flynn BS, Solomon LJ, Secker-Walker RH, Badger GJ, Carpenter JH. Using mass media to prevent cigarette smoking among adolescent girls. Health Educ Q 1996;23:453–68.
- 157. Levy DT, Friend K. Gauging the effects of mass media policies: what do we need to know? J Public Health Manage Pract 2000;6:95–106.
- Flewelling RL, Kenney E, Elder JP, Pierce J, Johnson M, Bal DG. First-year impact of the 1989 California cigarette tax increase on cigarette consumption. Am J Public Health 1992;82:867–9.
- Glantz S. Changes in cigarette consumption, prices, and tobacco industry revenues associated with California's Proposition 99. Tob Control 1993; 2:311–4.
- 160. Hu TW, Bai J, Keeler TE, Barnett PG, Sung HY. The impact of California Proposition 99, a major anti-smoking law, on cigarette consumption. J Public Health Policy 1994;15:26–36.
- Hu TW, Sung HY, Keeler TE. Reducing cigarette consumption in California: tobacco taxes vs an anti-smoking media campaign. Am J Public Health 1995;85:1218–22.
- 162. Hu TW, Ren QF, Keeler TE, Bartlett J. The demand for cigarettes in California and behavioural risk factors. Health Econ 1995;4:7–14.
- 163. Keeler TE, Hu T, Barnett PG, Manning WG. Taxation, regulation, and addiction: a demand function for cigarettes based on time-series evidence. J Health Econ 1993;12:1–18.
- 164. Pierce JP, Gilpin E, Emery SL, White MM, Rosbrook B, Berry C. Has the

California Tobacco Control Program reduced smoking? JAMA 1998;280: 893–9.

- 165. Centers for Disease Control and Prevention. Cigarette smoking before and after an excise tax increase and an antismoking campaign—Massachusetts, 1990–1996. MMWR Morb Mortal Wkly Rep 1996;45:966–70.
- 166. Centers for Disease Control and Prevention. Decline in cigarette consumption following implementation of a comprehensive tobacco prevention and education program—Oregon, 1996–1998. MMWR Morb Mortal Wkly Rep 1999;48:140–3.
- 167. Sung H, Hu T, Keeler TE. Cigarette taxation and demand: an empirical model. Contemp Econ Policy 1994;12:91–100.
- Meier KJ, Licari MJ. The effect of cigarette taxes on cigarette consumption, 1955 through 1994. Am J Public Health 1997;87:1126–30.
- Evans WN, Ringel JS, Stech D. Tobacco taxes and public policy to discourage smoking. Tax Policy Economy 1999;13:1–56.
- Baltagi BH, Goel RK. Quasi-experimental price elasticities of cigarette demand and the bootlegging effect. Am Agricultural Econ Assoc 1987; 69:750-4.
- 171. Barnett PG, Keeler TE, Hu T. Oligopoly structure and the incidence of cigarette excise taxes. J Public Econ 1995;57:457–70.
- 172. Becker GS, Grossman M, Murphy KM. An empirical analysis of cigarette addiction. Am Econ Rev 1994;84:396–418.
- 173. Chaloupka F, Saffer H. Clean indoor air laws and the demand for cigarettes. Contemp Policy Issues 1992;10:72–83.
- 174. Evans WN, Farrelly MC. The compensating behavior of smokers: taxes, tar, and nicotine. Rand J Econ 1998;29:578–95.
- 175. Jackson JD, Saba RP. Some limits on taxing sin: cigarette taxation and health care finance. South Econ J 1997;761–75.
- 176. Moore MJ. Death and tobacco taxes. Rand J Econ 1996;27:415-28.
- 177. Peterson DE, Zeger SL, Remington PL, Anderson HA. The effect of state cigarette tax increases on cigarette sales, 1955 to 1988. Am J Public Health 1992;82:94–6.
- 178. Saba RP, Beard TR, Ekelund RB, Ressler RW. The demand for cigarette smuggling. Econ Inquiry 1995;23:189–202.
- Seldon BJ, Doroodian K. A simultaneous model of cigarette advertising: effects on demand and industry response to public policy. Rev Econ Stat 1989;71:673–7.
- Seldon BJ, Boyd R. The stability of cigarette demand. Appl Econ 1991; 23:319–26.
- Tegene A. Kalman filter and the demand for cigarettes. Appl Econ 1991;23:1175–82.
- 182. Thursby JG, Thursby MC. Interstate cigarette bootlegging: extent, revenue losses, and effects of federal intervention. Working paper no. W4763. National Bureau Economic Research 1996:2–29.
- Tremblay CH, Tremblay VJ. The impact of cigarette advertising on consumer surplus, profit, and social welfare. Contemp Econ Policy 1995;13:113–24.
- Goel RK, Morey MJ. The interdependence of cigarette and liquor demand. South Econ J 1998;October:451–9.
- 185. Baltagi BH, Levin D. Estimating dynamic demand for cigarettes using panel data: the effects of bootlegging, taxation and advertising reconsidered. Rev Econ Stat 1986;68:148–55.
- Bishop JA, Yoo JH. Health scare, excise taxes and advertising ban in the cigarette demand and supply. South Econ J 1985;52:402–11.
- Chaloupka F. Clean indoor air laws, addiction, and cigarette smoking. Appl Econ 1992;24:193–205.
- Chaloupka FJ. Rational addictive behavior and cigarette smoking. J Polit Econ 1991;99:722–42.
- Douglas S, Hariharan G. The hazard of starting smoking: estimates from a split population duration model. J Health Econ 1994;13:213–30.
- 190. Fujii ET. The demand for cigarettes: further empirical evidence and its implications for public policy. Appl Econ 1980;12:479–89.
- 191. Lewit EM, Coate D. The potential for using excise taxes to reduce smoking. J Health Econ 1982;1:121–45.
- 192. Schneider L, Klein B, Murphy KM. Governmental regulation of cigarette health information. J Law Econ 1981;24:575–612.
- 193. Young T. The demand for cigarettes: alternative specifications of Fujii's model. Appl Econ 1983;15:203–11.
- 194. Galbraith JW, Kaiserman M. Taxation, smuggling and demand for cigarettes in Canada: evidence from time-series data. J Health Econ 1997;16: 287–301.
- 195. Hamilton VH, Levinton C, St-Pierre Y, Grimard F. The effect of tobacco tax cuts on cigarette smoking in Canada. Can Med Assoc J 1997;156:187– 91.

- 196. Mummery WK, Hagen LC. Tobacco pricing, taxation, consumption and revenue: Alberta 1985–1995. Can J Public Health 1996;87:314–6.
- 197. Jones A. UK demand for cigarettes 1954–1986, a double-hurdle approach. J Health Econ 1989;8:133–41.
- Townsend J, Roderick P, Cooper J. Cigarette smoking by socioeconomic group, sex, and age: effects of price, income, and health publicity. Br Med J 1994;309:923–7.
- Townsend JL. Cigarette tax, economic welfare, and social class patterns of smoking. Appl Econ 1987;19:355–65.
- 200. Worgotter GF, Kunze M. Cigarette prices and cigarette consumption in Austria, 1955–1983. N Y State J Med 1986;86:478–9.
- 201. Pekurinen M. The demand for tobacco products in Finland. Br J Addict 1989;84:1183–92.
- 202. Leu R. The effects of cigarette price and anti-smoking publicity on cigarette consumption in Switzerland. Rev Epidemiol Sante Publique 1979;27:359–62.
- 203. Leu R. Anti-smoking publicity, taxation, and the demand for cigarettes. J Health Econ 1984;3:101–16.
- Laugesen M, Meads C. Tobacco advertising restrictions, price, income and tobacco consumption in OECD countries, 1960–1986. Br J Addict 1991;86:1343–54.
- 205. Kaiserman MJ, Rogers B. Tobacco consumption declining faster in Canada than in the US. Am J Public Health 1991;81:902–4.
- Labeaga JM. Individual behaviour and tobacco consumption: a panel data approach. Health Econ 1993;2:103–12.
- 207. Miller E. Taxes, cigarettes and the health of Maine citizens. J Maine Med Assoc 1977;68:58–62.
- Reekie WD. Consumers' surplus and the demand for cigarettes. Managerial Decis Econ 1994;15:223–34.
- Laugesen M, Meads C. Advertising, price, income and publicity effects on weekly cigarette sales in New Zealand supermarkets. Br J Addict 1991;86: 83–9.
- Advisory Commission on Intergovernmental Relations. Cigarette tax evasion: a second look. Washington, DC: Advisory Commission on Intergovernmental Relations, 1985.
- Hamilton JL. The demand for cigarettes: advertising, the health scare, and the cigarette advertising ban. Rev Econ Stat 1972;54:401–11.
- 212. Warner KE. Effects of the antismoking campaign: an update. Am J Public Health 1989;79:144–51.
- 213. U.S. Department of Health and Human Services. Strategies to control tobacco use in the United States: a blueprint for public health action in the 1990s. NIH Pub. No. 92-3316. Bethesda, MD: U.S. Department of Health and Human Services, Public Health Service, National Institutes of Health, National Cancer Institute, 1991.
- Barber JJ, Grichting WL. Australia's media campaign against drug abuse. Int J Addict 1990;25:693–708.
- 215. Boyd NR, Sutton C, Orleans CT, et al. Quit today: a targeted communications campaign to increase use of the cancer information service by African American smokers. Prev Med 1998;27(5 Pt 2):S50-S60.
- Campion P, Owen L, McNeill A, McGuire C. Evaluation of a mass media campaign on smoking and pregnancy. Addiction 1994;89:1245–54.
- Cummings KM, Sciandra R, Davis S, Rimer BK. Results of an antismoking media campaign utilizing the Cancer Information Service. J Natl Cancer Inst Monogr 1993;14:113–8.
- Fortmann SP, Taylor CB, Flora JA, Jatulis DE. Changes in adult cigarette smoking prevalence after 5 years of community health education: the Stanford Five-City Project. Am J Epidemiol 1993;137:82–96.
- Gredler B, Kunze M. Impact of a national campaign on smoking attitudes and patterns in Austria. Int J Health Educ 1981;24:271–9.
- 220. Jenkins CN, McPhee SJ, Le A, Pham GQ, Ha NT, Stewart S. The effectiveness of a media-led intervention to reduce smoking among Vietnamese-American men. Am J Public Health 1997;87:1031–4.
- 221. Ledwith F. Immediate and delayed effects of postal advice on stopping smoking. Health Bull 1984;42:332–44.
- 222. Luepker RV, Murray DM, Jacobs DJ, et al. Community education for cardiovascular disease prevention: risk factor changes in the Minnesota Heart Health Program. Am J Public Health 1994;84:1383–93.
- 223. Marin G, Perez-Stable EJ. Effectiveness of disseminating culturally appropriate smoking-cessation information: Programa Latino Para Dejar de Fumar. J Natl Cancer Inst Monogr 1995;18:155–63.
- 224. McAlister AL, Ramirez AG, Amezcua C, Pulley L, Stern MP, Mercado S. Smoking cessation in Texas–Mexico border communities: a quasi-experimental panel study. Am J Health Promot 1992;6:274–9.
- 225. McPhee SJ, Jenkins CN, Wong C, et al. Smoking cessation intervention

among Vietnamese Americans: a controlled trial. Tob Control 1997; 4(suppl 1):S16–S24.

- Meyer AJ. Skills training in a cardiovascular health education campaign. J Consult Clin Psychol 1980;48:129–42.
- 227. Mogielnicki RP, Neslin S, Dulac J, Balestra D, Gillie E, Corson J. Tailored media can enhance the success of smoking cessation clinics. J Behav Med 1986;9:141–61.
- Mudde AN, de Vries H, Dolders MG. Evaluation of a Dutch communitybased smoking cessation intervention. Prev Med 1995;24:61–70.
- Ossip-Klein DJ, Shapiro RM, Stiggins J. Freedom line: increasing utilization of a telephone support service for ex-smokers. Addict Behav 1984;9: 227–30.
- Pierce JP, Macaskill P, Hill D. Long-term effectiveness of mass media led antismoking campaigns in Australia. Am J Public Health 1990;80:565–9.
- Pierce JP, Anderson DM, Romano RM, Meissner HI, Odenkirchen JC. Promoting smoking cessation in the United States: effect of public service announcements on the Cancer Information Service telephone line. J Natl Cancer Inst 1992;84:677–83.
- Platt S, Tannahill A, Watson J, Fraser E. Effectiveness of antismoking telephone helpline: follow up survey. Br Med J 1997;314:1371–5.
- Shuster GF, Utz SW, Merwin E. Implementation and outcomes of a community-based self-help smoking cessation program. J Community Health Nurs 1996;13:187–98.
- 234. Vartiainen E, Puska P, Jousilahti P, Korhonen HJ, Tuomilehto J, Nissinen A. Twenty-year trends in coronary risk factors in north Karelia and in other areas of Finland. Int J Epidemiol 1994;23:495–504.
- Dwyer T, Pierce JP, Hannam CD, Burke N. Evaluation of the Sydney "Quit For Life" anti-smoking campaign. Part 2. Changes in smoking prevalence. Med J Aust 1986;144:344–7.
- Farquhar JW, Maccoby N, Wood PD, et al. Community education for cardiovascular health. Lancet 1977;1:1192–5.
- 237. Farquhar JW, Fortmann SP, Maccoby N, et al. The Stanford Five-City Project: design and methods. Am J Epidemiol 1985;122:323–34.
- Farquhar JW, Fortmann SP, Flora JA, et al. Effects of communitywide education on cardiovascular disease risk factors. The Stanford Five-City Project. JAMA 1990;264:359–65.
- Marin G, Marin BV, Perez-Stable EJ, Sabogal F, Otero-Sabogal R. Changes in information as a function of a culturally appropriate smoking cessation community intervention for Hispanics. Am J Community Psychol 1990; 18:847–64.
- 240. Perez-Stable EJ, Marin BV, Marin G. A comprehensive smoking cessation program for the San Francisco Bay area Latino community: Programa Latino para dejar de fumar. Am J Health Promot 1993;7:430-42.
- 241. Pierce JP, Dwyer T, Frape G, Chapman S, Chamberlain A, Burke N. Evaluation of the Sydney "Quit For Life" anti-smoking campaign. Part 1. Achievement of intermediate goals. Med J Aust 1986;144:341–4.
- Pierce JP, Burns DM, Berry C, et al. Reducing tobacco consumption in California: Proposition 99 seems to work (letter). JAMA 1991;265:1257–8.
- Popham WJ, Potter LD, Hetrick MA, Muthen LK, Duerr JM, Johnson MD. Effectiveness of the California 1990–1991 tobacco education media campaign. Am J Prev Med 1994;10:319–26.
- 244. Puska P, Wiio J, McAlister A, et al. Planned use of mass media in national health promotion: the "Keys to Health" TV program in 1982 in Finland. Can J Public Health 1985;76:336–42.
- 245. Jacobs DR Jr, Luepker RV, Mittelmark MB, et al. Community-wide prevention strategies: evaluation design of the Minnesota Heart Health Program. J Chronic Dis 1986;39:775–88.
- Marin BV, Perez-Stable EJ, Marin G, Hauck WW. Effects of a community intervention to change smoking behavior among Hispanics. Am J Prev Med 1994;10:340–7.
- 247. Mudde AN, de Vries H, Strecher VJ. Cost-effectiveness of smoking cessation modalities: comparing apples with oranges? Prev Med 1996;25: 708–16.
- Ratcliffe J, Cairns J, Platt S. Cost effectiveness of a mass media-led anti-smoking campaign in Scotland. Tob Control 1997;6:104–10.
- 249. Fiscella K, Franks P. Cost-effectiveness of the transdermal nicotine patch as an adjunct to physicians' smoking cessation counseling. JAMA 1996; 275:1247–51.
- Novotny TE, Siegel MB. California's tobacco control saga. Health Aff 1996;15:58–72.
- Begay ME, Traynor M, Glantz SA. The tobacco industry, state politics, and tobacco education in California. Am J Public Health 1993;83:1214–21.
- Ben-Sira Z. The health promoting function of mass media and reference groups: motivating or reinforcing of behavior change. Soc Sci Med 1982;16:825–34.

- Cummings KM, Sciandra R, Markello S. Impact of a newspaper mediated quit smoking program. Am J Public Health 1987;77:1452–3.
- Danaher BG, Berkanovic E, Gerber B. Mass media based health behavior change: televised smoking cessation program. Addict Behav 1984;9:245– 53.
- 255. Harvey M, Tuffin A, Tuffin K. An evaluation of a community based antismoking campaign. N Z Med J 1990;103:243–5.
- 256. Jason LA, Tait E, Goodman D, Buckenberger L, Gruder CL. Effects of a televised smoking cessation intervention among low-income and minority smokers. Am J Community Psychol 1988;16:863–76.
- 257. Korhonen HJ, Niemensivu H, Piha T, et al. National TV smoking cessation program and contest in Finland. Prev Med 1992;21:74–87.
- Leroux RS, Miller ME. Electronic media-based smoking cessation clinic, in the USA. Hygie 1983;2:23–37.
- Millar WJ, Naegele BE. Time to quit: community involvement in smoking cessation. Can J Public Health 1987;78:109–14.
- 260. Mudde AN, de Vries H. The reach and effectiveness of a national mass media-led smoking cessation campaign in The Netherlands. Am J Public Health 1999;89:346–50.
- 261. Ryan B, Coffin K, Smillie C, Porter K. Smoking cessation in Nova Scotia: results of the Time to Quit program. Can J Public Health 1990;81:166–7.
- 262. Salina D, Jason LA, Hedeker D, et al. A follow-up of a media-based, worksite smoking cessation program. Am J Community Psychol 1994;22: 257–71.
- Sallis JF, Flora JA, Fortmann SP, Taylor CB, Maccoby N. Mediated smoking cessation programs in the Stanford Five-City Project. Addict Behav 1985;10:441–3.
- 264. Sutton S, Hallett R. Randomized trial of brief individual treatment for smoking using nicotine chewing gum in a workplace setting. Am J Public Health 1987;77:1210–1.
- Thompson B, Curry SJ. Characteristics and predictors of participation and success in a televised smoking cessation activity. Am J Health Promot 1994;8:175–7.
- Valois RF, Adams KG, Kammermann SK. One-year evaluation results from CableQuit: a community cable television smoking cessation pilot program. J Behav Med 1996;19:479–99.
- 267. Warnecke RB, Langenberg P, Wong SC, Flay BR, Cook TD. The second Chicago televised smoking cessation program: a 24-month follow-up. Am J Public Health 1992;82:835–40.
- Wewers ME, Ahijevych K, Page JA. Evaluation of a mass media community smoking cessation campaign. Addict Behav 1991;16:289–94.
- 269. Flay BR, Gruder CL, Warnecke RB, Jason LA, Peterson P. One year follow-up of the Chicago televised smoking cessation program. Am J Public Health 1989;79:1377–80.
- 270. Jason LA, Gruder CL, Martino S, Flay BR, Warnecke R, Thomas N. Work site group meetings and the effectiveness of a televised smoking cessation intervention. Am J Community Psychol 1987;15:57–72.
- 271. Gruder CL, Warnecke RB, Jason LA, Flay BR, Peterson P. A televised, self-help, cigarette smoking cessation intervention. Addict Behav 1990;15: 505–16.
- 272. Gruder CL, Mermelstein RJ, Kirkendol S, et al. Effects of social support and relapse prevention training as adjuncts to a televised smokingcessation intervention. J Consult Clin Psychol 1993;61:113–20.
- 273. Jason L, Gruder CL, Buckenberger L, et al. A 12-month follow-up of a worksite smoking cessation intervention. Health Educ Res 1987;2:185–94.
- Jason LA, Lesowitz T, Michaels M, et al. A worksite smoking cessation intervention involving the media and incentives. Am J Community Psychol 1989;17:785–99.
- Kviz FJ, Crittenden KS, Belzer LJ, Warnecke RB. Psychosocial factors and enrollment in a televised smoking cessation program. Health Educ Q 1991;18:445–61.
- Kviz FJ, Crittenden KS, Clark MA, Madura KJ, Warnecke RB. Buddy support among older smokers in a smoking cessation program. J Aging Health 1994;6:229–54.
- 277. McFall SL, Michener A, Rubin D, et al. The effects and use of maintenance newsletters in a smoking cessation intervention. Addict Behav 1993;18:151–8.
- Smillie C, Coffin K, Porter K, Ryan B. Primary health care through a community based smoking-cessation program. J Community Health 1988; 13:156–70.
- Warnecke RB, Langenberg P, Gruder CL, Flay BR, Jason LA. Factors in smoking cessation among participants in a televised intervention. Prev Med 1989;18:833–46.
- 280. Warnecke RB, Flay BR, Kviz FJ, et al. Characteristics of participants in a televised smoking cessation intervention. Prev Med 1991;20:389–403.

- Centers for Disease Control and Prevention. Impact of promotion of the Great American Smokeout and availability of over-the-counter nicotine medications, 1996. MMWR 1997;46:867–71.
- Chapman S, Smith W, Mowbray G, Hugo C, Egger G. Quit and win smoking cessation contests: how should effectiveness be evaluated? Prev Med 1993;22:423–32.
- Chapman S, Smith W. Deception in quit smoking lottery entrants. Am J Health Promot 1994;8:328–30.
- 284. Donovan RJ, Fisher DA, Armstrong BK. "Give it away for a day": an evaluation of Western Australia's first smoke free day. Community Health Stud 1984;8:301–6.
- Elder JP, McGraw SA, Rodrigues A, et al. Evaluation of two communitywide smoking cessation contests. Prev Med 1987;16:221–34.
- Elder JP, Campbell NR, Mielchen SD, Hovell MF, Litrownik AJ. Implementation and evaluation of a community-sponsored smoking cessation contest. Am J Health Promot 1991;5:200–7.
- Clasgow RE, Klesges RC, Mizes JS, Pechacek TF. Quitting smoking: strategies used and variables associated with success in a stop-smoking contest. J Consult Clin Psychol 1985;53:905–12.
- Gritz ER, Carr CR, Marcus AC. Unaided smoking cessation: Great American Smokeout and New Year's Day quitters. Special issue: clinical research issues in psychosocial oncology. J Psychosoc Oncol 1988;6:217– 34.
- 289. Hantula D, Stillman FA, Waranch HR. Can a mass media campaign modify tobacco smoking in a large organization? Evaluation of the Great American Smokeout in an urban hospital. J Organ Behav Manage 1992;13:33–47.
- 290. King AC, Flora JA, Fortmann SP, Taylor CB. Smokers' challenge: immediate and long-term findings of a community smoking cessation contest. Am J Public Health 1987;77:1340–1.
- 291. Korhonen T, Urjanheimo E, Mannonen P, Korhonen HJ, Uutela A, Puska P. Quit and Win campaigns as a long-term anti-smoking intervention in North Karelia and other parts of Finland. Tob Control 1999;8:175–81.
- Lando HA, Loken B, Howard-Pitney B, Pechacek T. Community impact of a localized smoking cessation contest. Am J Public Health 1990;80:601–3.
- 293. Lando HA, Pirie PL, Dusich KH, Elsen C, Bernards J. Community incorporation of quit and win contests in Bloomington, Minnesota. Am J Public Health 1995;85:263–4.
- Leinweber CE, Macdonald JM, Campbell HS. Community smoking cessation contests: an effective public health strategy. Can J Public Health 1994;85:95–8.
- 295. Resnicow K, Vaughan R, Futterman R, et al. A self-help smoking cessation program for inner-city African Americans: results from the Harlem Health Connection Project. Health Educ Behav 1997;24:201–17.
- 296. Tillgren P, Haglund BJ, Ainetdin T, Holm LE. Who is a successful quitter? One-year follow-up of a National Tobacco Quit and Win Contest in Sweden. Scand J Soc Med 1995;23:193–201.
- 297. Resnicow K, Futterman R, Weston RE, et al. Smoking prevalence in Harlem, New York. Am J Health Promot 1996;10:343–6.
- Resnicow K, Royce J, Vaughan R, Orlandi MA, Smith M. Analysis of a multicomponent smoking cessation project: what worked and why. Prev Med 1997;26:373–81.
- Tillgren P, Haglund BJ, Gilljam H, Holm LE. A tobacco quit and win model in the Stockholm cancer prevention programme. Eur J Cancer Prev 1992;1:361–6.
- 300. U.S. Preventive Services Task Force. Guide to Clinical Preventive Services: report of the U.S. Preventive Services Task Force, 2nd ed. Baltimore, MD: Williams & Wilkins, 1996.
- Chang HC, Zimmerman LH, Beck JM. Impact of chart reminders on smoking cessation practices of pulmonary physicians. Am J Respir Crit Care Med 1995;152:984–7.
- Dietrich AJ, O'Conner GT, Keller A, Carney PA, Levy D, Whaley FS. Cancer: improving early detection and prevention. A community practice randomised trial. Br Med J 1992;304:687–91.
- 303. Fiore MC, Jorenby DE, Schensky AE, Smith SS, Bauer RR, Baker TB. Smoking status as the new vital sign: effect on assessment and intervention in patients who smoke. Mayo Clin Proc 1995;70:209–13.
- Hahn DL, Berger MG. Implementation of a systematic health maintenance protocol in a private practice. J Fam Pract 1990;31:492–502.
- Robinson MD, Laurent SL, Little JJ. Including smoking status as a new vital sign: it works. J Fam Pract 1995;40:556–61.
- Rosser WW, McDowell I, Newell C. Use of reminders for preventive procedures in family medicine. Can Med Assoc J 1991;145:807–13.
- 307. Strecher VJ, O'Malley MS, Villagra VG, et al. Can residents be trained to

counsel patients about quitting smoking? Results from a randomized trial. J Gen Intern Med 1991;6:9–17.

- Spencer E, Swanson T, Hueston WJ, Edberg DL. Tools to improve documentation of smoking status. Continuous quality improvement and electronic medical records. Arch Fam Med 1999;8:18–22.
- Allen SS, Bland CJ, Dawson SJ. A mini-workshop to train medical students to use a patient-centered approach to smoking cessation. Am J Prev Med 1990;6:28–33.
- Anonymous. The impact of providing physicians with quit-smoking materials for smoking patients. CA Cancer J Clin 1981;31:75–8.
- 311. Carney PA, Dietrich AJ, Freeman DJ, Mott LA. A standardized-patient assessment of a continuing medical education program to improve physicians' cancer-control clinical skills. Acad Med 1995;70:52–8.
- 312. Chu F, Day R. Smoking recognition by family physicians. J Fam Pract 1981;12:657–60.
- Cockburn J, Ruth D, Silagy C, et al. Randomised trial of three approaches for marketing smoking cessation programmes to Australian general practitioners. Br Med J 1992;304:691–4.
- 314. Duncan C, Stein MJ, Cummings SR. Staff involvement and special follow-up time increase physicians' counseling about smoking cessation: a controlled trial. Am J Public Health 1991;81:899–901.
- Dunkley J. Training midwives to help pregnant women stop smoking. Nurs Times 1997;93:64–6.
- Giovino GA, Cummings KM, Koenigsberg MR, Sciandra RC. An evaluation of a physician training program on patient smoking cessation. Prog Clin Biol Res 1990;339:27–48.
- Hall MN, Pettice YJ, Robinson MD, Alexander M. Teaching smoking cessation to family practice residents: an experiential approach. Fam Med 1996;28:331–6.
- Klein JD, Portilla M, Goldstein A, Leininger L. Training pediatric residents to prevent tobacco use. Pediatrics 1995;96:326–30.
- Leininger LS, Earp JA. The effect of training staff in office-based smoking cessation counseling. Patient Educ Couns 1993;20:17–25.
- McIlvain HE, Susman JL, Manners MA, Davis CM, Gilbert CS. Improving smoking cessation counseling by family practice residents. J Fam Pract 1992;34:745–9.
- 321. Montner P, Bennett G, Brown C. An evaluation of a smoking cessation training program for medical residents in an inner-city hospital. J Natl Med Assoc 1994;86:671–5.
- 322. Ockene JK, Lindsay EA, Hymowitz N, et al. Tobacco control activities of primary-care physicians in the Community Intervention Trial for Smoking Cessation. COMMIT Research Group. Tob Control 1997;6(suppl 2):S49– S56.
- 323. Patterson J, Fried RA, Nagle JP. Impact of a comprehensive health promotion curriculum on physician behavior and attitudes. Am J Prev Med 1989;5:44–9.
- 324. Quirk M, Ockene J, Kristeller J, et al. Training family practice and internal medicine residents to counsel patients who smoke: improvement and retention of counseling skills. Fam Med 1991;23:108–11.
- 325. Roche AM, Eccleston P, Sanson-Fisher R. Teaching smoking cessation skills to senior medical students: a block-randomized controlled trial of four different approaches. Prev Med 1996;25:251–8.
- 326. Rodney WM, Nutter D, Widoff B. Recording patients' consumption of social drugs in a family medicine residency: a longitudinal study. Fam Pract 1985;2:86–90.
- 327. Royce JM, Gorin SS, Edelman B, Rendino-Perrone R, Orlandi MA. Student nurses and smoking cessation. Prog Clin Biol Res 1990;339:49– 71.
- 328. Russell MA, Stapleton JA, Jackson PH, Hajek P, Belcher M. District programme to reduce smoking: effect of clinic supported brief intervention by general practitioners. Br Med J (Clin Res Ed) 1987;295:1240–4.
- Secker-Walker RH, Solomon LJ, Flynn BS, Skelly JM, Mead PB. Reducing smoking during pregnancy and postpartum: physician's advice supported by individual counseling. Prev Med 1998;27:422–30.
- 330. Ward J, Sanson-Fisher R. Does a 3-day workshop for family medicine trainees improve preventive care? A randomized control trial. Prev Med 1996;25:741–7.
- Wood GJ, Cecchini JJ, Nathason N, Hiroshige K. Office-based training in tobacco cessation for dental professionals. J Am Dent Assoc 1997;128: 216–24.
- Dietrich AJ, Barrett J, Levy D, Carney-Gersten P. Impact of an educational program on physician cancer control knowledge and activities. Am J Prev Med 1990;6:346–52.
- 333. Ockene JK, Quirk ME, Goldberg RJ, et al. A residents' training program

for the development of smoking intervention skills. Arch Intern Med 1988;148:1039-45.

- Allen B, Pederson LL, Leonard EH. Effectiveness of physicians-in-training counseling for smoking cessation in African Americans. J Natl Med Assoc 1998;90:597–604.
- 335. Cohen SJ, Stookey GK, Katz BP, Drook CA, Smith DM. Encouraging primary care physicians to help smokers quit. A randomized, controlled trial. Ann Intern Med 1989;110:648–52.
- 336. Cohen SJ, Stookey GK, Katz BP, Drook CA, Christen AG. Helping smokers quit: a randomized controlled trial with private practice dentists. J Am Dent Assoc 1989;118:41–5.
- 337. Conger B, Nelson EC, Dietrich AJ, et al. Effectiveness of physician antismoking advice. Am J Prev Med 1987;3:223-6.
- Cummings SR, Richard RJ, Duncan CL, et al. Training physicians about smoking cessation: a controlled trial in private practice. J Gen Intern Med 1989;4:482–9.
- 339. Cummings SR, Coates TJ, Richard RJ, et al. Training physicians in counseling about smoking cessation. A randomized trial of the "Quit for Life" program. Ann Intern Med 1989;110:640–7.
- 340. Davies BL, Matte-Lewis L, O'Connor AM, Dulberg CS, Drake ER. Evaluation of the "Time to Quit" self-help smoking cessation program. Can J Public Health 1992;83:19–23.
- 341. Gilbert JR, Wilson DM, Singer J, et al. A family physician smoking cessation program: an evaluation of the role of follow-up visits. Am J Prev Med 1992;8:91–5.
- 342. Goldberg DN, Hoffman AM, Farinha MF, et al. Physician delivery of smoking-cessation advice based on the stages-of-change model. Am J Prev Med 1994;10:267–74.
- 343. Hartmann KE, Thorp JMJ, Pahel-Short L, Koch MA. A randomized controlled trial of smoking cessation intervention in pregnancy in an academic clinic. Obstet Gynecol 1996;87:621–6.
- 344. Hovell MF, Slymen DJ, Jones JA, et al. An adolescent tobacco use prevention trial in orthodontic offices. Am J Public Health 1996;86: 1760-6.
- 345. Kosower E, Ernst A, Taub B, Berman N, Andrews J, Seidel J. Tobacco prevention education in a pediatric residency program. Arch Pediatr Adolesc Med 1995;149:430–5.
- 346. Kottke TE, Brekke ML, Solberg LI, Hughes JR. A randomized trial to increase smoking intervention by physicians. Doctors Helping Smokers, Round I. JAMA 1989;261:2101–6.
- 347. Kottke TE, Solberg LI, Brekke ML, Conn SA, Maxwell P, Brekke MJ. A controlled trial to integrate smoking cessation advice into primary care practice: Doctors Helping Smokers, Round III. J Fam Pract 1992;34: 701–8.
- McPhee S, Bird J, Fordham D, Rodnick J. Promoting cancer prevention activities by primary care physicians: results of a randomized, controlled trial. JAMA 1991;266:538–44.
- 349. Morgan GD, Noll EL, Orleans CT, Rimer BK, Amfoh K, Bonney G. Reaching midlife and older smokers: tailored interventions for routine medical care. Prev Med 1996;25:346–54.
- Narce-Valente S, Kligman EW. Increasing physician screening and counseling for passive smoking. J Fam Pract 1992;34:722–8.
- 351. Ockene JK, Kristeller J, Pbert L, et al. The physician-delivered smoking intervention project: can short-term interventions produce long-term effects for a general outpatient population? Health Psychol 1994;13:278– 81.
- 352. Petersen L, Handel J, Kotch J, Podedworny T, Rosen A. Smoking reduction during pregnancy by a program of self-help and clinical support. Obstet Gynecol 1992;79:924–30.
- 353. Richmond R, Mendelsohn C, Kehoe L. Family physicians' utilization of a brief smoking cessation program following reinforcement contact after training: a randomized trial. Prev Med 1998;27:77–83.
- 354. Rigotti NA, Arnsten JH, McKool KM, Wood-Reid KM, Pasternak RC, Singer DE. Efficacy of a smoking cessation program for hospital patients. Arch Intern Med 1997;157:2653–60.
- Solberg LI, Maxwell PL, Kottke TE, Gepner GJ, Brekke ML. A systematic primary care office-based smoking cessation program. J Fam Pract 1990; 30:647–54.
- 356. Stevens VJ, Severson H, Lichtenstein E, Little SJ, Leben J. Making the most of a teachable moment: a smokeless-tobacco cessation intervention in the dental office. Am J Public Health 1995;85:231–5.
- 357. Wall MA, Severson HH, Andrews JA, Lichtenstein E, Zoref L. Pediatric office-based smoking intervention: impact on maternal smoking and relapse. Pediatrics 1995;96:622–8.

- Wilson DM, Taylor DW, Gilbert JR, et al. A randomized trial of a family physician intervention for smoking cessation. JAMA 1988;260:1570–4.
- Windsor RA, Lowe JB, Perkins LL, et al. Health education for pregnant smokers: its behavioral impact and cost benefit. Am J Public Health 1993;83:201–6.
- 360. Leshan LA, Fitzsimmons M, Marbella A, Gottlieb M. Increasing clinical prevention efforts in a family practice residency program through CQI methods. J Quality Improvement 1997;23:391–400.
- 361. Manfredi C, Crittenden KS, Warnecke RB, Engler J, Cho YI, Shaligram C. Evaluation of a motivational smoking cessation intervention for women in public health clinics. Prev Med 1999;28:51–60.
- 362. Sinclair HK, Bond CM, Lennox AS, Silcock J, Windfield AJ, Donnan PT. Training pharmacists and pharmacy assistants in the stage-of-change model of smoking cessation: a randomised controlled trial in Scotland. Tob Control 1998;7:253–61.
- Hollis JF, Lichtenstein E, Vogt TM, Stevens VJ, Biglan A. Nurse-assisted counseling for smokers in primary care. Ann Intern Med 1993;118:521–5.
- 364. Secker-Walker RH, Solomon LJ, Flynn BS, et al. Training obstetric and family practice residents to give smoking cessation advice during prenatal care. Am J Obstet Gynecol 1992;166:1356–63.
- 365. Manfredi C, Crittenden KS, Cho YI, Engler J, Warnecke RB. The effect of a structured smoking cessation program, independent of exposure to existing interventions. Am J Public Health 2000;90:751–6.
- 366. Manfredi C, Crittenden KS, Cho YI, Engler J, Warnecke RB. Minimal smoking cessation interventions in prenatal, family planning, and wellchild public health clinics. Am J Public Health 2000;90:423–7.
- 367. Hebert JR, Kristeller J, Ockene JK, et al. Patient characteristics and the effect of three physician-delivered smoking interventions. Prev Med 1992;21:557–73.
- Kottke TE, Solberg LI, Conn S, et al. A comparison of two methods to recruit physicians to deliver smoking cessation interventions. Arch Intern Med 1990;150:1477–81.
- 369. Lindsay-McIntyre E, Wilson D, Best JA, et al. The impact of a continuing education package for smoking cessation on physicians' clinical behavior and patient smoking. Proceedings of the Annual Conference on Research in Medical Education 1987;26:14–9.
- Little SJ, Stevens VJ, Severson HH, Lichtenstein E. Effective smokeless tobacco intervention for dental hygiene patients. J Dent Hyg 1992;66:185– 90.
- 371. Ockene JK, Kristeller J, Goldberg R, et al. Increasing the efficacy of physician-delivered smoking interventions: a randomized clinical trial. J Gen Intern Med 1991;6:1–8.
- 372. Rosal MC, Ockene JK, Hurley TG, Kalan K, Hebert JR. Effectiveness of nicotine-containing gum in the Physician-Delivered Smoking Intervention Study. Prev Med 1998;27:262–7.
- 373. Cohen SJ, Christen AG, Katz BP, et al. Counseling medical and dental patients about cigarette smoking: the impact of nicotine gum and chart reminders. Am J Public Health 1987;77:313–6.
- 374. Lindsay EA, Wilson D, Best JA, Singer J, Gilbert JR, Taylor DW. A randomized trial of physician training for smoking cessation. Am J Health Promot 1989;3:11–8.
- 375. Windsor RA, Lowe JB, Artz L, Contreras L. Smoking cessation and pregnancy intervention trial: preliminary mid-trial results. Prog Clin Biol Res 1990;339:107–17.
- Hollis JF, Lichtenstein E, Mount K, Vogt TM, Stevens VJ. Nurse-assisted smoking counseling in medical settings: minimizing demands on physicians. Prev Med 1991;20:497–507.
- 377. Lichtenstein E, Hollis J. Patient referral to a smoking cessation program: who follows through? J Fam Pract 1992;34:739–44.
- Whitlock EP, Vogt TM, Hollis JF, Lichtenstein E. Does gender affect response to a brief clinic-based smoking intervention? Am J Med 1997; 13:159–66.
- Ewart CK, Li VC, Coates TJ. Increasing physicians' antismoking influence by applying an inexpensive feedback technique. J Med Educ 1983;58:468– 73.
- Frame P, Kowulich B, Llewellyn A. Improving physician compliance with a health maintenance protocol. J Fam Pract 1984;19:341–4.
- Kern D, Harris W. Use of an outpatient medical record audit to achieve educational objectives. J Gen Intern Med 1990;5:218–24.
- Shank JC, Powell T, Llewelyn J. A five-year demonstration project associated with improvement in physician health maintenance behavior. Fam Med 1989;21:273–8.
- 383. Bonevski B, Sanson-Fisher RW, Campbell E, Carruthers A, Reid AL, Ireland M. Randomized controlled trial of a computer strategy to increase general practitioner preventive care. Prev Med 1999;29:478–86.

- 384. Cox JL, McKenna JP. Nicotine gum: does providing it free in a smoking cessation program alter success rates? J Fam Pract 1990;31:278–80.
- 385. Curry SJ, Grothaus LC, McAfee T, Pabiniak C. Use and cost effectiveness of smoking-cessation services under four insurance plans in a health maintenance organization. N Engl J Med 1998;339:673–9.
- Hughes JR, Wadland WC, Fenwick JW, Lewis J, Bickel WK. Effect of cost on the self-administration and efficacy of nicotine gum: a preliminary study. Prev Med 1991;20:486–96.
- Johnson RE, Hollis JF, Stevens VJ, Woodson GT. Patterns of nicotine gum use in a health maintenance organization. DICP 1991;25:730–5.
- 388. Schauffler H. A randomized controlled trial to assess the impact of first dollar coverage of a comprehensive smoking cessation treatment benefit on smokers in IPA model HMOs. Final report to the Robert Wood Johnson Foundation. 2000.
- 389. Cromwell J, Bartosch WJ, Fiore MC, Hasselblad V, Baker T. Costeffectiveness of the clinical practice recommendations in the AHCPR guideline for smoking cessation. Agency for Health Care Policy and Research. JAMA 1997;278:1759–66.
- Sofian NS, McAfee T, Wilson J, Levan S. Telephone smoking cessation intervention: the Free and Clear Program. HMO Pract 1995;9:144–6.
- 391. Bachman DS. Smoking cessation via telephone counseling & tools for helping your patients quit smoking once and for all. J Ark Med Soc 1997;94:147–8.
- 392. Curry SJ, McBride C, Grothaus LC, Louie D, Wagner EH. A randomized trial of self-help materials, personalized feedback, and telephone counseling with nonvolunteer smokers. J Consult Clin Psychol 1995;63:1005– 14.
- Decker BD, Evans RG. Efficacy of a minimal contact version of a multimodal smoking cessation program. Addict Behav 1989;14:487–91.
- Dubren R. Self-reinforcement by recorded telephone messages to maintain nonsmoking behavior. J Consult Clin Psychol 1977;45:358–60.
- Gebauer C, Kwo CY, Haynes EF, Wewers ME. A nurse-managed smoking cessation intervention during pregnancy. J Obstet Gynecol Neonatal Nurs 1998;27:47–53.
- 396. Glasgow RE, Hollis JF, McRae SG, Lando HA, LaChance P. Providing an integrated program of low intensity tobacco cessation services in a health maintenance organization. Health Educ Res 1991;6:87–9.
- 397. Glasgow RE, Whitlock EP, Eakin EG, Lichtenstein E. A brief smoking cessation intervention for women in low-income planned parenthood clinics. Am J Public Health 2000;90:786–9.
- Johnson JL, Budz B, Mackay M, Miller C. Evaluation of a nurse-delivered smoking cessation intervention for hospitalized patients with cardiac disease. Heart Lung 1999;28:55–64.
- 399. Lando HA, Hellerstedt WL, Pirie PL, McGovern PG. Brief supportive telephone outreach as a recruitment and intervention strategy for smoking cessation. Am J Public Health 1992;82:41–6.
- 400. Lando HA, Pirie PL, Roski J, McGovern PG, Schmid LA. Promoting abstinence among relapsed chronic smokers: the effect of telephone support. Am J Public Health 1996;86:1786–90.
- 401. Lando HA, Rolnick S, Klevan D, Roski J, Cherney L, Lauger G. Telephone support as an adjunct to transdermal nicotine in smoking cessation. Am J Public Health 1997;87:1670–4.
- 402. Lewis SF, Piasecki TM, Fiore MC, Anderson JE, Baker TB. Transdermal nicotine replacement for hospitalized patients: a randomized clinical trial. Prev Med 1998;27:296–303.
- 403. McBride CM, Curry SJ, Lando HA, Pirie PL, Grothaus LC, Nelson JC. Prevention of relapse in women who quit smoking during pregnancy. Am J Public Health 1999;89:706–11.
- 404. McBride CM, Scholes D, Grothaus LC, Curry SJ, Ludman E, Albright J. Evaluation of a minimal self-help smoking cessation intervention following cervical cancer screening. Prev Med 1999;29:133–8.
- 405. Miller N, Smith P, DeBusk RF, Sobel DS, Taylor CB. Smoking cessation in hospitalized patients: results of a randomized trial. Arch Fam Med 1997;157:409–15.
- 406. Orleans CT, Schoenbach VJ, Wagner EH, et al. Self-help quit smoking

interventions: effects of self-help materials, social support instructions, and telephone counseling. J Consult Clin Psychol 1991;59:439-48.

- 407. Orleans CT, Boyd NR, Bingler R, et al. A self-help intervention for African American smokers: tailoring cancer information service counseling for a special population. Prev Med 1998;27(5 Pt 2):S61–S70.
- Ossip-Klein DJ, Giovino GA, Megahed N, et al. Effects of a smoker's hotline: results of a 10-county self-help trial. J Consult Clin Psychol 1991;59:325–32.
- Ossip-Klein DJ, Carosella AM, Krusch DA. Self-help interventions for older smokers. Tob Control 1997;6:188–93.
- Prochaska JO, DiClemente CC, Velicer WF, Rossi JS. Standardized, individualized, interactive, and personalized self-help programs for smoking cessation. Health Psychol 1993;12:399–405.
- Racelis MC, Lombardo K, Verdin J. Impact of telephone reinforcement of risk reduction education on patient compliance. J Vasc Nurs 1998;16:16– 20.
- 412. Sexton M, Hebel JR. A clinical trial of change in maternal smoking and its effect on birth weight. JAMA 1984;251:911–5.
- Simon JA, Solkowitz SN, Carmody TP, Browner WS. Smoking cessation after surgery, a randomized trial. Arch Fam Med 1997;157:1371–6.
- 414. Stevens VJ, Glasgow RE, Hollis JF, Lichtenstein E, Vogt TM. A smokingcessation intervention for hospital patients. Med Care 1993;31:65–72.
- Thompson B, Kinne S, Lewis FM, Woolridge JA. Randomized telephone smoking-intervention trial initially directed at blue-collar workers. J Natl Cancer Inst Monogr 1993;14:105–12.
- 416. Weissfeld JL, Holloway JL. Treatment for cigarette smoking in a Department of Veterans Affairs outpatient clinic. Arch Intern Med 1991;151: 973–7.
- 417. Westman EC, Levin ED, Rose JE. The nicotine patch in smoking cessation. A randomized trial with telephone counseling. Arch Intern Med 1993; 153:1917–23.
- 418. Zhu SH, Stretch V, Balabanis M, Rosbrook B, Sadler G, Pierce JP. Telephone counseling for smoking cessation: effects of single-session and multiple-session interventions. J Consult Clin Psychol 1996;64:202–11.
- 419. Britt J, Curry SJ, McBride C, Grothaus L, Louie D. Implementation and acceptance of outreach telephone counseling for smoking cessation with nonvolunteer smokers. Health Educ Q 1994;21:55–68.
- 420. Glasgow RE, Lando H, Hollis J, McRae SG, La Chance PA. A stop-smoking telephone help line that nobody called. Am J Public Health 1993;83: 252–3.
- 421. Hebel JR, Nowicki P, Sexton M. The effect of antismoking intervention during pregnancy: an assessment of interactions with maternal characteristics. Am J Epidemiol 1985;122:135–48.
- Kinne S, Thompson B, Wooldridge JA. Response to a telephone smoking information line. Am J Health Promot 1991;5:410–3.
- Meenan RT, Stevens VJ, Hornbrook MC, et al. Cost-effectiveness of a hospital-based smoking cessation intervention. Med Care 1998;36:670–8.
- 424. Taylor CB, Miller N, Herman S, et al. A nurse-managed smoking cessation program for hospitalized smokers. Am J Public Health 1996;86:1557–60.
- 425. Vogt TM, Lichtenstein E, Ary D, et al. Integrating tobacco intervention into a health maintenance organization: the TRACC program. Special issue: smoking. Health Educ Res 1989;4:125–35.
- 426. Croghan IT, Offord KP, Evans RW, et al. Cost-effectiveness of treating nicotine dependence: the Mayo Clinic experience. Mayo Clin Proc 1997;72:917–24.
- 427. Ershoff DH, Aaronson NK, Danaher BG, Wasserman FW. Behavioral, health, and cost outcomes of an HMO-based prenatal health education program. Public Health Rep 1983;98:536–47.
- 428. Krumholz HM, Cohen BJ, Tsevat J, Pasternak RC, Weinstein MC. Costeffectiveness of a smoking cessation program after myocardial infarction. J Am Coll Cardiol 1993;22:1697–702.
- Marks JS, Koplan JP, Hogue CJ, Dalmat ME. A cost-benefit/cost-effectiveness analysis of smoking cessation for pregnant women. Am J Prev Med 1990;6:282–9.

# Appendix A Methods

In the Guide to Community Preventive Services: Systematic Reviews and Evidence-Based Recommendations (the Community Guide), evidence is summarized regarding (1) the effectiveness of interventions; (2) the applicability of evidence data (i.e., the extent to which available effectiveness data might apply to other populations and settings); (3) other positive or negative effects of the intervention, including positive or negative health and nonhealth outcomes; (4) economic effect; and (5) barriers to implementation of interventions. The process that was used to systematically review evidence and then translate that evidence into the conclusions made in this review involved the following:

- forming an evidence review and chapter development team;
- developing a conceptual approach to organizing, grouping, and selecting interventions;
- selecting interventions to evaluate;
- searching for and retrieving evidence;
- assessing the quality of and abstracting information from each study;
- assessing the quality of and drawing conclusions about the body of evidence of effectiveness;
- translating the evidence of effectiveness into recommendations;
- considering data regarding applicability, other effects, economic effect, and barriers to implementation; and
- identifying and summarizing research gaps.

This appendix summarizes how these methods were used in developing the reviews of selected interventions to reduce tobacco use and exposure to environmental tobacco smoke (ETS). The *Community Guide*'s methods for systematic reviews and linking evidence to recommendations have been published elsewhere.<sup>1</sup>

The reviews of strategies to reduce tobacco use and ETS exposure were produced by a multidisciplinary team of national and regional experts that represent a variety of perspectives on tobacco prevention and control (see authorship and acknowledgment lists). The chapter development team drafted the conceptual approach to the chapter (see text).

### Selecting Interventions for Evaluation

The intervention reviews included in this review were selected for evaluation by the chapter development team. An initial, comprehensive list of interventions in the areas included in the conceptual approach (i.e., strategies to reduce ETS exposures, strategies to reduce tobacco use initiation, and strategies to increase cessation) was generated and then reviewed. By consensus, the members of the consultation team then established a priority list of interventions to include in the review. Instructions to the consultants were to consider interventions that are widely practiced (whether considered effective or not) and interventions they considered important (even if not widely recognized, evaluated, or implemented).

The priority list that resulted contained 10 intervention categories. Subsequent work resulted in an expansion of some categories to include more than one distinct intervention (e.g., we eventually identified several subtypes of mass media education). Some interventions could be applied to more than one goal and were eventually evaluated for all applicable goals (e.g., increasing the unit price for tobacco products was evaluated both for reducing initiation and for increasing cessation). The initial priority strategies and the expanded list of interventions are presented in Table A-1.

#### **Interventions Not Reviewed**

Time and resource constraints precluded the review of all of the proposed interventions, including some interventions identified within priority strategies, such as the following:

- Patient cessation support conducted by mail (including computer-generated messages)
- Worksite tobacco cessation interventions (such as group cessation meetings)
- Community-wide risk factor screening and counseling
- Community-wide distribution of self-help cessation materials

Some of these interventions were components of multicomponent strategies that were evaluated for this review.

## Search for Evidence

Electronic searches for literature were conducted in Medline, EconLit, and the database of the Office on Smoking and Health (OSH). The OSH database, a focused database of tobacco prevention and control articles, was so complete that we did not conduct searches of additional electronic databases. We also reviewed the references listed in all retrieved articles and consulted with experts on the chapter development team. With very few exceptions (e.g., one final report to the Robert Wood Johnson Foundation), included studies were published in journals. To be included in the review, a study had to

- have a publication date of 1980 to May 2000;
- address at least one area in our conceptual framework (ETS, initiation, cessation);
- be a primary study rather than, for example, a guideline or review;
- take place in an industrialized country or countries;

Table A-1. Priority interventions selected for review

Priority strategy selected for review	Interventions
Increasing the unit price for tobacco products	Increasing the unit price, reducing initiation
	Increasing the unit price, increasing cessation
Health care system-level interventions	Provider reminder $+$ education $\pm$ patient education
	Provider reminder
	Provider education
	Provider feedback
	Patient telephone cessation support (multicomponent)
	Reducing patient out-of-pocket costs
Mass media education	Mass media campaigns, reducing initiation
	Mass media campaigns, increasing cessation
	Mass media cessation series
	Cessation contests
Tobacco industry restrictions	Evaluations in progress <sup>a</sup>
Product use restrictions	Smoking bans and restrictions
Youth access restrictions	Evaluations in progress <sup>a</sup>
School-based education	Evaluations in progress <sup>a</sup>
Site-specific interventions	Smoking bans and restrictions are applicable
-	Other strategies were not evaluated in this review <sup>b</sup>
Community education	Education to reduce ETS exposures in the home
	Other strategies were not evaluated in this review <sup>b</sup>
Personal and home education	Not evaluated in this review <sup>b</sup>

<sup>a</sup>Evaluations of these interventions will be published separately but included in the full chapter.

<sup>b</sup>See the discussion.

ETS indicates environmental tobacco smoke.

- be written in English;
- meet the evidence review and the *Community Guide* chapter development team's definition of the interventions;
- provide information on one or more outcomes related to the analytic frameworks; and
- compare a group of people who had been exposed to the intervention with a group of people who had not been exposed or who had been less exposed. (The comparisons could be concurrent or in the same group over a period of time.)

Our initial database searches were conducted in January 1998. A second database search was conducted in August 1999. Any study added after August 1999 was referred by members of the chapter development team or identified in the reference lists of retrieved articles.

#### Abstraction and Evaluation of Studies

Each study that met the inclusion criteria was read by two reviewers, who used a standardized abstraction form to record information from the study. Any disagreements between the reviewers were reconciled by consensus among the development team members. In addition, to ensure a consistent application of assessments of study design suitability and limitations in execution quality within the body of evidence for each intervention, every evaluated study was presented and discussed in meetings of the chapter development team.

### Assessing the Suitability of Study Design

Design suitability was assessed for every identified study (Table A-2). Our study design classifications, chosen to assure consistency in the review process, sometimes differ from the classification or nomenclature used in the original studies. Non-comparative studies were excluded from further evaluation. With two exceptions, studies with least-suitable designs were also excluded from further evaluations. These two exceptions occurred (1) in our assessment of smoking bans and restrictions in which before–after studies that used environmental measurements of ETS were included in the body of evidence and (2) in our assessment of the effectiveness of increasing the unit price for tobacco products in which national or regional cross-sectional and before–after studies that compared tobacco use

Table A-2. Suita	bility of study design for assessing effectiveness in the Guide to Community Preventive Services
Suitability	Attributes
Greatest Moderate Least	Concurrent comparison groups <i>and</i> prospective measurement of exposure and outcome All retrospective designs <i>or</i> multiple before or after measurements but no concurrent comparison group Single before and after measurements and no concurrent comparison group <i>or</i> exposure and outcome measured in a single group at the same point in time

**Table A-3.** Intervention strategies and outcomes of interest

Strategy	Outcomes of Interest
Reduce exposure to ETS	Self-reported exposure to ETS
1 I	Environmental measurements of ETS components
	Self-reported tobacco use behaviors
	Other outcomes (e.g., knowledge or attitudes) if available and relevant
Reduce tobacco use initiation	Self-reported tobacco use behaviors (e.g., use, quantity consumed)
	Other outcomes (e.g., knowledge or attitudes) if available and relevant
Increase tobacco use cessation	Self-reported tobacco use behaviors (i.e., cessation, use)
	Population measurements of tobacco product consumption (e.g., state tax-paid sales of cigarettes, usually calculated as cigarette packs per capita)
	Other outcomes (e.g., knowledge or attitudes) if available and relevant
Health care system cessation interventions	Measurements of provider identification of patient smoking status (chart documented, patient self-reported receipt)
	Measurements of provider delivery of advice to quit to tobacco-using patients (chart documented, patient self-reported receipt)
	Measurements of patient use of cessation therapies (such as nicotine replacement)

ETS indicates environmental tobacco smoke.

prevalence and price by jurisdiction were included in the body of evidence.

# Assessing the Quality and Summarizing the Body of Evidence of Effectiveness

Quality of study execution was systematically assessed following the published *Community Guide* methods and abstraction form.<sup>1,2</sup> The abstraction form organizes potential limitations in execution into the following eight categories:

- definition and selection of study and comparison population(s);
- definition and measurement of exposure and intervention;
- assessment of outcomes;
- follow-up and completion rates;
- bias;
- data analysis;
- confounding; and
- miscellaneous criteria (e.g., lack of statistical power).

Execution of each study was characterized as good, fair, or limited, based on the total number of categories with limitations. Good studies had none or one assessed limitation; fair studies, two to four; and limited studies, five or more. Studies with limited execution were excluded from analysis.

We abstracted information from the studies regarding the outcomes of interest specific to the intervention under evaluation. Within each strategy, however, the outcomes of interest were similar in most cases (Table A-3).

Unless otherwise noted, we represented results of each study as point estimates for the change in the tobacco use behavior (or provider behavior) attributable to the interventions. We then calculated percentage-point changes (absolute percentage change) and baselines by using the following formulas: • For studies with before and after measurements and concurrent comparison groups:

(Ipost – Ipre) – (Cpost – Cpre); baseline = Ipre, where:

Ipost = last reported tobacco behavior or status in the intervention group after the intervention;

Ipre = reported tobacco behavior or status in the intervention group immediately before the intervention;

Cpost = last reported tobacco behavior or status in the comparison group after the intervention;

Cpre = reported tobacco behavior or status in the comparison group immediately before the intervention.

• For studies with post measurements only and concurrent comparison groups (common in cessation studies performed on recruited tobacco users):

Ipost – Cpost; baseline = Cpost

• For studies with before and after measurements but no concurrent comparison:

When effect measures reported by the authors could not be converted into percentage-point changes (e.g., adjusted odds ratios for tobacco use cessation), the reported findings were described in the text. We represented data on the effect of smoking bans and restrictions on ETS exposure as relative percentage changes (Ipost – Ipre/Ipre \* 100). For the interventions that were multicomponent mass media campaigns, a subset of studies reported changes in terms of cigarette packs per capita per month or per year. We converted those differences into relative percentage changes (Ipost – Ipre) – (Cpost – Cpre)/Ipre \* 100 to facilitate comparisons. As noted in the main text, effects of interventions to increase the unit price for tobacco products were expressed as price elasticity of demand measures.

We often had to select among several possible effect measures for inclusion in our summary measures of effectiveness. When available, we used measures adjusted for potential confounders in multivariate analysis in preference to crude effect measures. In studies of tobacco use cessation, where possible, we selected effect measures of verified rather than self-reported cessation, and continuous cessation (duration usually of 3 or more months) over cessation of less than 3 months' duration. No studies were excluded from evaluation strictly on the basis of an insufficient follow-up period. In one study, cessation duration of 1 week was recorded instead as a measure of cessation attempts.

To summarize the findings regarding the effectiveness of an intervention across the studies in a body of evidence, we displayed results of individual studies in tables and figures and reported median and range of effect measures. We summarized the strength of the body of evidence based on numbers of available studies, strength of their design and execution, and size and consistency of reported effects as described in detail elsewhere.<sup>1</sup>

Several assumptions were made in the assessment of the evidence of effectiveness.

- Changes in prevalence of tobacco use among populations of adolescents represent both changes in tobacco use initiation and any changes in adolescent cessation. In our review, changes in prevalence of tobacco use in adolescents were attributed to changes in initiation.
- Changes in population consumption of tobacco products (as measured in tax-paid sales of cigarettes) include changes in tobacco use cessation. Population changes represent the combined effect of changes in cessation, changes in initiation, and changes in consumption by continuing tobacco users. In our review, changes in population consumption were attributed to changes in cessation. Because the effect of new users on population tobacco consumption is significantly smaller, we did not consider changes in population consumption of tobacco products as evidence of effectiveness in reducing tobacco use initiation.

### **Other Effects**

The *Community Guide* reviews of interventions to reduce tobacco use and ETS exposure routinely sought information on other effects (i.e., positive and negative health or nonhealth "side effects"). We sought evidence of potential harms of these population-based interventions if they were mentioned in the effectiveness literature or thought to be of importance by the chapter development team. In almost all cases, additional outcomes were not specifically addressed in the reports that we reviewed.

One exception deserves mention here. We evaluated the evidence of effectiveness of smoking bans and restrictions on tobacco use behaviors, such as daily consumption, cessation attempts, and successful cessation. Although several studies demonstrated an effect of smoking bans on increasing tobacco use cessation, other studies did not observe an effect. In addition, recent studies that measured an effect in analyses of cross-sectional survey data did not meet our studydesign criteria for evaluation of effectiveness. For now, the potential effects on consumption and cessation are presented as an additional positive benefit of smoking bans and restrictions. Additional evidence of effectiveness from longitudinal studies could eventually result in a determination that smoking bans increase cessation in addition to reducing exposure to ETS.

### **Economic Evaluations**

Methods for the economic evaluations in the *Community Guide* have been previously published.<sup>3</sup> Reviews of economic evaluation studies were performed if the intervention was found to be effective. To be included in the reviews, a study had to

- evaluate interventions found to be effective in the systematic reviews;
- use cost, cost-effectiveness, cost-benefit, or cost-utility analysis;
- provide sufficient detail to enable use and adjustment of results;
- itemize costs or refer to a source of cost data;
- be a primary study rather than a guideline or review;
- be conducted in one or more Established Market Economies<sup>a</sup>;
- have a publication date of 1976 to 1999; and
- be written in English.

<sup>&</sup>lt;sup>a</sup>Established Market Economies as defined by the World Bank include Andorra, Australia, Austria, Belgium, Bermuda, Canada, Channel Islands, Denmark, Faeroe Islands, Finland, France, Former Federal Republic of Germany, Germany, Gibraltar, Greece, Green land, Holy See, Iceland, Ireland, Isle of Man, Italy, Japan, Liechtenstein, Luxembourg, Monaco, The Netherlands, New Zealand, Norway, Portugal, San Marino, Spain, St. Pierre and Miquelon, Sweden, Switzerland, the United Kingdom, and the United States.

Of 50 studies screened, 11 were included in the body of evidence. Of the 39 studies excluded, 13 looked at clinical interventions, 8 looked at interventions with insufficient evidence of effectiveness, 6 looked at other community interventions not covered within the scope of this review, and 12 failed other inclusion criteria. The 11 included studies did not conduct true costeffectiveness analyses, because they included only program costs but not costs of illness averted (and, thus, overstated the net costs of the intervention). Because of this limitation, and regardless of the titles given by the authors, these studies were reclassified as cost analysis and, therefore, a cost per unit outcome ratio was calculated. A standardized abstraction form (available at www.thecommunityguide.org, on the tab for The Guide, select Methods, then select Economic Abstraction form) was used for abstracting and adjusting data to meet the reference case suggested by the Panel on Cost-Effectiveness in Health and Medicine.<sup>4</sup> Costs were adjusted to 1997 U.S. dollars. An example of the summary table of results is available at the website (www.thecommunityguide.org).

# Summarizing Barriers to Implementation of Interventions

Information regarding barriers to implementation of the interventions was abstracted from reviewed studies, evaluated on the suggestion of the chapter development team, or both. In some cases, additional information was obtained. For several reviews, we included references to more detailed descriptions. Information on barriers did not affect recommendations of the TFCPS.

## **Summarizing Research Gaps**

Systematic reviews in the *Community Guide* identify existing information on which to base public health conclusions. An important additional benefit of these reviews is identification of areas where information is lacking or of poor quality. To develop these sections, we used the following process:

- We identified remaining research questions for each intervention evaluated.
- In cases of interventions for which evidence of effectiveness was sufficient or strong, we summarized remaining questions regarding effectiveness, applicability, other effects, economic consequences, and barriers.

- In cases of interventions for which evidence of effectiveness was insufficient, we summarized remaining questions regarding effectiveness and other effects. We summarized applicability issues only if they affected the assessment of effectiveness. We decided that it would be premature to identify research gaps in barriers or economic evaluations before effectiveness was demonstrated.
- For each category of evidence, we identified issues that had emerged from the review, based on the informed judgment of the intervention review team. Several factors influenced that judgment. In general,
  - If no information or inadequate information existed to draw a conclusion regarding effectiveness, applicability, other effects, or economic evaluations, we listed these as evidence gaps.
  - When a conclusion was drawn regarding evidence, we applied team judgment to decide if additional issues remained.

In terms of effectiveness,

• If effectiveness was demonstrated by using some but not all outcomes, we did not necessarily list all other possible outcomes as evidence gaps.

In terms of applicability,

• If the available evidence was thought to generalize, we did not necessarily identify as evidence gaps all subpopulations or settings where studies had not been done.

And in terms of methods,

• Within each body of evidence, the intervention review team considered whether overriding methodologic issues existed.

### References

- Briss PA, Zaza S, Pappaioanou M, et al. Developing an evidence-based Guide to Community Preventive Services—Methods. Am J Prev Med 2000;18(suppl 1S):35–43.
- Zaza S, Wright-de Aguero LK, Briss PA, et al. Data collection instrument and procedures for systematic reviews in the Guide to Community Preventive Services. Am J Prev Med 2000;18(suppl 1S):44–74.
- Carande-Kulis VG, Maciosek MV, Briss PA, et al. Methods for systematic reviews of economic evaluations for the Guide to Community Preventive Services. Am J Prev Med 2000;18(suppl 1S):75–91.
- 4. Gold MR, Siegel JE, Russell LB, Weinstein MC. Cost-effectiveness in health and medicine. New York: Oxford University Press, 1996.

Appendix B

Author & year (study period)	Intervention and	Study		Results	5 · ·		
Design suitability: design Quality of execution (# of Limitations) Evaluation setting		description Sample size	Effect measure	Reported baseline	Reported effect	Value used in summary	Follow -up time
Becker 1989b <sup>1</sup> (1987) Least: Before-After Good (1) Hospital	Location: USA; Baltimore, MD Components: Smoking ban implemented in the Medical Center + employee education Comparison: Before-After	n=9 randomly selected locations within the Medical Center (several locations were tested; results here for lounge areas)	<ol> <li>Average nicotine vapor concentrations in tested lounge areas (7 day collections μg/m<sup>3</sup>)</li> </ol>	13.01	0.48	-12.53 μg/m³ p=0.03 (-96%)	6 mo
Borland 1992 <sup>2</sup> (1990) Least: Cross-sectional Survey Good (1) Workplace	Location: USA, California Components: Workplace smoking policies (smoke-free; work area ban only; other; none) Done) Comparison: Worksites without smoking policies/restrictions	Employed, non- smoking, adult respondents to the 1990 California Tobacco Survey n=7002 (analysis)	<ol> <li>Self-reported work area ETS exposure Note: Logistic regression analysis for nonsmokers' work area exposure to ETS</li> </ol>	51.4% (no policy)	9.3%(smoke-free) 23.2%(work area ban only) Smoke-free vs Area ban only	-42.1 pct pt(-82%) Adj OR =8.46 95%CI(5.51,12.9) -28.2 pct pt(-55%) -13.9 pct pt(-60%) Adj OR =2.81 95%CI(1.92, 4.12)	NA NA
Broder 1993b <sup>3</sup> (1989-1990) Least: Before-After Good (1) Workplace (public sector)	Location: Canada; Toronto Components: Workplace smoking ban Comparison: Before-After	Study buildings n=3, 8-12 sampled worksite sectors of each floor	<ol> <li>Mean measurements of environmental air samples (units differ) Volatiles (V) Carbon dioxide(CD) Carbon monoxide(CM) Particulates (Pa)</li> </ol>	V=1.6 CD=491 CM=0.003 Pa=0.023	V=0.9 CD=481 CM=0.004 Pa=0.014	-0.7 (-44%) p=0.0007 -10 (-2%) p=0.03 +0.001(+33%) NS -0.009 (-39%) NS	12 mo
Brownson 1995 <sup>4</sup> (1992-1993) Moderate: Time Series Fair (2) Workplace; Community	Location: USA, Missouri Components: Smoking restrictions and community education Comparison: Before-After	BRFSS sample n=6052 (resp rate 73%) Adult, employed, never or former smokers n=(not reported)	<ol> <li>Self-reporting exposure to environmental tobacco smoke in the workplace</li> </ol>	44.2 % (± 2.6)	Post 1: 33.2 % (± 6.3) Post 2: 34.7 % (± 4.1)	-11 pct pt (-24.9%) p=0.01 -9.5 pct pt (-21.5%) p<0.001	1-4 mo 5-16 mo
					Api	Appendix B-1 Continued	

	ised Follow nary -up time	1 pts 4 mo p=0.13	ot (94%) 6 mo	(-27%) 1 year -21%) (-48%) (-47%)	1Det pt2 yearsp<0.05)4 pct pt1 year4 pct pt1 yearp<0.05)1 yearsant2 yearsNS1 yearNS1 year
	Value used in summary	overall +2.1 pts (+3.9%) p=0.13	+38.8pct pt (94%)	-8 μg/m <sup>3</sup> (-27%) p<0.001 -6 μg/m <sup>3</sup> (-21%) p<0.05 -17 μg/m <sup>3</sup> (-48%) p<0.01 -22 μg/m <sup>3</sup> (-47%) p<0.001	
	Reported effect	I=49.3 C=45.1	80.1% (p<0.001)	22 µg/m³ 22 µg/m³ 18 µg/m³ 25 µg/m³	1985: obs 10%           exp 20%           1986: obs 18%           exp 42%           NR           NR           1985: obs 22%           exp 19%           1986: obs 20%           exp 22%           exp 22%
Results	Reported baseline	I=53.3 C=51.2	41.3%	1)30 µg/m³ 2)28 µg/m³ 3)35 µg/m³ 4)47 µg/m³	<ul> <li>1985 : observed 31%</li> <li>expected 30%</li> <li>1986: observed 53%</li> <li>expected 43%</li> <li>NR</li> <li>I985: obs 23.5%</li> <li>exp 23%</li> <li>1986 obs 19%</li> <li>exp 22%</li> </ul>
	Effect measure	<ol> <li>Scale response of self-reporting exposure to environmental tobacco smoke on campus ("Never"=0; "Very often"=100)</li> </ol>	<ol> <li>Self-reported exposure to coworkers' smoke ("never bothered by")</li> </ol>	<ol> <li>Mean respirable suspended particulate levels (μg/m<sup>3</sup>) at each location;</li> <li>(By location)</li> <li>A-7th floor,</li> <li>A-9th floor</li> <li>A-9th floor</li> <li>B-15th floor</li> </ol>	<ol> <li>Self-reported presence of smoke in the workplace: Overall = (Obs post-Obs pre) - (Exp pre-Exp post)</li> </ol>
Study	population description Sample size	Probability sample of University students, faculty, and staff, n=2908 eligible Baseline n= 2237 (77%) I=833 C=1023 C=1023 Am f/u (cohort) n=1856 (64%)	Survey sample of employees Pre: n=2158 82.2% resp rate Post 6m: n=2205 52.7% resp rate	Workplace locations n=12	Employees n=13,736 overall; 1985 facilities ban n=5590 (resp rate 70%) 1986 facilities ban n=8146 (resp rate 70%)
Intervention and	comparison elements	Location: Switzerland; Geneva Components: University smoke free program: Smoking restrictions + smoking cessation services Comparison: Participants less exposed to smoking restrictions	Location: USA; Texas, Components: Worksite smoking restriction (Texas Dept of Human Services) Comparison: Before-After	Location: Canada, Ontario Components: Workplace smoking restrictions Comparison: Before-After	Location: USA, Oregon Components: Worksite smoking ban (some facilities in 1985 and the rest in 1986) Comparison: Before-After (including a comparison with expected outcomes based on projected trends 1976-1984)
Author & year (study period)	Design suitability: design Quality of execution (# of Limitations) Evaluation setting	Etter 1999 <sup>5</sup> (1995-1996) Greatest: Other design with a concurrent comparison group Fair (4) School; Workplace (University of Geneva)	Gottlieb 1990 <sup>6</sup> (1987-1988) Moderate: Time Series Fair (3) Workplace	Millar 1988b <sup>7</sup> (1986-1987) Least: Before-After Good (1) Workplace	Mullooly 1990 <sup>a</sup> (1985-1987) Moderate: Time Series Fair (2) Workplace; HMO

Author & year (ctudy neriod)	Intervention and	Study		Results			
Design suitability design Quality of execution (# of 1 imitatione)	comparison elements	population description	Effect measure Follow	Reported	Reported	Value used	
Evaluation setting		Sample size		baseline	effect	in summary 1	-up time
Patten 1995a <sup>9</sup> (1990-1993) Moderate: Time Series Fair (3)	Location: USA, California Components: Smoke-free workplace	Nonsmoking, adult indoor workers responding to the California Tobacco Surveys of 1990.	<ol> <li>% nonsmokers self-reported exposure to environmental tobacco smoke in the work area by workplace smoking policy</li> </ol>	1993 67.5 (±7.3)% No work area ban	1993 11.2 (±2.1)% Smoke-free worksite	-56.3 pct pt (-83%) Adj OR=15.09	3 years
Workplaces (statewide)	Comparison: Lesser or no work area restrictions; Work area ban only (restriction)			41.1(±6.8)% Work area ban		95%CI (9.8,23.2) Smoke-free vs work area ban (restriction)	
						-29.9 pct pt (-73%) NR	
Stilman 1990b <sup>10</sup> (1988)	Location: USA; Baltimore, MD	7-day nicotine vapor measures	1) Av. 7-day nicotine vapor concentrations ( $\mu q/m^3$ ) in sampled locations				8 mo
Least: Before-After	Components: Medical center smoking ban: Smoking	(environmental sampling)	Cafeteria	7.06 µg/m³	0.22 µg/m³	-6.84 μg/m <sup>3</sup>	
Hospital	cessation program offered to employees	Randomly selected locations within	Waiting area	3.88 µg/m³	0.28 µg/m³	-3.6 µg/m <sup>3</sup>	
		the Medical Center;	Staff lounges	2.43 µg/m³	0.12 µg/m <sup>3</sup>	-93%) p=0.0003 -2.31 µg/m <sup>3</sup>	
	Comparison: Before-After	cafeterias n=2 of 3	Restrooms	17.71 µg/m³	10.0 µg/m <sup>3</sup>	р=0. П <sup>3</sup>	
			Corridors/elevators	2.28 µg/m <sup>3</sup>	0.20 µg/m³	N (144%) -2.08 بیع/m <sup>3</sup> 2.01 مـــــــ (102	
BRFSS indicates Behavioral Risk Factor St	k Factor Surveillance System; C	C, comparison group	BRFSS indicates Behavioral Risk Factor Surveillance System; C, comparison group; CI, confidence interval; Exp, expected; f/u, follow-up; I, intervention group; NS, not significant; Obs, observed;	f/u, follow-up; I, intervent	tion group; NS, n	tot significant; Obs, c	observed

r Ago Ago Appendix B-1 References ŝ

Becker DM, Conner HF, Waranch HR, et al. The impact of a total ban on smoking in the Johns Hopkins Children's Center. JAMA 1989:262:799–802.

- Borland R, Pierce JP, Burns DM, Gilpin E, Johnson M, Bal D. Protection from environmental tobacco smoke in California: the case for a smoke-free workplace. JAMA 1992;268:749–52.
- Broder I, Pilger C, Corey P. Environment and well-being before and following smoking ban in office building. Can J Public Health 1993;84:254–8. -i ci ci 4i
- Brownson RG, Davis J, Jackson-Thompson J, Wilkerson J. Environmental tobacco smoke awareness and exposure: impact of a statewide clean indoor air law and the report of the US Environmental Protection Agency. Tob Control 1995;4:132-8.
  - Etter J, Ronchi A, Perneger TV. Short-term impact of a university based smoke free campaign. J Epidemiol Community Health 1999;53:710-5.
- Gottlieb NH, Eriksen MP, Lovato CY, Weinstein RP, Green LW. Impact of a restrictive work site smoking policy on smoking behavior, attitudes, and norms. J Occup Med 1990;32:16–23.
  - Mullooly JP, Schuman KL, Stevens VJ, Glasgow RE, Vogt TM. Smoking behavior and attitudes of employees of a large HMO before and after a work site ban on cigarette smoking. Public Health Millar WJ. Evaluation of the impact of smoking restrictions in a government work setting. Can J Public Health 1988;79:379–82.
    - Rep 1990;105:623-8.
- Stillman FA, Becker DM, Swank RT, et al. Ending smoking at the Johns Höpkins Medical Institutions. An evaluation of smoking prevalence and indoor air pollution. JAMA 1990;264:1565-9. Patten CA, Pierce JP, Cavin SW, Berry C, Kaplan R. Progress in protecting non-smokers from environmental tobacco smoke in California workplaces. Tob Control 1995;4:139-44. . . . .

60 American Journal of Preventive Medicine, Volume 20, Number 2S Appendix B-2: Studies Measuring the Effect of Smoking Bans and Restrictions on Tobacco Use Behaviors

Autnor & year (study period)	Intervention and comparison elements	Study population		Results			
Design suitability: design Quality of execution (# of Limitations) Evaluation setting		description Sample size	Effect measure	Reported baseline	Reported effect	Value used in summary	Follow -up time
Biener 1989 <sup>1</sup>	Location: USA, Rhode Island	Hospital	ed consum	Int 8.4 <u>+</u> 2.5	Int 4.5 <u>+</u> 1.4		
(1985-1986)		Employees	(cigs/day): <sup>a</sup> At work	Comp 7.6±2.6	Comp 6.9±2.0	Work: -3.2 cigs/dy	12 mo
Greatest: Other design with a	its: Hospital smoking	Int:	At home	Int 12.8 <u>+</u> 2.5	Int 10.6 <u>+</u> 3.1	Home:+1.9cigs/dy	
concurrent comparison group		Pre: n= 82		Comp 13.3 <u>+</u> 4.1	Comp 9.2±2.6	Overall:-1.3cigs/dy	
Fair (2) Hosnital	Comparison: Hospital with	Post: n=110 Comn:			1-+ 1		
	fewer smoking restrictions	Pre: n=83	in the 6 months prior to interview <sup>b</sup>	Lint 4% Comp 30%	um u% Comp 19%	+7 nct nt NS	12 mo
		Post: n=104			2		2
			3) Self-reported smoking prevalence <sup>c</sup>		Int 20.0%		
				Comp 27.7%	Comp 25.0%	-11.4 pct pt	12 mo
Bricham 1004 <sup>2</sup>	I ocation: I ISA: Baltimora MD	Dacruitad emoking	1) Calf-remorted constituention during	Intor: 7 E7(   1 7) ciac/chift	1. 2 64 (A 0) c/c	2 44 ciac/chi <del>0</del>	A tube
(1989)		employees	working hours: cigs/shift (SD) <sup>a</sup>	Comp:10.02( $\pm 2.9$ )	C: 9.53 (4.8) c/s	F(1,65)=15.9	2VM F
Greatest: Group non-	Components: Hospital smoking	n=92		cigs/shift		p<0.0001	
randomized trial	ban	n=67 (73%)					
rair (4)		completed	2) Self-reported cessation		0%0	U pct pt (0%) NS	4 wks
Hospital	Comparison: Hospitals without smoking restrictions	Int=34 Comp=33		0%0			
Etter 1999 <sup>3</sup>	Location: Switzerland; Geneva	Probability sample	1) Self-reported consumption (cigs/day) by	I=11.4 cigs/day	I=11.7 cigs/day	overall -0.3 cigs/dy	4 mo
(1995-1996) Crostoct: Othor docion with a	Components: University smoke	or or inversity students, faculty,	SHOKES	C=11.4 Ugs/udy	C=12.0 clubs/udy	cc.u=q (%a.z-)	
concurrent comparison group	free program: Smoking	and staff, n=2908 elinible	2) Self-reported smoking cessation	I=2.0%	I=3.8%	overall +1.8 pct pt	4 mo
Fair (4)		Baseline	attempts in the last 4 months <sup>p</sup>	0%C.E=)	C=3.5%	(+90%) p=0.048	
School; Workplace (University of Geneva)	Comparison: Participants less	n= 2237 (77%)	3) Self-reported current smoker status <sup>d</sup>	I=24.8%	I=25.1%	overall +0.8 pct pt	7
	exposed to smoking restrictions	I=833 C-1023			C=26.7%	(+3.2%) p=0.47	2 = r
		4m f/u (cohort)					
		n=1856 (64%)					
					Ap	Appendix B-2 Continued	

Author & year	Intervention and	Study		Results			
(study period) Design suitability: design Quality of execution (# of Limitations) Evaluation setting	comparison elements	population description Sample size	Effect measure	Reported baseline	Reported effect	Value used in summary	Follow -up time
Gottlieb 1990 <sup>4</sup> (1987-1988) Moderate: Time Series Fair (3) Workplace	Location: USA; Texas Components: Worksite smoking restriction (Texas Dept of Human Services)	Survey sample of employees Pre: n=2158 82.2% resp rate Post 6m: n=2205	<ol> <li>Self-reported cigarette consumption of 25+ cigarettes/day<sup>a</sup></li> <li>2) Self-reported smoking cessation attempts by current smokers in the last 6 months<sup>b</sup></li> </ol>	19.4% 30.7% 22.9 %	16.7% (p<0.001) 30.0% NS 19.5%	-2.7 pct pt (-14%) -0.7pct pt (-2.3%) -3.4 pct pt (-15%)	6 mo 6 mo
	Comparison: Before-After	52.7% resp rate	ט) ספורו בלוסו רבת בתו ובוור או וסעבו		NS		н. 1
Jeffery 1994 <sup>5</sup> (1987-1990) Greatest: Prospective Cohort Fair (4) Workplace	Location: USA; Minneapolis-St. Paul Components: Worksite smoking restrictions (Companies that implemented restrictions in the study period)	Recruited companies (n=32) Random samples of employees (n=200 at each company)	an self- tes (cigs/day) <sup>a</sup> tes self- ) in the last 3	I=20.6 C=20.4 I=26.6% C=25.8%	I=18.3 C=20.2 I=21.3% C=21.4%	-2.1 cigs/day (-11.5%) (p=0.01) -0.9 pct pt (-4%) (p=0.91)	2 years 2 years
	Comparison: No worksite smoking restrictions (companies without restrictions at baseline and at f/u )		3) Mean smoking prevelance (self-reported) <sup>c</sup>	I=26.1% C=26.1%	I=23.9% C=23.5%	+0.4 pct pt (+1.5%) (p=0.97)	2 years
Longo 1996 <sup>6</sup> (1994) Greatest: Other design with a concurrent comparison group Fair (4)	Location: USA; Communities in 21 states Components: Mandated hospital smoking ban	Communities containing a study hospital, n=26 Random survey samples of emploved adult	<ol> <li>Self-reported average daily cigarette consumption <sup>a</sup></li> <li>1 year post-ban quit ratio <sup>d</sup> quit ratio = <u>#former smokers</u></li> </ol>	NR 0.038 95%CI (0.025, 0.052)	-1.1 cigs/day p=0.01 0.066 95%CI	-1.1 cigs/day (NA) Adjusted relative risk 1.7 (1.2, 2.4)	1 year 1 year
Hospitals; Workplace	Comparison: Worksites in the community without a smoke- free policy	current+former smokers (response rate) Inter: 1469 (84%) Comp: 920 (64%)	#current + #former		(0.05, 0.082)		
Mullooly 1990 <sup>7</sup> (1985-1987) Moderate: Time Series Fair (2) Workplace; HMO	Location: USA, Oregon Components: Worksite smoking ban (some facilities in 1985 and the rest in 1986)	Employees n=13,736 overall; 1985 facilities ban n=5590 (resp rate 70%)	<ol> <li>Self-reported total daily consumption of cigarettes (cigs/day)<sup>a</sup></li> <li>% self-reporting current smoker status (prevalence)<sup>c</sup></li> </ol>	NR 1985: obs 23.5% exn 23%	NR 1985: obs 22% exn 19%	No significant change observed Overall +2.5 pct pt (+10.6%) NS	1 and 2 years 2 years
	Comparison: Before-After (including a comparison with expected outcomes based on projected trends 1976-1984)	1986 facilities ban n=8146 (resp rate 70%)		1986 obs 19% exp 22%	1986: obs 20% exp 22%	Overall +1 pct pt (+5.2%) NS	1 year
					Apper	Appendix B-2 Continued	

Author & year (study period)	Intervention and	Study		Results			
Design suitability: design Quality of execution (# of Limitations) Evaluation setting		description Sample size	Effect measure	Reported baseline	Reported effect	Value used in summary	Follow -up time
Patten 1995b <sup>8</sup> (1990-1992) Greatest: Other design with a concurrent comparison Fair (4) Workplaces (statewide)	Location: USA, California Components: Workplace smoking policy (smoke-free) Comparisons: Workplace smoking policy not smoke-free	Respondents to the California Tobacco Survey, analysis on a subset n=1844 indoor workers employed in 1990 and 1992	<ol> <li>Self-reported mean cigarette consumption (cigs/day) by smokers (quitters = 0 cigs)<sup>a</sup></li> </ol>	Int 14.51 cigs/day Comp 14.86 cigs/day	13.11 cigs/day 14.41 cigs/day	-1.41 (±2.16) c/dy NS -0.45 (±1.42) c/dy NS Overall difference -0.96 cigs/day (-6.6%) NR (NS)	2 years
	Workplace policy changes 1990+1992 <u>Group 1990 1992</u>	Intervention n=157 smokers at baseline (1990)	2) % Self-reporting smoking cessation at 1992 interview (95% CI) <sup>d</sup>	Comparison: 9.2 ( <u>+</u> 4.9)%	Int: 18.8( <u>+</u> 8.8)%	+9.6 pct pt (+104%) NS	2 years
		Comparison n=217 smokers at	<ol> <li>Self-reporting smoking relapse at 1992 interview (95% CI)</li> </ol>	Comparison: 3.5 ( <u>+</u> 3.3)%	Int: 3.3 ( <u>+</u> 4.0)%	-0.2 pct pt NS	2 years
з.	Note: 2 additional study groups not reported here	baseline (1990)	<ol> <li>Self-reported smoking prevalence, 1990 and 1992<sup>c</sup></li> </ol>	Int: 20.3% Comp: 26.7%	Int: 19.1% Comp: 26.7%	-1.4 pct pt (-6.9%) NS	2 years
Stave 1991 <sup>9</sup> (1988-1989) Greatest: Other design with a concurrent comparison group Fair (4)	Location: USA; North Carolina; Duke University Medical Center Components: Medical Center smoking ban	Random samples of employees, Medical center n=400; University	<ol> <li>Self-reported cigarette consumption (cigarettes/day) I=inter; C=Comp<sup>a</sup></li> </ol>	I=18.7 (±13.9) cigs/day C=18.7 (±12.2) cigs/day (retrospective)	I=14.2 (±8.0) C=18.5 (±10.6)	Overall: -4.3 cigs/day (-23%) (p<0.03)	15 mo
Workplace; Hospital clinics	Comparison: University employees not subject to the	n=400; (resp rate 91.2%)	<ol> <li>2) % self-reported smoking cessation attempts at 15m f/u<sup>b</sup></li> </ol>	45.8%	50%	+4.2 pct points (+9.2%) NR	15 mo
	Medical Center smoking ban		3) % smoking cessation (validated) at 15m f/u <sup>d</sup>	2.9% (v)	10.8% (v)	+7.9 (v) pct pt (+272%) p<0.03	15 mo
			4) % self-reported smoking cessation at 15m f/u <sup>d</sup>	6.9%	22.5%	+15.6 pct pt (+226%) p<0.01	15 mo

C or Comp indicates comparison group; c/s, cigarettes per shift; CI, confidence interval; exp, expected; F, ftest; f/u, follow-up; I, Int, or Inter, intervention group; NR, not reported; NS, not significant, NSF, not smoke-free; obs, observed; pct pt, percentage point; resp, response; SF, smoke-free.

Footnotes:

<sup>a</sup>Measurements of cigarette consumption by smokers

<sup>b</sup>Measurements of smoking cessation attempts by smokers.

<sup>c</sup>Measurements of tobacco use prevalence in the study populations. <sup>d</sup>Measurements of smoking cessation.

# Appendix B-2 References

<sup>1.</sup> Biener L, Abrams DB, Follick MJ, Dean L. A comparative evaluation of a restrictive smoking policy in a general hospital. Am J Public Health 1989;79:192–5.
 <sup>2.</sup> Brigham J, Gross J, Stitzer ML, Felch LJ. Effects of a restricted work-site smoking policy on employees who smoke. Am J Public Health 1994;84:773–8.
 <sup>3.</sup> Etter J, Ronchi A, Perneger TV. Short-term impact of a university based smoke free campaign. J Epidemiol Community Health 1999;53:710–5.

Jeffery RW, Kelder SH, Forster JL, French SA, Lando HA, Baxter JE. Restrictive smoking policies in the workplace: effects on smoking prevalence and cigarette consumption. Prev Med 4. Gottlieb NH, Eriksen MP, Lovato CY, Weinstein RP, Green LW. Impact of a restrictive work site smoking policy on smoking behavior, attitudes, and norms. J Occup Med 1990;32:16–23. 5. Jeffery RW, Kelder SH, Forster JL, French SA, Lando HA, Baxter JE. Restrictive smoking policies in the workplace: effects on smoking prevalence and cigarette consumption. Prev 1994:23:78-82.

 Longo DR, Brownson RC, Johnson JC, et al. Hospital smoking bans and employee smoking behavior: results of a national survey. JAMA 1996;275:1252–7.
 Mullooly JP, Schuman KL, Stevens VJ, Glasgow RE, Vogt TM. Smoking behavior and attitudes of employees of a large HMO before and after a work site ban on cigarette smoking. Public Health Rep 1990;105:623–8.

Patten CA, Gilpin E, Cavin SW, Pierce JP. Workplace smoking policy and changes in smoking behavior in California: a suggested association. Tob Control 1995;4:36-41. ю. б

Stave GM, Jackson GW. Effect of a total work-site smoking ban on employee smoking and attitudes. J Occup Med 1991;33:884–90.

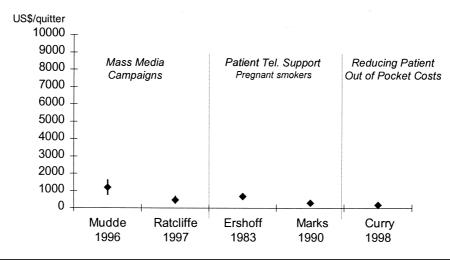


Figure C-1. Adjusted program cost per quitter of three interventions for tobacco use prevention, by author.

#### Interpreting the Economic Data

Choosing among community-based preventive interventions entails considering such factors as community needs and goals, effectiveness, cost-effectiveness, equity, feasibility, and other social concerns. However, cost-effectiveness is a useful tool for allocating resources among competing preventive services. Thus, bowing to budgetary constraints, selecting options that are more, rather than less, cost-effective could actually result in greater improvements in health.

In general, the economic data reported in the *Community Guide* are most appropriate for comparing interventions aimed at achieving the same goals, such as reducing tobacco-related illnesses. For example, adjusted program costs per quitter (Figure C-1) are relatively close for the three interventions for which we have data and, although mass media campaigns are relatively more costly than reducing patient out-ofpockets costs, the difference is small.

Comparing the cost-effectiveness of interventions in the *Community Guide* to other preventive interventions requires caution because cost-utility analysis is limited in addressing the efficiency of the allocation of resources from a societal point of view. To paraphrase Gerard and Mooney,<sup>1</sup> if a health care decision maker wishes to take a societal view, then the opportunity cost associated with alternative preventive interventions can no longer be restricted to quality-adjusted life years (QALYs), and the relevant form of analysis ceases to be cost-utility and becomes cost-benefit analysis. With that caveat in mind, three interventions for which we have data (Figure C-2)—tobacco use initiation mass media

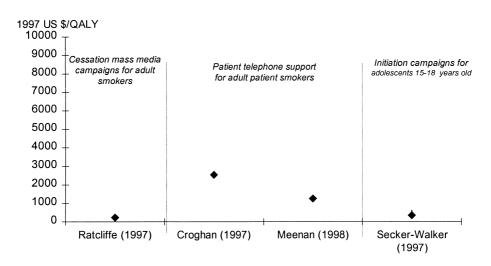


Figure C-2. Adjusted program costs per quality-adjusted life year (QALY) for tobacco use prevention interventions, by author.

campaigns, cessation mass media campaigns, and patient telephone support for adult smokers—were all in the lower end of the range of cost-saving-to-\$1,024,000/QALY reported for other preventive services.<sup>2</sup> However, the estimation of the ratios reported in the *Community Guide* did not include the offsetting costs (i.e., benefits) from averting disease caused by tobacco smoke. Had the estimation of the ratios included those benefits, and by using Oster's<sup>3</sup> range of cost of illness (updated to 1997 values, range from \$155,466 for a male smoker aged 35 to 39 who smoked more than two packs per day to \$2,652 for a female smoker aged 75 to 79 who smoked less than one pack per day), all three interventions would have been shown to be cost-saving.

There are also limitations to both the studies and our adjustment processes. Even generally similar interventions will vary in the exact activities that are included. For example, the two studies we included in our mass media review both had a mass media campaign, but only one had a nine-session group cessation program. Also, type of costs included varied by study, as do resource requirements for similar interventions in different contexts. Changes in the cost per outcome ratio can generally be predicted from changes in the type of costs included in the analysis or changes in the effectiveness of the intervention. The more complex or intensive an intervention, the larger the amount of resources used. The more comprehensive the list of resources, the higher the cost per outcome ratio. The higher the proportion of labor costs or the higher the level of skill of the personnel involved, the more costly the intervention. The more effective the intervention, the lower the cost per outcome achieved even if the program is more expensive. Furthermore, economic evidence was not available for all the interventions.

In spite of the difficulties presented by the limited number of studies, quality limitations, and challenges of standardization, we believe this information will be useful to the *Community Guide* audience. As the availability and quality of economic data improve, economic information will be increasingly useful for decision making under budgetary constraints.

#### References

- Gerard K, Mooney G. QALY league tables: handle with care. Health Econ 1993;2:59–64.
- Stone PW, Teutsch SM, Chapman RH, Bell C, Goldie SJ, Neumann PJ. Cost–utility analyses of clinical preventive services: published ratios, 1976– 1997. Am J Prev Med 2000;19:15–23.
- Oster G, Huse DM, Delea TE, Colditz GA. Cost-effectiveness of nicotine gum as an adjunct to physician's advice against cigarette smoking. JAMA 1986; 256:1315–8.

Reprinted by permission of Elsevier Science from: Reviews of Evidence Regarding Interventions to Reduce Tobacco Use and Exposure to Environmental Tobacco Smoke. David P. Hopkins, MD, MPH, Peter A. Briss, MD, Connie J, Ricard, MPH, et al., American Journal of Preventive Medicine, Vol 20 No 2S, pp 16-66, Copyright 2001 by American Journal of Preventive Medicine.